

BOT FOR WILDLIFE PROTECTION

Vancha Ankitha Reddy, Unna Jitendra, Kon Reddy Kishan Kumar Reddy, Dosapati Jaya Manikanta Rohit, Dr. S. Jafar Ali Ibrahim*

Department of IoT, School of Computer Science and Engineering, Vellore Institute of Technology, Vellore – 632014, Tamil Nadu, India

ABSTRACT:

A robot is a device that can conduct human-like functions. It is the most sophisticated branch in electromechanics, and engineers have made incredible strides in the past 10 years. We still have a lot of work to do in the field. In the project, we will build a little robot that will be a BOT for animal conservation that will demonstrate how technology development may benefit wildlife. Practicing conservation also lowers the likelihood of accidents. To Protect wildlife by continuously monitoring the activities of endangered animals and keeping an eye on endangered plants. To control the ultrasonic sensor's directions, we must utilize an Arduino Uno and program it. This robot will use an ultrasonic sensor to detect people or obstructions, and it will choose to adjust its course appropriately.

KEYWORD:

Bot car, Wearable Bot, Internet of Everywhere, Environmental Bot, Industrial IoT, Obstacle Climbing Robot.

1. INTRODUCTION

Day by day, with increasing rapid advancement in the Internet of Thing technology, people have used a variety of sensors and sophisticated strategies to detect accidents, but the majority of them are hard to travel and require substantial training. We are here to present our proposed research to lessen the number of accidents caused by people's negligence. In our proposed core research, we built a bot that will detect accidents in the forest while animals cross the roads or climb vehicles. This wearable bot has been developed with recent Internet of Everywhere technology incorporated with Artificial Intelligence methods. It consists of a batteryoperated motor and static parts like an Arduino and an ultrasonic sensor.

We coded with Arduino IDE software and sent the code through a wired medium to the Arduino Uno. We use that code to detect any barriers or people in front of the robot and link the ultrasonic sensor to the Arduino. It perceives, and it automatically alters its route. Many individuals who do not know how to drive a car safely can benefit from our effort, and it will assist in the decrease of accidents caused by them.

2. MOTIVATION

The world's ecology is extremely important to wildlife because it keeps natural processes stable and in balance. Wildlife conservation is to protect the habitats of various plants and animal species and prevent these species from going endangered or extinct which would affect the balance of the ecosystem. Wildlife conservation aims to protect these animals and teach humans about coexisting effectively with other species. Hence, we thought why not use the growing technology considered a bane to wildlife is changed boon to wildlife. To Protect wildlife by continuously monitoring the activities of endangered animals and keeping an eye on endangered plants. We can save animals with this proposed research outcome.

We avoided the collision by using an ultrasonic sensor, which is safe for all living things. This concept can be used to prevent unauthorized hunting and poaching of wildlife. Using the bot's sensors, we can stop forest fires before they start. Other sensors can be used to find smoke. It can gauge the purity of both water and air. It can move about from various locations, which makes it incredibly helpful. It is identical to an automobile.

3. SUPPORT SYSTEM

The gadget has a large detection area, and the support system aids in precisely and effectively identifying barriers surrounding it. It is composed of a variety of components that come together to form a whole.

- 1. Arduino UNO
- 2. Ultrasonic Sensor(HC-SR04)
- 3. Battery
- 4. Switches
- 5. Hot Glue
- 6. Motor drives
- 7. Wheels
- 8. Male female wires
- 9. Plastic board

Arduino Uno:

The Arduino is a computer program that combines hardware and software to build electrical projects. Microcontrollers like the Arduino include extra functionality like GPIO pins and a USB port.



Fig-1:Arduino Uno

Ultrasonic sensor(HC-SR04)

transistor receiver, a transceiver, and a transmitter make up the ultrasonic sensor. The transceiver, which is typically the receiving item, does both the transistor and receiver jobs. The transistor changes electrical signals into soundwaves, the receiver transforms soundwaves from the obstacle into electrical signals. It uses the sound waves produced to help measure the distance to an obstruction.



Fig-2: Ultrasonic sensor(HC-SR04)

Battery:

Whenever a battery is supplying electricity, the two terminals are known as the cathode and the negative end as the anode. The positive terminal will receive electrons from the negative terminal through an outside electric circuit.

By converting high-energy chemicals into smaller consumers and giving the free-energy difference as electrical energy to the external circuit, a redox process occurs when a battery is coupled to an external electric load. Previously, a device comprised of numerous cells was referred to as a "battery," but today, the term is used to describe devices that are composed of just one cell.



Motor drives:

The device that contains the motor and rotates it is referred to as the drive, electric drive, or motor drive. The terms AC controls, electrical machines, motor drives, oscillator circuit drives, amplifiers, and bidirectional converter are all used to refer to drive systems.



Fig-4:Motor drives

Switches:

These switches are used to link the battery and wheels, supplying power from the battery to the wheels to power the robot.



Fig-5: Switches

3.1SOFTWARE:

Tinker cad:

Free online 3D modeling software called Tinker Cad is well-known for being straightforward and user-friendly. It operates in a web browser. It became accessible in 2011 and has since grown to be a well-liked platform for modeling.

Arduino IDE software:

Arduino UNO is one of the greatest programming software for all of the above-mentioned operations that complete the total project. The Arduino software is written in the C++ programming language, with some extra unique functions and methods added. Writing code and uploading it on the board are prerequisites for building any project. All Arduino boards may be used with the open-sourced and free Arduino Software (IDE), which makes writing and uploading code simple.

Fig-3: Battery

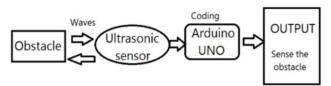


Fig-6: Arduino IDE software logo

4. SYSTEM ARCHITECTURE:

The Arduino UNO is prepared to establish a connection with the ultrasonic sensor. The input signal from the ultrasonic sensor is sent to the Arduino, which has the necessary coding input to conduct the desired or necessary activities. The output from Arduino is captured and the ultrasonic sensors change their direction from the obstacle. The main part is to construct a bot, connect these system-required tools, and give input through Arduino ide software to program the code in Arduino We can simulate the output using Tinker cad, and using the Online tool, we can display our simulation work.

This gadget has an ultrasonic sensor, which detects obstructions, people, or wild animals, and dynamically calculates direction away from the impediment. It generates a vibration, alters its course to avoid obstruction, and also helps novice learners avoid mishaps.





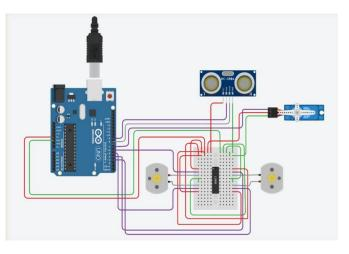


Fig-8:system architecture

5. EXPERIMENTAL RESULTS:

Due to a mismatch between the mathematical model and the testing vehicle, when there was no model, it was

© 2023, IRJET | Impact Factor value: 8.226

necessary to manually adjust the controller parameters that the GA generated to reduce the action just on the accelerator. With positive outcomes, many tracking experiments were conducted. The distance between cars is determined by ultrasonic technology when turbulence is high-resolution detection issues and false echoes.

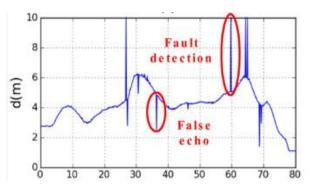


Fig-9:graph shows the distance between two cars.

Following starting from leisure at a range of roughly 3 m, the car speeds while both depart to remainder at a range of slightly and over 1 m.

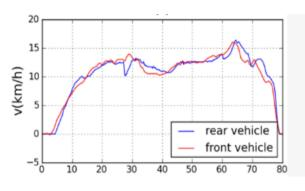


Fig:10:graph shows cars' speed vs time.

The control determines the results indicate to be the relative velocity from a sequence of range measurements.

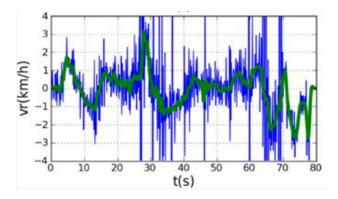


Fig-11: graph shows velocity vs time.

The control signal and matching filtered signal that, depending on its value, controls the brake or throttle

when it is negative. The throttle is first opened by the controller at 5%, which is insufficient to start the movement. The car is kept at rest by the final 10% of the braking action.

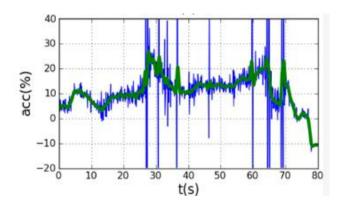


Fig-12:graph shows acceleration vs time.

6. RESULT AND DISCUSSION

Consequently, the project of the tour team fully explains the model and architecture of an Arduino-based robot used for wildlife conservation and accident avoidance. Future protection of our wildlife refuge, preservation of the forest, and animal preservation will all benefit greatly from this bot. Ultrasonic sensors are used to safeguard animals against mishaps.




Fig-13: Implementation

CONCLUSION:

As a result, the tour team's project completely explains the model and architecture of an Arduino-based robot used for wildlife protection and accident reduction. This bot is especially useful in the future to protect our wildlife sanctuary and to save the forest and animals. It can protect animals from accidents by using ultrasonic sensors.

Using the Arduino IDE programming environment, we write code that is sent to the Arduino Uno via cable. We use that code and connect the ultrasonic sensor to the Arduino to identify any obstacles or persons in front of the robot. We are not planning to just end it here. As of

now, it is just a sensor detection bot, we are trying to show live data and record data through the bot.

REFERENCES

[1] Observatories Nacional de Sagrada Vial. Anuario Estadístico de Accidents 2009; Dirección General de Tráfico, Ministerio del Interior: Madrid, Spain, 2008.

[2] Onieva, E.; Milanés, V.; González, C.; de Pedro, T.; Pérez, J.; Alonso, J. Throttle, and brake pedals automation for populated areas. Robotica 2010, 28, 509-516.

[3] Kinsler, L.E.; Frey, A.R.; Coppens A.B.; Sanders, J.V. Fundamentals of Acoustics, 4th ed.; Wiley: New York, NY, USA, 2000.

[4] Alonso, L. Contributions al estudio de system as ultrasonics y su applications a la secured active en vehículos intelligentsia. Ph.D. Thesis, University of Cantabria, Cantabria, Spain, 2009.

[5] Alonso, L.; Pérez-Oria, J.M.; Fernández, M.; Rodríguez, C.; Arce, J.; Ibarra, M.; Ordoñez, V. Genetically tuned controller of adaptive cruise control for urban traffic based on ultrasounds. In Artificial Neural Networks— ICANN 2010; Lecture Notes on Computer Science; Springer: Berlin/Heidelberg, Germany, 2010; Volume 6353/2010, pp. 479-485.

[6] Short, M.; Pont, M.J.; Huang, Q. Simulation of Vehicle Longitudinal Dynamics; Embedded Systems Laboratory, University of Leicester: Leicester, UK, 2004.

[7] Holland, J.H. Adaptation in Natural and Artificial Systems; MIT Press: Cambridge, MA, USA, 1992.

[8] Hari Chandan T., Shamanth Nagaraju, Bharath Nandan Varma, Kiran Kumar M., Manasa S., Mukund K. V., "IoT based Vehicle Over-Speed Detection and Accident-Avoidance System", 2021 International Conference on Disruptive Technologies for Multi-Disciplinary Research and Applications (CENTCOM), vol.1, pp.112-117, 2021.

[9] Manish Kumar, Akshat Kant, Punit Kaktan, Ramesh Bishnoi, Kapil Upadhyay, "Arduino Based System to Prevent Vehicle Accidents", 2021 International Conference on Design Innovations for 3Cs Compute Communicate Control (ICDI3C), pp.140-144, 2021.

[10] R. Bharathi, Sunanda Dixit, R. Bhagya, "Modern Automobile Adaptive Cruise Control", *International Conference on Innovative Computing and Communications*, vol.1165, pp.1109, 2021.



BIOGRAPHIES



Ankitha Reddy is a motivated student who is pursuing a Bachelor of Technology (B. Tech) in Computer Science and Engineering (CSE) at the Vellore Institute of Technology (VIT). She has chosen to specialize in the Internet of Things (IoT). Ankitha is particularly interested in investigating the possibilities of IoT applications and their effects in numerous areas.

Technology, Jitendra Unna is a determined computer science student. He has concentrated his academic work on the Internet of Things (IoT), a rapidly developing area of technology, because of his intense interest in it. Along with his academic endeavors, he also published a research article in the area to demonstrate his subject

Institute

of



At

Vellore

matter knowledge.

At the Vellore Institute of Technology (VIT), Kishan Kumar Reddy is an enthusiastic student working on her Bachelor of Technology (B. Tech) in Computer Science and Engineering (CSE) with a focus on the Internet of Things. He utilizes his solid programming, data analytics, and networking background in his IoT projects and studies



Rohit is an ambitious and motivated student pursuing his bachelor's degree in computer science engineering at Vellore Institute of Technology (VIT) specializing in the Internet of Things (IoT). He has been an active member of the IEEE CAS at VIT, where he engages in discussions on the latest trends and research in the field.