CONTENT BASED IMAGE RETRIEVAL (CBIR) USING ADAPTIVE GROUND TRUTH COMPOSITION

Smt. M.Venkata Ramana¹, S.AnuRadha², E.Sreenivasa Reddy³, Ch.SatyaNarayana⁴
¹Assistant Professor, Department of CSE, GITAM UNIVERSITY, Visakhapatnam, A.P, India
²Assistant Professor, Department of CSE, GITAM UNIVERSITY, Visakhapatnam A.P, India
³Professor, Department of CSE , NAGARJUNA UNIVERSITY. GUNTUR A.P, India
⁴ Professor, Department of CSE, JNTU, Kakinada A.P, India

Abstract - In recent years, with the development of digital image techniques and digital albums in the Internet, the use of digital image retrieval process has increased dramatically. An image retrieval system is a computer system for browsing, searching and retrieving images from large databases of digital images. In order to increase the accuracy of image retrieval, a content-based image retrieval system (CBIR) based on adaptive ground truth is proposed. Color, texture and edge have been the primitive low level image descriptors in content based image retrieval systems. In this paper we propose a system that splits the retrieval process into two stages: Query and Evolution stage. In the Query stage, the feature descriptors of a query image are extracted and then used to evaluate the similarity between the query image and those images in the database. In the Evolution stage, the most relevant images are retrieved by using the Ground truths. Experimental results demonstrate the feasibility of the proposed approach.

Key Words: CBIR,texture, wavelet, Interactive Ground Truths.

1. INTRODUCTION

This paper deals with Content Based Image Retrieval which uses the concept of ground truths in order to meet the user needs of similar images. Content-Based Image Retrieval (CBIR), also known as Query By Image Content (QBIC) and Content-Based Visual Information Retrieval (CBVIR) is the application of Computer Vision techniques to the image retrieval problem, that is,

the problem of searching for digital images in large databases. "Content-based" means that the search analyzes the contents of the image rather than the metadata such as keywords, tags, or descriptions associated with the image. The term "content" in this context might refer to colors, shapes, textures, or any other information that can be derived from the image itself. CBIR is desirable because searches that rely purely on metadata are dependent on annotation quality and completeness. Having humans manually annotate images by entering keywords or metadata in a large database can be time consuming and may not capture the keywords desired to describe the image. The term "Content-Based Image Retrieval" seems to have originated in 1992 when it was used by T. Kato to describe experiments into automatic retrieval of images from a database, based on the colors and shapes present. Since then, the term has been used to describe the process of retrieving desired images from a large collection, on the basis of syntactical image features. Image processing is any form of signal processing for which the input is an image, such as photographs or frames of video; the output of image processing can be either an image or a set of characteristics or parameters related to the image. Most image-processing techniques involve treating the image as a two-dimensional signal and applying standard signalprocessing techniques to it. In Text Based Image Retrieval (TBIR) method, two users want to retrieve the same image, but each of them do not submit the same key, which may be difficult by TBIR, to determine, resulting to provide inaccurate results of retrieval.

In addition, the database image preprocessing is complex problem, for which large amount of human

resources and time is needed, for classification and annotation of all the images in the database. Furthermore, different people's subjective awareness annotation will affect the overall retrieval results. For the above problems, Content Based Image Retrieval (CBIR) suits to be the best Image Retrieval System of main stream technologies.

1. Human Oriented IGA [1] provides more effective management and retrieval of images than the keyword-based approach. This system extracts the feature from images by wavelet transform, and provides a user-friendly means to retrieve an image from a large database when the user cannot clearly define what the image must be.

2. Generic applied evolutionary hybrid technique [5], that combines the effectiveness of adaptive multimodal **partitioning filters and genetic algorithms' (GAs)** robustness has been designed, developed, and applied in real-world adaptive system modeling and information mining problems.

The method can be applied to linear and nonlinear r world data, is not restricted to the Gaussian case computationally efficient, and is applicable online/adaptive operation.

3.SIMPLIcity (semantics- matching for picture libraries) an image retrieval system, which uses seman classification methods, a wavelet-based approach feature extraction, and integrated region matching ba upon image segmentation. In other region based retric systems, an image is represented by a set of regio roughly corresponding to objects, which are characteri by color, texture, shape, and location. An adaptive gen algorithm (AGA) [2] for an active noise control (A system. The conventional ANC system often implements the filtered extended least mean square (FXLMS) algorithm to update the coefficients of the linear finiteimpulse response (FIR) and nonlinear volterra filters, owing to its simplicity.

4. Automatic target tracking in forward-looking infrared (FLIR) imagery is a challenging research area in computer vision as discussed in [7]. This task could be even more critical when real-time requirements have to be taken into account. In this context, techniques exploiting the target intensity profile generated by an intensity variation function (IVF) proved to be capable of providing significant results. In this paper, an alternative approach based on genetic algorithms (GAs) is proposed. In this paper, an optimized target search strategy relying on GAs and exploiting an evolutionary approach for the computation of the IVF is presented.

5 The existing methods [1, 4] of this kind prefer matching the given whole segmentation with ground truths for evaluation. However, the available human-labeled ground truths are only a small fraction of all the possible interpretations of an image. The available dataset of ground truths might not contain the desired ground truth which is suitable to match the input segmentation. Hence such kind of comparison often leads to a certain bias on the result or is far from the goal of objective evaluation.

6 Researchers have found that human visual system (HVS) is highly adapted to extract structural information from natural scenes [5]. As a consequence, a perceptually meaningful measure should be error-sensitive to the structures in the segmentations. It is also known that human observers may pay different attentions to different parts of the images [2].

2. SYSTEM ANALYSIS AND DESIGN

2.1 Content comparison using image distance measures

The most common method for comparing two images in content-based image retrieval (typically an example image and an image from the database) is using an image distance measure. An image distance measure compares the similarity of two images in various dimensions such as color, texture, shape, and others. For example a distance of 0 signifies an exact match with the query, with respect to the dimensions that were considered. As one may intuitively gather, a value greater than 0 indicates various degrees of similarities between the images. Search results then can be sorted based on their distance to the queried image. Many measures of image distance (Similarity Models) have been developed.

2.2 Color:

Computing distance measures based on color similarity is achieved by computing a color histogram for each image that identifies the proportion of pixels within an image holding specific values. Examining images based on the colors they contain is one of the most widely used techniques because it can be completed without regard to image size or orientation.^[3] However, research has also attempted to segment color proportion by region and by spatial relationship among several color regions.

2.3 Texture:

Texture measures look for visual patterns in images and how they are spatially defined. Textures are represented by taxes which are then placed into a number of sets, depending on how many textures are detected in the image. These sets not only define the texture, but also where in the image the texture is located. Texture is a difficult concept to represent. The identification of specific textures in an image is achieved primarily by modeling texture as a two-dimensional gray level variation. The relative brightness of pairs of pixels is computed such that degree of contrast, regularity, coarseness and directionality may be estimated. The problem is in identifying patterns of co-pixel variation and associating them with particular classes of textures such as silky, or rough. Other methods of classifying textures include:

- Co-occurrence matrix
- Laws texture energy
- Wavelet Transform

2.4 Shape:

Shape does not refer to the shape of an image but to the shape of a particular region that is being sought out. Shapes will often be determined first applying segmentation or edge detection to an image. Other methods use shape filters to identify given shapes of an image. Shape descriptors may also need to be invariant to translation, rotation, and scale. Some shape descriptors include:

- Fourier transform
- Moment Invariant

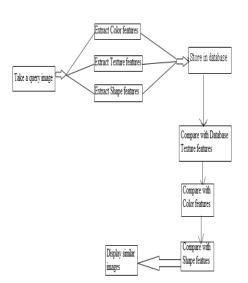


Fig 1: Flowchart of the proposed system

Module-1 (Constructing a Database): For each and every image we can extract texture, shape and color features of an image, perform clustering and store it in a database by using cell arrays. Module-2 (Compare image features and Display similar images): Take a input image ,extract the features ,compare the features with the stored features in a database and display the relevant images. Finally we calculate efficiency of the system using Precision and Recall.

Steps performed in Module-1 :

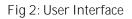
- Extracting Colour Features.
- Extracting Texture Features.
- Extracting Shape Features using Fourier Descriptors.
- Form a feature vector consisting of all features.

Steps performed in comparing and display images <u>are</u>:

- Take a query image from the user which is to be searched.
- Extract Color, Texture and Shape Features of an input image.
- Compare the extracting features with the features of all images that are stored in a database using some Distance measures.
- Display all images that are similar to the given input image.
- Calculate efficiency of the system by using Precision and Recall.

The search process is repeated until the user is satisfied with the result or results cannot be further improved. If user is not satisfied with the search image module result then user gives the judgment value to the system to find the similar image.

	and TheirA				
Image Pre-Processing Input method Select Input Image Upload		Re	trieve Output I	mage	
Image Path Distance Messurement					
Number of Image Returned	-				
Output Method Retrieve the Output Image Result					



p-ISSN: 2395-0072

The image after uploading the query image:

Image Feature Extraction Techniques and TheirApplications									
Image Pre-Processing input method Select Input Image Image Path Distance Descent Distance Descent Number of Image	Rétrieve Output Image								
Output Method Batiston the Output Image Result									

Fig 3: upload query image

Further, we can perform comparison and retrieval on the pre-processed image.

The image in Fig 2, when sent through the distance formulae, gives the following result.



Fig 4: Image after performing CBIR using relative deviation

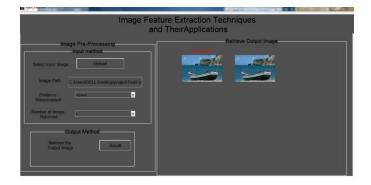


Fig 5: Image when there exists no similarity

Table- 1: Comparision table

Test	Total	No. of	Total no.	Recall	Prec
	no. of	relevant	of		ision
	relevant	images	retrieved		
	images	retrieved	images		
13	18	6	10	33.33	60
29	11	5	10	45	50
91	32	10	10	31.25	100
126	32	10	10	31.25	100
74	21	7	10	33.33	70
139	44	6	10	13.6	60
183	35	5	10	14.28	50
239	53	7	10	13.2	70
35	11	5	10	45.4	50
269	53	7	10	13.2	70

3. CONCLUSIONS AND FUTURE WORK

This paper presents a new approach called image retrieval System based on Interactive Genetic Algorithm (IGA). Content based image retrieval is a challenging method of capturing relevant images from a large storage space. Although this area has been explored for decades, no technique has achieved the accuracy of human visual perception in distinguishing images. Whatever, the size and content of the image database be, a human being can easily recognize images of same category. In this work, representing and retrieving the image properties of color, texture and edge are used using Interactive Ground Truths (IGT) for better approximation with user interaction. CBIR is still a developing science. As image compression, digital image processing, and image feature extraction techniques become more developed, CBIR maintains a steady pace of development in the research field. This work can be extended for considering more low-level images.

REFERENCES

- [1] Chih-Chin Lai, and Ying-Chuan Chen, "A User-Oriented Image Retrieval System Based on interactive Genetic Algorithm," *IEEETransactions on instrumentation and measurement*, vol. 60, no. 10,October 2011.
- [2] C.-Y. Chang and D.-**R. Chen, "Active noise cancellation** without secondary path identification by using an adaptive genetic algorithm," *IEEE Trans. Instrum. Meas.*, vol. 59, no. 9, pp. 2315–2327, Sep. 2010.
- [3] D. E. Goldberg, Genetic Algorithms in Search, Optimization, and Machine Learning. Reading, MA: Addison-Wesley, 1989.
- [4 Gonzalez R.C,Woods R.E:Digital Image Processing, Addison Wesley, 1992.
- [5] G. Beligiannis, L. Skarlas, and S. Likothanassis, "A generic applied Evolutionary hybrid technique for adaptive system modeling and Information mining," *IEEE Signal Process. Mag.*—Special Issue on "Signal Processing for Mining Information", vol. 21, no. 3, pp. 28–38,May 2004.
- [6] K. Deb, Multi-Objective Optimization Using Evolutionary Algorithms. Hoboken, NJ: Wiley, 2001.
- [7] G. Paravati, A. Sanna, B. Pralio, and F. Lamberti, "A genetic algorithm for target tracking in FLIR video sequences using intensity variation

BIOGRAPHIES



Smt. M.Venkata Ramana Specialization in Processing.

Image

Smt. S.Anuradha Specialization in Processing.

Image



Prof. E.Sreenivasa Reddy Specialization in Image Processing, Compiler Design



Prof. Ch. Satyanarayana

Specialization in Image Processing, Computer Vision and Graphics