NON LINEAR MODELING FOR PREDICTING SOAKED CBR OF SOIL

¹Priyank Patel, ² Dr Suneet Kaur

M. Tech. Student, Department of Civil Engineering, M.A.N.I.T Bhopal, (M.P) India. Associate Professor, Department of Civil Engineering, M.A.N.I.T Bhopal, (M.P) India.

Abstract: CBR value is a crucial parameter for the design of flexible pavements. In laboratory CBR test is performed in accordance with IS 2720 part 16 on soil samples acquired from site. .California Bearing Ratio (CBR) is an indicator of sub grade soil strength. In the design of flexible pavements soaked value of this parameter is often used; the evaluation of which through laboratory test is time consuming and laborious. Any delay in the construction leads to escalation of project cost. In any road project quality control is very important during and after construction to check the quality of the prepared sub grade. This can be done by comparing the in-situ value of CBR of constructed sub grade and design value of CBR. But practically it is impossible to put enormous time into this aspect ,hence from time and cost point of view it is very much essential to correlate CBR value of soils with its engineering parameters. Some correlations have been presented in this field in recent period but utility of these methods needs considerable verifications. In this research an attempt has been made to check the efficacy of the suggested correlations and develop a more generalized correlation for all types of soil.Many researcher in the past have developed several empirical relations and equations other such equations when used give large deviation in estimated and actual value of the CBR perhaps either such relations are developed using small data base or not

matching with the soils types and or test conditions. Hence in this research an attempt have been made to perform non linear multivariate regression analysis on the basis of which an empirical relationship have been developed to give better results. Hence it would be worthwhile if the soaked CBR can be determined indirectly from correlation with simple properties of soil like plasticity characteristics and compaction characteristics. Non linear regression analysis was performed on the large number of soil samples collected from different road projects of Madhya Pradesh (India). The basic soil properties, namely liquid limit, plastic limit, fine content, optimum moisture content and maximum dry density correlate with the soaked value of the CBR. The developed correlation equation is validated from a test data obtained by performing laboratory test in the geotechnical laboratory of MANIT Bhopal and is found reasonably accurate.

1. INTRODUCTION

India has large and broad transportation system. Road constructions are taking place over the length and breadth of India due to adoption of highly enhanced activities in road construction. Mostly flexible pavements are constructed all over the road networks. Thickness of the flexible pavement depends upon the load bearing capacity of soil. The load-bearing capacity of soil changes from time to time and vary from place to place within a given area. CBR value is a crucial parameter for the design of flexible pavements. In laboratory CBR test is performed in accordance with IS 2720 part 16 on soil samples acquired from site. . The conventional soaked CBR testing method is expensive and time consuming. This would result in the delay of the project since in most of the situations materials for earthwork construction come from variable sources. Any delay in the construction leads to escalation of project cost. In any road project quality control is very important during and after construction to check the quality of the prepared sub grade. This can be done by comparing the in-situ value of CBR of constructed sub grade and design value of CBR. But practically it is impossible to put enormous time into this aspect ,hence from time and cost point of view it is very much essential to correlate CBR value of soils with its engineering parameters. Some correlations have been presented in this field in recent period but utility of these methods needs considerable verifications. In this research an attempt has been made to check the efficacy of the suggested correlations and develop a more generalized correlation for all types of soil. Many researcher in the past have developed several empirical relations and equations other such equations when used give large deviation in estimated and actual value of the CBR perhaps either such relations are developed using small data base or not matching with the soils types and or test conditions. Hence in this research an attempt have been made to perform non linear multivariate regression analysis on the basis of which an empirical relationship have been developed to give better results. In the present study the soaked CBR is correlated with simple properties of fine grained soil like liquid limit, plastic limit, optimum moisture content, maximum dry density (by modified Proctor test) and %

fine content in the soil (i.e. passing 75 micron sieve size particles) by non linear regression analysis. In order to develop the correlation, the test data is collected from various government department of Madhya Pradesh. The sample covers silts and clays of all types, i.e. low, medium and high compressible soils.

2. NON LINEAR REGRESSION ANALYSIS

Regression analysis is a statistical technique that is very useful for developing relationships between two or more variables. This method uses the line or curve which provides the best fit through a set of data points. This basic approach is applicable in situations ranging from single linear regression to more complex nonlinear multiple regressions. It is not always possible to get a linear relationship between dependent and the independent variables therefore in linear analysis first step to be followed is to plot a graph between these variable . Based on the data collected from the various department ,model have been developed by resorting to non linear analysis . In this study overall ninety sample data were used for developing the model The final expression after performing regression analysis is as follows:

Y=2572.64*X1^{-0.3892} *X2^{-0.9949} *X3^{-0.3932} *X4^{-0.7426} *X5^{-1.1094}

X1=Fines(%) X2=Liquid Limit(%) X3= Plastic Limit (%) X4=Optimum moisture content(%) X5=Maximum Dry Density(gm/cc) The statistical performance indicators namely regression coefficient R^2 and standard error Se, for above equation is found to be 0.94 and 0.038.Hence, the developed correlation can be regarded as fairly good for the prediction of soaked CBR of fine grained soils .

3. VALIDITY OF THE EQUATION DEVELOPED

The validation of the developed equation has been done from the data obtained by performing laboratory test in the geotechnical laboratory of MANIT Bhopal.The test obtained value of CBR (CBRs report) is compared with the predicted value (CBRs predicted) using developed equation in the present work .

4. RESULT AND ANALYSIS

In the present investigation a non linear multivariate model have been developed from the database collected. Developed model is validated by 18 test sample .The database for validation is obtained from tests performed in the geotechnical laboratory of MANIT Bhopal. Model is developed by analysis of data obtained using multivariate non linear regression analysis technique.The comparison is done by plotting the graph between the actual CBR and the predicted CBR .

4.2 MODEL VALIDATION DATA SET

The model is validated using the database obtained by conducting test in the geotechnical laboratory MANIT; BHOPAL .The R² Value of the validated data set is 0.944.This R² value shows that it is a good fit model. Fig 4.9 shows the absolute percentage error between Actual CBR and predicted CBR .It varied from 1 %to 28 %.

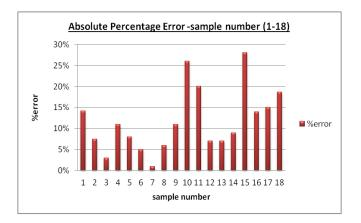
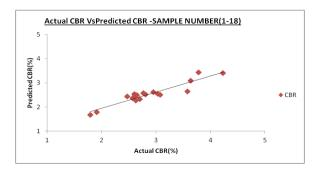


Chart 1. Absolute Percentage Error-sample

(1-18)-Validation Data Set

Chart 1 shows the graph between CBR observed and CBR predicted for model validation data base.



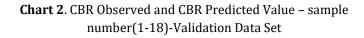


Chart 2. shows the graph between CBR observed and CBR predicted for model validation data base.

Volume: 02 Issue: 08 | Nov-2015

e-ISSN: 2395-0056 p-ISSN: 2395-0072

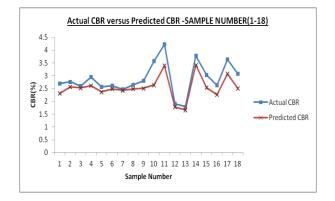


Chart 3. CBR Observed and CBR Predicted Value – sample number(1-18)-Validation Data Set

5.0 CONCLUSIONS

The research was conducted to find a correlation between CBR value and soil index properties within the scope of the study. Accordingly, the required data base were obtained from different government department of Madhya Pradesh. Using the obtained ninety test results a multivariate non linear regressions model was developed and a relationship was established that predicted CBR value in terms of % fines, LL, PL, MDD and OMC.

The suitability of the developed correlation is evaluated by performing validation of the developed model. The results are summarized in Table 5.1.

REFERENCES

 Agarwal, K.B. and Ghanekar, K.D. (1970).
 "Prediction of CBR from Plasticity Characteristics of Soil". Proceeding of 2nd South-east Asian Conference on Soil.

Statistical Parameter	Model	Validation
R ²	0.946	0.944
Adjusted R Square	0.943	0.921
Standard Error	0.038	0.173

Table 5.1 Statistical Parameter Comparison

The result indicates that there is a good correlation between the observed soaked CBR value and predicted soaked CBR value. Hence for preliminary design purpose the developed correlation can be used to predict CBR value with good accuracy

- AASHTO T180 -10 "Moisture-Density Relations of Soils Using a 4.54 kg Rammer and a 457 mm Drop".
- AASHTO T 99-10 "The Moisture-Density Relations of Soils Using a 2.5 kg Rammer and a 305 mm Drop".

- Black, W.P.M. (1962). "A Method of Estimating the CBR of Cohesive Soils from Plasticity Data". Geotechnique Vol.12, 271 -272.
- Carter, M. and Bentley, S. P. (1991).
 "Correlations of Soil Properties." Pentech Press, London.
- Danistan, J. and Vipulanandan, C. (2009). "Relationship between CBR values (unsoaked) and undrained shear strength of artificial CH soils".
- De Graft Johnson, J.W.S. and Bhatia, H.S. (1969). "The Engineering Characteristics of the Lateritic Gravels of Ghana". Proceedings of 7th International Conference on Soil Mechanics and Foundation Engineering, Mexico. August 28-29. Bangkok: Asian Institute of Technology. Vol.2, 13 – 43
- Farrshad, A. (2003). "Potential Applications of dynamic and Static Cone Penetrometer in MDOT Pavement Design and application". Final Report, Department of Civil Engineering Jackson State University, Corporate Department of Transportation and US Department of Transportation Federal Highway Administration, Mississippi
- Gregory, G.H. and Cross, S.A. (2007).
 "Correlation of CBR with Shear Strength Parameters". Proceedings of 9th

International Conference on Low Volume Roads, Austin, Texas, June 24-27, 1-14.

- 10. Highway Agency (1994). "Design Manual for Roads and Bridges". In: Volume 7: Section 2 Part 2 HD 25/94. London: Stationery Ltd.
- 11. IS : 2720 (Part VII-1980 Fifth Reprint AUGUST 1997 (Reaffirmed 2011)) "Determination of Water Content-Dry Density Relation Using Light Compaction". BIS New Delhi.
- 12. IS: 2720 (Part-IV)-1985. "Indian Standard for Grain Size Analysis". BIS New Delhi.
- IS: 2720 (Part-V)-1987. "Indian Standard for Determination of Liquid Limit and Plastic Limit". BIS New Delhi.
- 14. IS: 2720 (Part-VIII)-1983. "Indian Standard for Determination of Water Content-dry density relation using heavy Compaction". BIS New Delhi.
- 15. IS: 2720 (Part-XVI)-1974:"Indian Standard for Laboratory Determination of CBR". BIS New Delhi.
- Kin, M.W. (2006). "California Bearing Ratio Correlation with Soil Index Properties". Master of Engineering Thesis, University of Technology, Malaysia.
- 17. Huang, W.L., Longo, J.M. and Pevear, D.R. (1993). "An Experimentally Derived Kinetic Model for Smectite-To-Illite Conversion and

its use as a Geothermometer". Clays & Clay Miner 41, 162-177.

- 18. MORTH, Section 300, Table 300-2."Compaction Requirements for Embankment and Subgrade".
- 19. National Cooperative Highway Research Program (2001). Appendix CC-1.
 "Correlation of CBR Values with Soil Index Guide for Mechanistic and Empirical Design for New and Rehabilitated Pavement Structures". Final Document. In: Properties. West University Avenue Champaign, Illinois: Ara, In.
- 20. Patel, S.R. and Desai, M.D. (2010). "CBR Predicted by Index Properties for Alluvial Soils of South Gujarat", Dec. 16-18, 79-82, Proceedings of Indian GeotechnicalConference–2010, India.
- Ramasubbarao, G.V.and Siva Shankar, G.
 (2013), Predicting Soaked CBR Value of

Fine Grained Soils Using Index and Compaction Characteristics.

- 22. Sathawara J. K. and Patel A.K. (2013) comparison between soaked and unsoaked CBR.
- 23. Singh D.et.al.(2011), "Moisture and Compaction Based Statistical Model for Estimating CBR of Fine Grained Sub grade Soils ISSN 0974-5904, Volume 04, No 06 SPL, October 2011, pp 100-103
- 24. Vinod, P. and Reena, C. (2008). "Prediction of CBR Value of Lateritic Soils Using Liquid Limit and Gradation Characteristics Data, Highway Research Journal", IRC1 (1): 89-98.