IRJET

USE OF POND ASH (WASTE) AS PARTIAL REPLACEMENT TO FINE

AGGREGATE IN SELF COMPACTING CONCRETE

Shivakumar P. A.¹, Maneeth P. D.², Dr.ShreenivasReddy Shahapur³, Ravikumar H.⁴

¹M.tech student of VTU,RC, P.G. Studies Kalaburagi, Karnataka, INDIA. ²Assistant Professor, Dept. of Construction Technology, VTU,RC, P.G. Studies, Kalaburagi, Karnataka, INDIA. ³Professor, Dept. of Construction Technology, VTU,RC, P.G. Studies, Kalaburagi, Karnataka, INDIA. ⁴Assistant Engineering, R&D Department, CASHUTEC Nirmiti Kendra, Raichur, Karnataka, INDIA.

Abstract - SCC gained wide demand in the construction industries. For the self compacting concrete fresh properties must possess high fluidity, good cohesiveness and better performance. Specially formulated superplasticizer is used to allow the design of concrete for its free flowing characteristics. In this paper I study the use of a mineral admixture such as Fly ash and Pond ash is used to ensure the required concrete properties. Taken a constant of 30% Fly ash in the mix and Six SCC mixes were prepared by partial substitution of Pond ash to a fine aggregate. Fresh properties & hardened properties of these concrete mixes were determined. The mix design is done at replacement levels of fine aggregate 0 to 100% (at an interval of 20%).

The fresh properties tests are conducted are T-Slump, T_{500mm}-slump, L-Box, U-Box, V-funnel & V_{5min}-Funnel Test. Up to a 60% replacement all the values are within the limits as per EFNARC guidelines after 60% bleeding and segregation starts. For the Hardened properties, the cubical specimens are casted for compressive strength testing is of size150x150x150 mm and cylindrical specimen for split tensile strength is of size 150x300mm were prepared & cured and their compressive strength at 7, 14 & 28 days and split tensile strength was evaluated at 28 days. The strength values are increased up 40% as increase in PA content after the 40% values decreased.

Key Words: SCC (self compacting concrete), FA (fly ash), PA (pond ash), NS (Natural river sand), CA (coarse aggregate), OPC (Ordinary Portland cement), VMA (viscosity modifying agent) & EFNARC (European Federation of National Associations Representing Producers & Application of Specialist Building Products for Concrete).

INTRODUCTION

1.1 General:

The fast growing country like India electricity requirement is more and increasing day by day, to fulfill the need electricity generated by using both renewable and non renewable sources that's are solar energy, wind mills, hydro electric power stations, coal fired power stations etc, as of

now power generation from renewable sources like wind mills, solar energy and hydro electric power is less as compared to non renewable sources, that's are thermal power plants and nuclear power plant, but generation of power at short time is possible easily by non renewable sources but power generation by nuclear power plant is not a safe as compared to thermal power plants. From the thermal power plants waste or end product (Coal combustion products) that contains fly ash, PA or bottom ash, cenospheres, conditioned ash & flue gas desulfurisation. But a mainly 90% of Coal combustion products contains a FA and PA other products are in small quantity.

1.2 Fly ash and pond ash:

FA and PA is an end product (waste) of thermal power plants, FA is a very finer as compared to PA, FA is classified as two categories i.e. class C & class F based on chemical properties. Coarser and porous material which falls to bottom of furnace is called as bottom or PA then it is transported to ash pond by mix with water, for an easy flow and it will not fly, so it is also known as wet bottom ash. A pond as is crystalline in nature. The FA and PA has pozzolanic properties that's why this type of FA and PA has led to a greater research in utilization in replacement to a cement and fine aggregate by FA and PA.

1.3 Self compacting concrete (SCC):

SCC is a special type of concrete that flows on its own weight and fills the form work without any vibrations; this type of concrete mainly used where form work is congested or construction area is congested and availability of skilled labors is less, mainly the fresh properties of SCC are filling ability, passing ability & segregation resistance. In SCC powder content is high and fine aggregate volume is greater than coarse aggregate volume, usually the fine aggregate volume to a coarse aggregate volume ratio is taken as 60:40, this is because of finer particles should increases the flow property of concrete, if coarser particles increased it blocks the flow of concrete. Addition of super plasticizers is necessary for this type of concrete to increase a flow of concrete and for some cases VMA may be used in concrete to maintain the homogeneity of concrete mix. SCC is acts as environment friendly concrete by reducing the noise pollution and safety of labors is high at site.



2. MATERIALS USED

2.1 CEMENT:

JK cement OPC 43 grade is used. It confirming to IS 12269:1987. Characteristics of cement are tested in the lab are given in below table.

Sl No	Test Conducted	Result	Limits IS:12269-1987
1.	Cement Brand	JK	-
2.	Cement Grade	43, OPC	-
3.	Cement Consistency	32%	Up to 30%
4.	Initial setting time	46 Min	> 30 Min
5.	Final setting time	400 Min	< 600 Min
6.	Comp strength 7 days	27.4 MPa	> 22.40 MPa
7.	Fineness	8.5%	> 10%

Table Number - 01: Characteristics of Cement

2.2 FLY ASH:

The FA used is class-F, Procured from RTPS Shakti Nagar, confirming to specification IS 3812 Part 1 & 2-2003. The properties are tested confirming to IS 1727-1967. It is used as fines (replacement to cement) in SCC which contributes powder content in SCC.

Table Number - 02: Characteristics of Fly Ash

Serial No.	Characteristics	Results
1	Colour	Whitish grey
2	Form	Powder
3	Specific gravity	2.28
4	Moisture	<0.3%
5	Residue on 45 µ sieve (%)	15.6%

2.3 POND ASH:

PA is collected from RTPS Raichur. The properties of which various tests are done confirming to IS 1727-1967. It is used as fines aggregate in replacement with natural river sand in SCC which contributes to powder content in SCC. Table Number - 03: Characteristics of Fond Ash

Tuble Number 051 characteristics of Fond Ash		
Sl No.	Properties	Results
1.	Colour	Grey
2.	Form	Crystalline
3.	Specific gravity	1.99
4.	Water absorption	21%
5.	Residue on 45 µ sieve (%)	78%
	Sl No. 1. 2. 3.	Sl No.Properties1.Colour2.Form3.Specific gravity4.Water absorption

2.4 NATURAL RIVERS SAND:

Natural river sand used in our project satisfied to specifications IS: 383-1970 (zone II). Natural river sand is collected from Krishna river bed near to Kadlur, Raichur. The properties of which were tested in CASHUTEC laboratory and are listed in below table.

Sl No.	Properties Results		
1	Specific gravity	2.61	
2	Water absorption	5%	
3	Shape of fine aggregate	Circular & angular	
4	Sieve analysis test	Grading Zone II	

2.5 COARSE AGGREGATES:

Coarse aggregate size mainly influences the fresh characteristics of SCC. As maximum size aggregates used in SCC are increased the flow ability& passing ability of concrete decreases and segregation increases, so to achieve good flow ability and passing ability maximum size of coarse aggregates are taken as 10mm. Coarse aggregates used are taken from Guddeballur quarry. The tests are conducted in CASHUTEC laboratory, which is listed in below table.

Table Nur	nber – 05: Characteristics	s of Coarse Aggregate

Sl No.	Characteristics	Results	
1.	Shape	Shape Angular	
2.	Specific gravity	2.78	
3.	Water absorption	0.9%	
4.	Sieve Analysis Test	Analysis Test Graded	

2.6 SUPER PLASTICIZER:

Super plasticizer is used to reduce the water to powder ratio & increase the workability of the concrete. Poly carboxylic based super plasticizer Master Glenium of BASF chemicals is used. Dosage is fixed as per the guidelines & requirements.

2.7 WATER:

Clean and portable water satisfying to IS 456:2000 is used.

3. METHODOLOGY

The mix proportions of materials were calculated as per EFNARC guidelines. To study the fresh and strength parameters of SCC it is very much important to conduct a certain tests on SCC. SCC can be tested in fresh state as well as in hardened state with different mix proportion of pond ash. The specimens of cubes and cylinders are casted using different percentage of pond ash for different volume fractions. They are cured normally up to 28days and then these specimens are tested.

Fallowing tests conducted with covering all the three criteria of fresh properties.

- T- Slump flow.
- ь T_{50mm} - Slump flow.
- b V - Funnel test.
- ۲ U - Box test.
- b L - Box test.
- Þ V_{5min} - funnel test.

Fallowing tests conducted with covering the criteria of hardened properties.

- Compressive strength test.
- Split tensile strength test.
- Water absorption test.



4. RESULTS

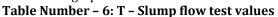
RESULTS ON FRESH PROPERTIES OF SCC

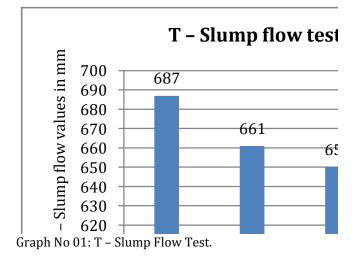
4.1 T - Slump flow test:

This test is used to know the workability criteria of SCC. The result of this test shows that the concrete is having good filling ability up to a 60% replacement after that segregation starts. The values go on decreasing with an increase in the PA content.

The values of T-slump test are shown in the below table with a graph.

Sl	Concrete	T – Slump	Limiting	g values
No	designation	flow value	Minimum	Maximum
1	SCC00	687 mm		
2	SCC20	661 mm		
3	SCC40	650 mm	650mm	800mm
4	SCC60	640 mm		
5	SCC80			
6	SCC100			



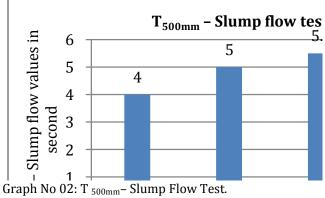


4.2 T_{500mm} - Slump flow test:

This test is conducted to know the workability criteria, one of that is filling ability of SCC. The results obtained are tabulated in below table.

The values of T_{500mm}-slump test are shown in below table with a graph.

Table Number – 7: T _{500mm} – Stump now test values			alues	
Sl	Concrete	T _{500mm} –	Limiting values	
No.	designation	Slump flow value (in sec)	Minimum	Maximum
1	SCC00	4		
2	SCC20	5		
3	SCC40	5.5		
4	SCC60	4	2 sec	5 sec
5	SCC80			
6	SCC100			



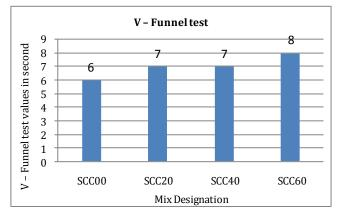
The results of this test show that, the concretes are having good filling ability; the values are goes on increasing up to SCC40 after that starts decreasing.

4.3 V - Funnel test.

This test is conducted on SCC to know the workability criteria. The test result is tabulated in below table.

Table Number - 8: V - Funnel test values

Table Number - 0. V - Fumer test values				
Sl	Concrete	V – Funnel	Limiting	g values
No	designation	(sec)	Minimum	Maximum
1	SCC00	6		
2	SCC20	7		
3	SCC40	7	6 sec 12 sec	12
4	SCC60	8		12 sec
5	SCC80			
6	SCC100			



Graph No 03: V - Funnel Test.

The results of this test show that, the concretes having good filling ability (EFNARC guidelines) up to a SCC60 replacement. After SCC60 the segregation and bleeding started.

4.4 L - Box test.

This test is used to know the workability criteria, in that passing ability. The obtained test results are tabulated in below table.

L

ISO 9001:2008 Certified Journal

Т

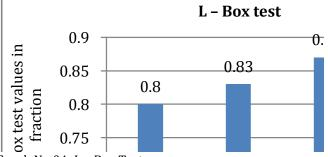


6

e-155N: 2395-0056
p-ISSN: 2395-0072

Table Number – 9: L – Box test values							
Serial	Concrete	L – Box	Limitin	Limiting values			
No.	designation	test	Minimum	Maximum			
		value					
1	SCC00	0.80					
2	SCC20	0.83					
3	SCC40	0.87	0.8	1.0			
4	SCC60	0.77					
5	SCC80						
6	SCC100						

Table Number - 9. L - Box test values



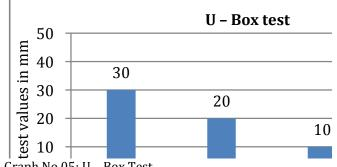
Graph No 04: L – Box Test.

The result of L-box test shows a SCC is having a good passing ability all the obtained values are within the limit up to SCC60 after SCC60 the bleeding and segregation starts.

4.5 U - Box test.

This test is used on SCC to know the workability criteria; one of them is passing ability. The test result obtained is tabulated in below table.

Sl	Concrete	U – Box	Limiting values		
No.	designation	test value	Minimum	Maximum	
1	SCC00	30 mm			
2	SCC20	20 mm		30 mm	
3	SCC40	10 mm	0 mm		
4	SCC60	40 mm			
5	SCC80				
6	SCC100				



Graph No 05: U - Box Test.

The result of U-box test shows a SCC is having a good passing ability; the results are decreasing up to the 40% replacement after that the result is increased and after 60 % replacement the concrete starts bleeding and segregation.

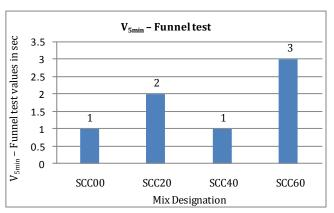
4.6 V_{5min} - Funnel test.

SCC100

 V_{5min} - Funnel test is conducted on concrete to know the workability criteria; one of them is segregation ability of SCC which is tested for experiment. The test results are tabulated in the below table.

V _{5min} – Funnel test							
Sl	Concrete	V _{5min} - Funnel test Limiting valu		g values			
No	designation	(sec)	Min	Max			
1	SCC00	(7-6) = 1					
2	SCC20	(9-7) = 2					
3	SCC40	(8-7) = 1	0 sec	+3 sec			
4	SCC60	(11-8) = 3					
5	SCC80						

Table Number - 11: V_{5min} - Funnel test values





The result of V_{5min} - Funnel test shows that a SCC is having good segregation resistance ability (as per EFNARC) up to the 60% replacement after that the concrete get starts bleeding and segregation.

4.7 Compressive Strength Test.

The Compressive strength Test results will be comparing with the controlled SCC (0% replacement), the values and graphs are shown below.

I avio	Table Number – 12: Compressive strength test						
Sl	Conc.	Comp strength test ultimate load(N)					
No	designati	Cub	Cub	Cub	Averag	Strengt	
	on	e 01	e 02	e 03	e of 3	h	
1	SCC00	820	818	815	817.6	36.34	
2	SCC20	581	588	590	586.3	26.05	
3	SCC40	620	618	609	615.6	27.36	
4	SCC60	480	492	496	489.3	21.75	
5	SCC80						
6	SCC100						

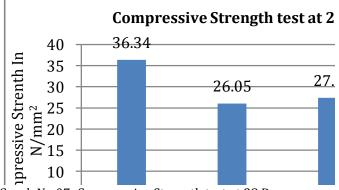
Table Number - 12. Compressive strength test

L

ISO 9001:2008 Certified Journal

Page 2200

Т



Graph No 07: Compressive Strength test at 28 Days.

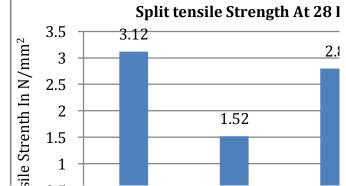
The compressive strengths of cubes specimens for SCC with 0% replacement is higher i.e. 36.34MPa, compared to PA replaced SCC in all the proportions. The strength values are increasing with increase in a volume of PA up to a 40% replacement i.e. 27.36MPa, and after that values get decreased at 28 days strength.

4.8 Split tensile strength test.

The obtained strength Test values will be comparing with a controlled SCC (of 0% replacement), the results & graphs are shown in below.

Table Number - 13: Split tensile strength test values

Sl	Concrete	Split tensile strength (Mpa) @ 28 days			@ 28 days
No	designat	Cube	Cube	Cube	Average
	ion	01	02	01	of 3
1	SCC00	3.11	3.15	3.08	3.12
2	SCC20	1.55	1.52	1.48	1.52
3	SCC40	2.84	2.78	2.77	2.80
4	SCC60	1.99	2.09	2.02	2.03
5	SCC80				
6	SCC100				



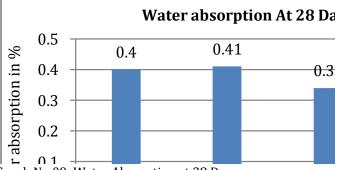
Graph No 08: Split Tensile Strength At 28 Days.

The split tensile strength of cylindrical specimen of an SCC00 is higher i.e. 3.12MPa compared to PA replaced SCCs. The split tensile strength values are increasing with an increment in volume of PA up to 40% (SCC40) replacement, the higher value is 2.80MPa at SCC40 after this, values are be decreasing.

4.9 Water absorption test.

This test is conducted to know the amount of water rise in the concrete through capillary pores, the obtained water absorption Test results will be showing below. The results & graphs are shown below.

Table Number - 14: Water absorption test values					
Sl	Concrete	Water absorbed (in %) at 28 days			
No	designation	Cube	Cube	Cube	Average of
		01	02	03	3
1	SCC00	0.30	0.52	0.39	0.40
2	SCC20	0.41	0.28	0.55	0.41
3	SCC40	0.29	0.29	0.43	0.34
4	SCC60	0.30	0.45	0.60	0.45
5	SCC80				
6	SCC100				



Graph No 09: Water Absorption at 28 Days. The water absorption of cube specimen SCC60 is higher compared to all other SCC. The lowest water absorption is SCC40. But all values of water absorption are not high.

5. CONCLUSIONS

- The fresh or workability properties of the replacements i.e. SCC00, SCC20, SCC40 & SCC60 are within the limiting values given in an EFNARC guidelines, after the SCC60 (i.e. SCC80 & SCC100) the concrete get starts bleeding and segregation that's why these two mixes are not considered for further experiments.
- Compressive strength of SCC20, SCC40 & SCC60 are 26.05MPa, 27.36MPa & 21.75MPa and Compressive strength of SCC0 is 36.34MPa, the compressive strength of without replacement is high, but in replaced SCC the values increasing up to SCC40 (i.e. 27.36MPa) after that values decreasing.
- Split tensile strength of SCC20, SCC40 & SCC60 are 1.52MPa, 2.80MPa & 2.03MPa and Split tensile strength of SCC0 is 3.12MPa, the strength value of without replacement is high, but in replacements the values increasing up to SCC40 (i.e. 2.80MPa) after that the values are decreasing.

- Water absorption of SCC20, SCC40 & SCC60 are 0.41%, 0.34% & 0.45% and water absorption of SCC0 is 0.4%, the water absorption of SCC40 replacement is low i.e. 0.34% as compared to all the SCC, but all the values are best as regards to water absorption.
- From all the results i.e. compressive strength is high at SCC40 (27.36Mpa), split tensile strength is high at SCC40 (2.80MPa) & Water absorption is low at SCC40 (0.34%). We can conclude that go for a 40% replacement of natural sand by PA.
- SCC40 satisfies all M20 grade concrete require value, this is best replacement of SCC as powder content 500kg/m³ and water content 200kg/m³.

ACKNOWLEDGEMENT

The research projects covered in this paper were funded by a CASHUTEC (centre for ash utilization techniques) Nirmiti Kendra Shakti nagar Raichur. I would like to thank Mr. Sharanabasappa Patted Executive Officer CASHUTEC, for their support for experimental work.

REFERENCES

- [1] Specification and Guidelines for "Self-Compacting Concrete", February 2002 EFNARC, website <u>www.efnarc.org</u> Association House, 99 West Street, Farnham, Surrey GU9 7EN, UK.
- [2] Aswathy P.U., Mathews M. Paul, "Behaviour of Self Compacting Concrete by Partial Replacement of Fine Aggregate with Coal Bottom Ash", International Journal of Innovative Research in Advanced Engineering (IJIRAE) ISSN: 2349-2163 Issue 10, Volume 2 (October 2015).
- [3] A.Tamilarasan1, Dr. S.Sankaran., "Experimental Investigation of Mechanical and Durability Properties of Self Compacting Concrete with FA and M Sand", National Conference on Research Advances in Communication, Computation, Electrical Science and Structures (NCRACCESS-2015).
- [4] Ahmad FarhanHamzah, MohdHaziman Wan Ibrahim, NorwatiJamaluddin, Ramadhansyah Putra Jaya, "Fresh Characteristic and Mechanical Compressive Strength Development of Self-Compacting Concrete Integrating Coal Bottom Ash as Partial Fine Aggregates Replacement", International Journal of Engineering & Technology IJET-IJENS Vol:15 No:04, 156804-7171-IJET-IJENS © August 2015 IJENS.
- [5] Dhiyaneshwaran, S., Ramanathan, P., Baskar, I. and Venkatasubramani, R., "Study on Durability Characteristics of Self-Compacting Concrete with Fly Ash", Jordan Journal of Civil Engineering, Volume 7, No. 3, 2013.
- [6] NorulErnidaZainalAbidin, MohdHaziman Wan Ibrahim, NorwatiJamaluddin, KartiniKamaruddin and Ahmad FarhanHamzah, "The Strength Behavior of Self-

Compacting Concrete incorporating Bottom Ash as Partial Replacement to Fine Aggregate" Fundamental Research Grant Scheme (No. Vot 1060) Ministry of Higher Education Malaysia-2014.

- [7] DeepaBalakrishnan S., Paulose K.C, "Workability and strength characteristics of self compacting concrete containing FA and dolomite powder", American Journal of Engineering Research (AJER) e-ISSN : 2320-0847 p-ISSN : 2320-0936 Volume-2 pp-43-47-2013.
- [8] SnehalAfiniwalA, Dr. Indrajit Patel, Nirav Patel, "Effect of High Volume Fly ash on Rheological Properties of Self Compacting Concrete", International Journal of Emerging Technology and Advanced Engineering (ISSN 2250-2459, ISO 9001:2008 Certified Journal, Volume 3, Issue 7, July 2013).
- [9] S. Mahesh (M.Tech), "Self Compacting Concrete and Its Properties", Int. Journal of Engineering Research and ApplicationsISSN: 2248-9622, Vol. 4, Issue 8(Version 7), August 2014, pp.72-80.

BIOGRAPHIES



Mr. Shivakumar P. A. was awarded his BE degree in Civil Engineering from PDA College of Engineering, Karnataka under VTU, Belagavi. Presently he is a final year student, pursuing his M.Tech degree in Construction Technology from VTU Post graduate Studies, Regional Office, Kalaburagi under VTU, Belagavi, Karnataka.



Mr. Maneeth P. D. received the B.E in civil engineering from Siddhartha Institute of Technology Tumkur and M.Tech Degree in Construction Technology and Management from NITK Surathkal, India. He is presently working as Assistant Professor in the Dept of Construction Technology at VTU,RC,PG Studies, Kalaburagi, Karnataka, India.



Dr. Shreenivas Reddy Shahapur received the B.E in civil engineering & M.Tech Degree in Structural Engineering. He is presently working as Professor & course Co-ordinator in the Dept of Construction Technology in VTURC for PG studies, Kalaburagi, Karnataka, India.



Mr. Ravikumar H. got the B.E Civil Degree & M.Tech Degree in Structural Engineering from UVC Bengaluru, Karnataka, India. He is presently working as Assistant Engineer in the R&D Department CASHUTEC, Nirmiti Kendra Raichur, Karnataka India.