

# Qualitative Investigation of Texture Images and its Characterization.

Patel Ruchita Kumari<sup>1</sup>, Mushkam Sirisha<sup>2</sup>

Patel Ruchita Kumari<sup>1</sup>, Dept. of EC Engineering, Mushkam Sirisha<sup>2</sup>, Dept. of EC Engineering, Sindhura College of Engineering and Technology, Telangana, India.

Abstract— A substitute approach to make textures is texture amalgamation. Visual reiteration can be maintained a strategic distance from as manufactured textures can be made of any size. Another image is developed from an underlying seed because of texture amalgamation, one pixel at once. Legitimately treatment of the limit conditions, tileable images can be created by texture combination. A MRF (Markov Random Field) model is expected and the contingent dissemination of a pixel with every one of its neighbors integrated is evaluated by questioning the *example image and discovering every comparable* neighborhood. Some Potential utilizations of texture union are image de- noising, pressure and impediment fill-in. The strategy delivers great results for an expansive scope of true and in addition manufactured images by protecting most *extreme nearby structure. We will probably build up another* texture combination calculation that is easy to understand, general, proficient and that calculation is able to give excellent textures in yield.

Key words: Texture Synthesis, GMM, NP Sampling

# **1. INTRODUCTION**

There is no immaculate meaning of the image texture, it can be characterized as it is a rich wellspring of visual data about the nature and is effectively seen by people. As a rule, textures are smidgen complex visual examples which are made out of sub-examples having qualities like incline, splendor, size, shading, and so forth.

A image is not just an irregular accumulation of pixels for people, it is a course of action of items and districts. Gestalt therapists contemplated human visual gathering in the mid twentieth century (Wertheimer, 1938). A few components which lead to human perceptual gathering like congruity, similitude, symmetry, closeness, conclusion and recognition have been distinguished by them. These variables are utilized as rules for a few gathering calculations in PC vision.

In writing a few procedures of image division exist (which incorporates watershed change, information grouping, chart cuts, edge based, mean movement and histogram thresholding). At the point when required distinctive method are converged for getting better results.

L

Watershed change and mean movement being unsupervised division technique creates expansive number of little districts and accordingly some locale blending calculation is connected to enthrall this impact. In information bunching the spatial structure and the edge data is not very much taken care of furthermore it is onesided towards ellipsoidal groups. In edge discovery based techniques it is a bit much that limits are shut and because of that outcomes may change where districts are intertwined. For monochrome images Histogram thresholding works adequately yet for shading images the circumstance is diverse where multi-thresholding gets to be trying for RGB histograms.

Texture blend issue can be figured as given beneath: lets characterize some visual example as texture on an interminable 2-D plane which has a stationary dispersion sooner or later. Presently a limited example is taken from some texture i.e. image, further objective is to blend other diverse specimens from the same texture. The ordinary suspicion is taken as the specimen is sufficiently huge that it catches the stationarity of the texture and unpleasant size of the texels is known. Arrangement of textures should be possible as either customary or stochastic. Certainty is, all genuine textures lie in the middle of these two sorts and single model can catch it.

## **2. PREVIOUS WORK**

To capture texture statistics many of the previous work in texture segmentation have employed filter banks consisting both isotropic and anisotropic filters. Gabor-filter responses have been used by researchers to discriminate between different kinds of textures . Gabor filters are very well known example of a very large class of oriented multiscale filters [10, 9]. For discriminating between specific textures, this approach gives importance to the extraction of appropriate features, which is generally a nontrivial task. On the other hand the proposed method does not depends on using specific descriptors which works for some kinds of

L

texture's, but relies on an approach which tries to capture the core properties adequately from large range of textures.

Bigun et al. [6] utilizes the second-arrange minute grid e.g., for examining stream like examples and for distinguishing neighborhood introduction. Rousson et al. [7] as opposed to utilizing Gaussian obscuring, refined this technique by utilizing vector-esteemed anisotropic dispersion on the accessible element space utilizing the structure tensor segments. Doretto et al. [8] utilized a Gauss-Markov process for element texture division way to deal with model the relations among pixels inside areas and after some time. In any case, for image forces, the methodology expect a Gaussian procedure that can't be effortlessly considered for unobtrusive or complex texture geometries [8, 7, 10]. Rousson et al. [7] proposed technique which sums up the procedure to the high request image measurements by utilizing nonparametric insights for the image power histogram in the accessible component space to counter this limitation.

In images nonparametric Markov examining is utilized first by Popat et al. [12]. For learning neighborhood connections this technique takes a directed methodology. They utilizes the estimation of bunch based nonparametric thickness to catch the higher request nonlinear image measurements and after that their system is connected for texture grouping.

Simoncelli and Portilla [11] have done the most recent work in texture combination which depends on the first and second request properties of joint wavelet coefficients furthermore gives compelling results. Both rehashed textures and stochastic textures are great caught by the strategy yet at the same time on some exceedingly organized examples it neglects to give high recurrence data.

## **3. OUR APPROACH**

The following is the Block Diagram of the methodology which will be executed. Subtle element clarification of the squares is given beneath. As it can be seen from above piece graph, there are in all out 7 squares. All squares are clarified in point of interest beneath.

#### • Input image

In input image any texture image is taken. At that point little specimen of that texture image is taken and entire procedure is completed on that example.

#### • GMM Based Synthesis.

GMM implies Gaussian Mixture Model. texture union can be completed by utilizing Gaussian Mixture Model. A Gaussian Mixture Model (GMM) is only the parametric likelihood thickness capacity which speaks to the weighted whole of Gaussian segment densities. In biometric frameworks, GMMs are most usually utilized as parametric model of the likelihood conveyance of persistent estimations or elements, for e.g. vocal tract related otherworldly components in a speaker acknowledgment framework. Utilizing the MAP (Maximum A Posteriori) estimation or (Expectation-Maximization) iterative ΕM calculation from a very much prepared model GMM parameters are assessed from the preparation information.

#### NP Based Synthesis.

NP remains for Non-Parametric. The principle Goal of NonParametric testing is just to model huge scope of genuine textures, protect nearby structure and its capacity to do obliged combination. The calculation produces texture from an underlying seed pixel by pixel. For catching greatest high recurrence data, a solitary pixel p is chosen as our unit of amalgamation. For setting all pixels which are integrated already around p in a square window are utilized. A decent model hasn't been found for catching factual procedures despite the fact that the nonparametric inspecting system is straightforward, it has been effective for the errand. All connections is nearby in a Markov arbitrary field (MRF) which is a probabilistic procedure. Probabilities for conditions of neighboring cells decides the likelihood of a phone being in a given state (Blake 1987). Direct connection happens just between prompt neighbors while worldwide impacts can happen as an aftereffect of engendering.

#### Blended image.

In the wake of combining texture example by both strategies integrated image of bigger size is gotten. Both orchestrated image is put away and further

L

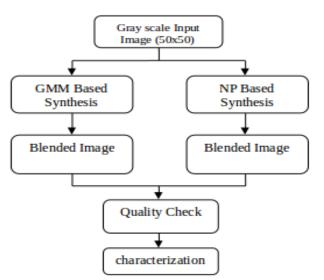


Figure-1: Block diagram of system

• Quality check.

Here in this area of piece chart, quality check is performed of the combined image tests acquired by both techniques. Diverse elements taking into account wavelet change of both images is ascertained and after that contrasted and the first image from which the specimen is taken. At that point examination results will demonstrate which integrated image is more like the first image from which it is taken. So better technique is gotten in orchestrating image.

• Characterization.

Presently if any referred to texture image is food as an info image to the calculation then it will demonstrate the most appropriate textures from the database as a yield images while regardless of the possibility that obscure texture image is food as an information image then likewise it will demonstrate the main 2-3 closest coordinating textures from the database. So thusly texture grouping can be done.

# 4. RESULTS

A few examples of texture image is taken and combination procedure is completed which is demonstrated as follows.

process is completed on it. image amalgamation procedure of an information texture specimen is completed with expanding window size. Here yields are acquired in this paper with the window size 3,5 and 7.






Figure- 2. Texture synthesis output. (a) input image, (b)-(c)-(d) output synthesized images with GMM based synthesis with the window size 3-5-7 respectively, (e)-(f)-(g) output synthesized images with non-parametric sampling method with the window size 3-5-7 respectively.

I







#### 4. CONCLUSION

In this paper, two strategies have been utilized for texture amalgamation specifically Gaussian Mixture Method (GMM) and Non-Parametric (NP) Sampling technique. By looking at both results, better strategy for integrating texture image can be distinguished. Examination of both results will be completed by computing parameters like sign to clamor proportion of the yield texture images. To locate the definite examining district limits utilizing image division, the obliged combination procedure can be improved further. As a lossy pressure system, little fix of every area can be put away alongside district limits while texture combination is utilized to re establish every locale independently. By orchestrating the foundation into the closer view section, frontal area evacuation should be possible if ground division is conceivable and foundation resemble texture. The skyline of the texture blend can be reached out by investigating a substantial number of new applications which depend on our calculation.

Figure-3. Texture synthesis output. (a) input image, (b)-(c)-(d) output synthesized images with GMM based synthesis with the window size 3-5-7 respectively, (e)-(f)-(g) output synthesized images with non-parametric sampling method with the window size 3-5-7 respectively.

[7]. M. Rousson, T. Brox, and R. Deriche," *Active unsupervised texture segmentation on a diffusion based feature space*"In Proc. IEEE Conf. on Computer Vision and Pattern Recognition, pages 699–706. IEEE Computer Society, 2003.

[8]. G. Doretto, D. Cremers, P. Favaro, and S. Soatto," *Dynamic texture segmentation*," In Proc. Int. Conf. Computer Vision, pages 1236–1242, 2003.

[9]. R. Boomgaard and J. Weijer," Robust estimation



#### REFERENCES

[1]. Muhammad Rizwan Khokher, Abdul Ghafoor & Adil Masood Siddiqui, "*Image Segmentation using Fuzzy Rule Based System and Graph Cuts*," International Conference on Control, Automation, Robotics & Vision, 5-7th December 2012 (ICARCV 2012).

[2]. Jitendra Malik, Serge Belongie, Thomas Leung & Jianbo Shi," *Contour and Texture Analysis for Image Segmentation*," International Journal of Computer Vision, 43(1), 7–27, 2001.

[3]. Alexei A. Efros and Thomas K. Leung, *"Texture Synthesis by Non-parametric Sampling*,"IEEE International Conference on Computer Vision, Corfu, Greece, September 1999.

[4]. Suyash P. Awate, Tolga Tasdizen, and Ross T. Whitaker, *"Unsupervised Texture Segmentation with Nonparametric Neighborhood Statistics,"* ECCV 2006, Part II, LNCS 3952, pp. 494–507, 2006.

[5]. Rahman Farnoosh, and Behnam Zarpak, *"Image Segmentation Using Gaussian Mixture Model,"* IUST International Journal of Engineering Science, Vol. 19, No.1-2, 2008.

[6]. J. Bigun, G. H. Granlund, and J. Wiklund, "Multidimensional orientation estimation with applications to texture analysis and optical flow" IEEE Trans. Pattern Anal. Mach. Intell., 13(8):775–790, 1991. of orientation for texture analysis,"In 2nd Int. Workshop on Texture Analysis and Synthesis, 2002.

[10]. J. S. de Bonet and P. Viola,"*Texture* 

recognition using a non-parametric multiscale statistical model," In Proc. IEEE Conf. on Comp. Vision and Pattern Recog., pages 641–647, 1998.

[11]. S. Esedoglu and Y.-H. R. Tsai,"*Threshold dynamics* for the piecewise constant mumford-shah functional," Number CAM-04-63, 2004.

[12]. K. Popat and R. Picard,"*Cluster based probability model and its application to image and texture processing*," IEEE Trans. Image Processing, 6(2):268–284, 1997.