# Basalt Aggregate as Coarse Aggregate in High Strength Concrete Mixes

P.RAMTEJA

P.G Student Siddartha Group Of Educational Acadamy Tirupati.

**Abstract:** Concrete innovation has been changing quickly and continually since its revelation. The way toward selecting appropriate elements of concrete and deciding their relative sums with the goal of delivering a concreteOf the required, quality, sturdiness, and workability as monetarily as could reasonably be expected, is termed the solid blend outline. The extent of this work is constrained to the improvement of an appropriate blend configuration to fulfill the necessities of workability and quality of the solid blend utilizing basalt aggregates as a coarse aggregate. To assess the workability of concrete blends utilizing basalt total as coarse total. To assess the quality of solidified cement utilizing basalt total as coarse total The consequences of the compressive quality tests will be directed on the trial blends containing 0%,25%, 50%,75% and 100% basalt, separately. The compressive quality will be tried as the rate of basalt substance in the blend is expanded. Five blends were readied; in particular 0% basalt (as a control blend), 25% basalt, half basalt, 75% basalt and 100% basalt for every arrangement of outline blend. The arrangement of every blend was 60% coarse total of 20 mm size and 40% coarse total of 10mm size. Fine total limits to zone-I.

*Key words* : basalt aggregates, compressive strength, concrete, etc

## **1. INTRODUCTION**

Concrete is the most ordinarily utilized material as a part of different sorts of development, from the ground surface of a cottage to a multi storied skyscraper structure from pathway to an airplane terminal runway, from an underground passage and remote ocean stage to skyscraper smokestacks and TV Towers. In the most recent thousand years concrete has requesting prerequisites both as far as specialized execution and economy while incredibly differing from structural perfect works of art to the least complex of utilities. It is hard to call attention to another material of development which is as flexible as concrete.

concrete is one of the flexible heterogeneous materials, structural building has ever known. With the appearance of cement structural designing has touched most astounding crest of innovation. Cement is a material with which any shape can be thrown and with any quality. It is the material of decision where quality, execution, strength, impermeability, imperviousness to fire and scraped spot resistance are required. It is very much perceived that coarse total assumes an essential part in concrete.

Coarse aggregates normally possesses more than 33% of the volume of cement, and research demonstrates that progressions in coarse total can change the quality and crack properties of cement. To foresee the conduct of cement under general stacking requires a comprehension of the impacts of total sort, total size, and total substance. This comprehension must be increased through broad testing and perception.

## 2.MATERIALS 2.1 CEMENT

Ordinary Portland cement (53 grade) whose Fineness – 340 m2/kg ,Specific gravity- 3.1 Initial setting time - 90 min, Final setting time – 190 min. was used.

## 2.2 FINE AGGREGATES

In this study used sand of Zone-II, known from the strainer examination using differing sifter sizes (10mm, 4.75mm, 2.36mm, 1.18mm,  $600\mu$ ,  $300\mu$ ,  $150\mu$ ) grasping IS 383:1963. Whose Specific Gravity is 2.65, Water assimilation 0.6% and Fineness Modulus 2.47 was used.

## 2.3 COARSE AGRREGATE

The coarse aggregate utilized here with having most extreme size is 12.5mm. We utilized the IS 383:1970 to discover the extent of blend of coarse aggregate. Whose Specific Gravity is 2.65, Water absorption 0.4% what's more, Fineness Modulus 4.01 was utilized.

L



**International Research Journal of Engineering and Technology** (IRJET)

Volume: 03 Issue: 08 | Aug-2016

www.irjet.net

### 2.4 WATER

Portable water free from any harmful amounts of oils, alkalis, sugars, salts and organic materials was used for mixing and curing of concrete.

## 2.5BASALT AGGREGATE

#### EXTRACTION OF BASALTIC AGGREGATES

Basaltic totals might be quarried as an ordinary bedrock quarry (normally homogeneous rock type)or burrowed as rock from pits (typically heterogeneous material of an assortment of rock sorts). Its arrangement can fluctuate both inside a quarry, a pit and between pits. This influences the general nature of the total delivered. The variety is an impression of the structure and organization of the first shake furthermore of its modification history.

Basalt is a hard, thick volcanic molten rock that can be found in many nations over the globe. For a long time, basalt has been utilized as a part of throwing procedures to make tiles and sections for structural applications. Moreover, cast basalt liners for steel tubing show high scraped spot resistance in mechanical applications. In smashed structure, basalt additionally discovers use as total in cement. Squashed basalt totals are thick finegrained rocks that are of exceptionally dim shading green or dark and are shaped when liquid magma from somewhere down in the world's outside layer ascends and hardens. Somewhat coarser old sheets of basalt, now mostly adjusted yet at the same time dull in shading, are broadly quarried, pounded and sold as "trap rock. Chemical Composition of Basaltic aggregate

Compound	Percentage
Silicon dioxide	48.0
Aluminum oxide	14.4
Iron oxide	15.1
Calcium oxide	6.18

Magnesium oxide	5.95
Sodium oxide	4.05
Potassium oxide	2.29
Titanium oxide	2.29
Other oxides	1.74

### **3. TEST PROCEDURES**

#### **3.1Compressive Strength**

Compression test is done as per IS 516-1959. All the concrete specimens were tested in a 2000KN capacity compression-testing machine. Concrete cubes of size 15mm x 15mm x15mm are tested for crushing strength; crushing strength of concrete is determined by applying load at the rate of 140kg/sq.cm/minute until the specimens failed. The maximum load applied to the specimens has been recorded and dividing the failure load by the area of the specimen the compressive strength has been calculated. Variations of the compressive strength with various variables studied are examined. The 2000KN capacity compression-testing machine with specimen.

Compressive strength = 
$$\frac{Load}{Area}$$
 in N/mm

#### **3.2SPLIT TENSILE STRENGTH**

This test is led in a 2000KN limit pressure testing machine by setting the round and hollow example evenly bearing, so that its pivot is flat between the plate's of the testing machine. Slender portions of the pressing material i.e., utilize wood is put between the plates and the barrel, to get compressive anxiety. The heap is connected consistently at a steady rate until disappointment by part

Т

along the vertical measurement happens. Load at which the examples fizzled is recorded and the part pliable anxiety is acquired utilizing the equation in light of IS 5816-1970. The part of barrel.

The accompanying connection is utilized to discover

the split rigidity of the solid.  $F_t = \frac{2p}{\pi DL}$  in N/mm<sup>2</sup>

Where p =Compressive load on the cylinder

L = Length of the cylinder

D = Diameter of the cylinder

The results have been tabulated and graphical variations have been studied.

## **MIX DESIGNS**

M50 Mix Proportions

Water(kg/m3)	171
Cement(kg/m3)	430
Fine aggregate	634
(kg/m3)	
Basalt (kg/m3)	1231

M60 Mix Proportions

Water(kg/m3)	135
Cement(kg/m3)	450
Fine aggregate (kg/m3)	634
Sand(kg/m3)	660
Basalt(kg/m3)	1245

## 4. RESULTS AND DISCUSSIONS

## COMPRESSIVE STRENGTH TEST RESULTS (M 50)

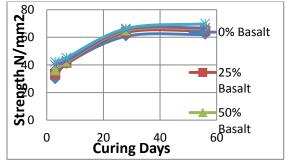
This test was performed according to the British Standard (B.S. 1881, part 3).Table5 to table 8 and Figure 1 show the results of the compressive strength tests that were conducted on the trial mixes containing 0%,25%, 50%,75% and 100%basalt, respectively. In general, the compressive

Strength increased as the percentage of basalt content in the mix is increased.

**TABLE 1.**Curing days for compressive strength test results for M 50 grade concrete mix in N/mm<sup>2</sup>

	Curin	Compressive strength (N/mm2)					
S.No :	g Days	0 % 25 % 50 % 75 % 100   of of of of % of   basal basal basal basal basal basal					
		t	t	t	t	t	
1	3	29.81	33.39	36.10	39.88	42.18	
2	7	40.86	41.58	42.35	43.09	45.3	
3	28	60.75	63.46	64.94	65.56	66.33	
4	56	62.01	64.72	66.2	66.82	69.79	

FIG .1 Curing days for compressive strength test results for M 50 grade concrete mix in  $N/mm^2$ 



## **SPLIT TENSILE STRENGTH (M 50)**

**TABLE.2**.Curing days for Spilt Tensile strength test results for M 50 grade concrete mix in N/mm<sup>2</sup>

	Curing	Spilt Tensile strength test strength (N/mm2)								
S.No:	Days	0 % of 25 % 50 % 75 % 100 %   basalt of of of basal								
1	3	3.21	<b>basalt</b> 3.81	<b>basalt</b> 4.55	basalt 5.83	6.64				
2	7	4.21	4.81	5.56	6.83	7.36				

L



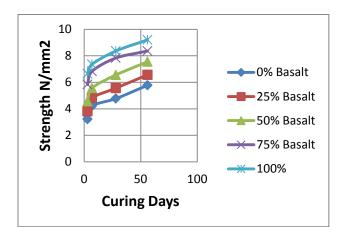
International Research Journal of Engineering and Technology (IRJET)

Volume: 03 Issue: 08 | Aug-2016

www.irjet.net

3	28	4.77	5.56	6.55	7.83	8.36
4	56	5.77	6.56	7.55	8.36	9.20

FIG .2 Curing days for Spilt Tensile strength test results for M 50 grade concrete mix in  $N/mm^2$ 

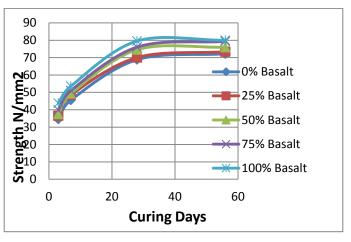


## **COMPRESSIVE STRENGTH TEST RESULTS (M 60)**

**TABLE.3.**Curing days for compressive strength test results for M 60 grade concrete mix in  $N/mm^2$ 

	Curin	Compressive strength (N/mm2)					
S.No :	g Days	0 % 25 % 50 % 75 % 100   of of of of % of   basal basal basal basal basal basal					
		t	t	t	t	t	
1	3	34.63	36.50	37.44	39.88	43.84	
2	7	45.58	48.48	49.23	51.02	53.62	
3	28	68.84	70.06	74.58	76.08	79.59	
4	56	72.20	73.39	76.00	79.35	79.98	

**FIG .3** Curing days for compressive strength test results for M 60 grade concrete mix in  $N/mm^2$ 

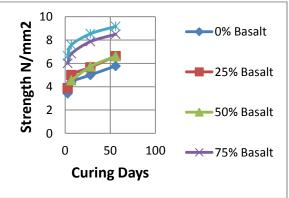


## SPLITTENSILE STRENGTH RESULTS (M 60)

**TABLE.4.** Curing days Spilt Tensile strength test results for M 60 grade concrete mix in N/mm2

	Curin	Spilt Tensile strength test strength (N/mm2)					
S.No :	g Days	0 % 25 % 50 % 75 % 100   of of of of % of   basal basal basal basal basal basal					
		t	t	t	t	t	
1	3	3.43	3.88	4.55	6.00	6.64	
2	7	4.38	5.00	5.72	6.83	7.58	
3	28	5.00	5.66	6.62	7.86	8.53	
4	56	5.77	6.62	7.68	8.49	9.16	

**FIG.4** Curing days Spilt Tensile strength test results for M 60 grade concrete mix in N/mm2





#### CONCLUSIONS

Based on the present experimental investigation, the following conclusions are drawn

- 1. While using the basalt in concrete the original water cement ratio of concrete mix is to be corrected by the amount of water available in basalt aggregate.
- 2. The laboratory test results in compressive strength, seems to indicate that the increase in basalt percentage enhances the mix strength. This is due to the fact that basalt is denser and more durable and less water absorbing than limestone. Also higher workability is obtained for more basalt aggregate content mix which reduces the cost of labor.
- 3. As basalt aggregate is a natural aggregate also available in plenty at low cost, an economical and relatively high strength concrete is obtained by using basalt aggregate as coarse aggregate in concrete mixes.
- Coarse aggregate replacement with 25% basalt to increase in Compressive Strength, Split Tensile Strength
- 5. For M50 Grade with basalt 25%, 50% 75%, 100% the percentage increase in Compressive Strength, Split Tensile Strength are 25.21%,10.5%.
- For M60 Grade with basalt aggregate25%, 50% 75%, 100% the percentage increase in Compressive Strength, Split Tensile Strength are 6.46%, 4.62 % respectively.
- There is an increase in Compressive Strength of Cylinders for M50 & M60 with basalt100% is 27.12 % and 24.91 % respectively higher than Conventional Concrete

#### **REFERENCES:**

- Aitkin, P.C., "High-performance Concrete", E & FN Spoon, UK, 1998
- de Garrard, F and Mailer, Y, "Engineering Properties of Very High Performance Concretes"

High-Performance Concrete - From Material to Structure, (Editor- Mailer), E&FN Spoon, 1994, London, pp 85 -114.

- Had eel Mariah, Ghazi Al-Katie , Effect of basalt and limestone aggregate combinations on Super pave aggregateproperties
- Hamadallah Mohammad Al-Baja ,The Use of Basalt Aggregates in Concrete Mixes in Jordan, ,Jordan Journal of Civil Engineering, Volume 2, No. 1, 2008
- Hamadallah M. Al-Baja Comparison between Composite Beam of Limestone and Basalt Concrete Jordan Journal of Civil Engineering, Volume 3, No. 3, 2009
- IS: 456 2000 (Fourth Revision) Indian Standard Plainand Reinforced Concrete Code of Practice.
- IS: 383-1970 (Second Revision), Specifications forCoarse and Fine Aggregates from Natural Resources forConcrete.
- IS: 10262-2009 (first revision), Concrete Mix Proportioning Guidelines
- P. D. Lumbar and P. B. Moral ,A New Mix DesignMethod For High Performance Concrete Under Tropical Concrete, ,Asian Journal of Civil Engineering (BHRC) Vol. 15, No. 3 (2014)
- Rosenbaum, M. and Skeen, M. 1995. Airfield Pavement Construction Using Basalt Aggregate, Bulletin-International Association of Engineering Geology, 51:71–79.
- SugarcaneRao.Hunchate,Sashidhar.Chandupalle,V aishali.G.GhorpodeandVenkataReddy.T.C,Mix Design of High Performance Concrete Using Silica Fumeand Superplasticizer, International Journal of Innovative Research in Science, Engineering and Technology, Vol. 3, »» Wu, D., Sofi, M., Mendis, p. concrete High strength for sustainable construction, Conference International onSustainable Built Environment (ICSBE-2010)Kandy, 13-14 December 2010
- IS: 456 2000 (Fourth Revision) Indian Standard Plain and Reinforced Concrete Code of Practice.
- W. Turley, Headline News: C&D materials are recycled at an impressive rate: Now if only America knew about it, C&D Recycler 4 (6) (2002) 20-24.
- United States Geological Survey, Fact Sheet FS-181-99, Feb., 2000.

L

Volume: 03 Issue: 08 | Aug-2016

- Available online at: <u>http://pubs.er.usgs.gov/usgspubs</u> /fs/fs18199, accessed in January 2010.
- D. R. Wilburn and T. G. Goonan, Aggregates from natural and recycled sources, U.S. Geological SurveyCircular 1176, 1998, available online at:http://greenwood.cr.usgs.gov/pub/circulars/c 1176.
- M. Mashand and K. Sobhan, Fatigue behavior of a pavement foundation with recycled aggregate and waste HDPE strips, Journal of Geotechnical and Geo Environmental Engineering 129 (7) (2003) 630-638.
- M. Mashnad, T. Ahmad and K. Sobhan, Use of discrete fibers for tensile reinforcement of an alternative pavement foundation with recycled aggregate, Cement, Concrete and Aggregates 25 (1) (2003).
- Turner Fairbank Highway Research Center, Reclaimed concrete materials, available online at: http://www.tfhrc.gov/hnr20/recycle/waste/rcc2. htm.
- Environmental Council of Concrete Organizations, Recycling concrete saves resources eliminates dumping, available online at: http://www.p2pays.org/ref/14/13602.pdf.
- [9] American Society of Testing Material (ASTM), Standard pecification for reclaimed concrete aggregate for use as coarse aggregate in Portland cement concrete, availableonline at: http://www.astm.org.
- National Reduction Advisory Committee, Market development study for recycled aggregate products,2001,availableonlineat:http://www3.go v.ab.ca/env/waste/aow/crd/publications/Recycl ed\_CRD\_Aggregates.pdf.
- G. Soberon and V. Jose, Relationship between gas adsorption and the shrinkage and creep of recycled aggregate concrete, Cement, Concrete & Aggregates 25 (2) (2003).

L