IRJET

# Thermal Analysis of Shell and Tube Heat Exchanger using Titanium

# Carbide, Titanium Nitride and Zink Oxide Nanofluids

Hemasunder Banka<sup>1</sup>

Raju P<sup>2</sup> Prof.Srinivasulu P<sup>3</sup>

<sup>1</sup>M.Tech (TE) Student, <sup>2</sup>Assistant professor, <sup>3</sup>Professor and Head Dept.of Mechanical Engineering, Vagdevi College of Engineering, Bollikunta, Warangal, Telangana state, India \*\*\*\*

Abstract: Now a day's Heat exchangers are the most commonly used equipment in many process industries. Heat exchangers are used to transfer heat between two process streams. One can realize their usage that any process which involve cooling, heating, condensation, boiling or evaporation will require a heat exchanger for these purpose. Process fluids, usually are heated or cooled before the process or undergo a phase change. In this research paper, analytical investigations are done on the shell and tube heat exchanger, using forced convective heat transfer to determine flow characteristics of nanofluids by varying volume fractions and mixed with water, the nanofluids are Titanium Carbide, Titanium Nitride and Zinc Oxide nanofluids and different volume concentrations (0.02,0.04,0.07 and 0.15)% with base fluid under turbulent conditions. Thermal analysis is done on the heat exchanger by applying the properties of the nanofluid with different volume fractions to obtain results of maximum temperature and heat flux. 3D model of the heat exchanger will be done in Pro/Engineer and analysis will be performed in Ansys. Here we are chosen materials for shell and tube heat exchanger are Aluminum and Copper.

*Key Words:* Titanium Carbide, Titanium Nitride, Zinc Oxide, Thermal Analysis, Nanofluid. etc

### I. INTRODUCTION

Heat exchanger is nothing but a device which transfers the energy from a hot fluid medium to a cold fluid medium with maximum rate, minimum investment and low running costs. Heat exchanger using nano fluid is a device in which the heat transfer takes place by using nano fluid. In this the working fluid is nano fluid. Nano fluid is made by the suspending nano particles in the fluid like water, ethylene glycol and oil, hydrocarbons, fluorocarbons etc.

A. Shell And Tube Heat Exchanger

A shell and tube heat exchanger is a class of heat exchanger designs. It is the most common type of heat exchanger in oil refineries and other large chemical processes, and is suited for higher-pressure and higher-temperature applications. As its name implies, this type of heat exchanger consists of a shell (a large pressure vessel) with a bundle of tubes inside it. One fluid runs through the tubes, and another fluid flows over the tubes (through the shell) to transfer heat between the two fluids. The set of tubes is called a tube bundle, and may be composed by several types of tubes: plain, longitudinally finned, etc

**B.** Nano Fluid

Nano fluids are dilute liquid suspended nano particles which have only one critical dimension smaller than  $\sim 100$  nm. Much research work has been made in the past decade to this new type of material because of its high rated properties and behavior associated with heat transfer The thermal behavior of nano fluids could provide a basis for an huge innovation for heat transfer, which is a major importance to number of industrial sectors including transportation, power generation, micro manufacturing, thermal therapy for cancer treatment, chemical and metallurgical sectors, as well as heating, cooling, ventilation and air-conditioning. Nano fluids are also important for the production of nano structured materials, for the engineering of complex fluids, as well as for cleaning oil from surfaces due to their excellent wetting and spreading behavior

TABLE 1: TITANIUM CARBIDE NANO FLUID PROPERTIES					
	Thormal				

Volume Fraction	Thermal Conductivity (W/m-K)	Specific Heat (J/Kg-K)	Density (Kg/m³)	Viscosity (Poise)
0.02	0.644	988.314	1076.836	1.05315×10 <sup>-3</sup>
0.04	0.7006	1003.4207	1155.472	1.10033×10-3
0.07	0.7838	1013.0708	1273.426	1.178525×10 <sup>-3</sup>
0.15	1.04597	1098.8511	1587.97	1.379125×10 <sup>-3</sup>

<b>TABLE 2: TITANIUM</b>	NITRIDE NANO	FLUID PRC	<b>PERTIES</b>

Volume Fractio n	Thermal Conductivit y (W/m-K)	Specific Heat (J/Kg-K)	Density (Kg/m³)	Viscosity (Poise)
0.02	0.6447	3835.5531 6	1083.03 6	1.05315×10 <sup>-3</sup>
0.04	0.69182	3539.4391	1167.87 2	1.10033×10 <sup>-3</sup>
0.07	0.7671	3168.005	1325.07 2	1.178525×10 -3
0.15	1.00057	2460.2749	1744.27 2	1.379125×10 -3

L



www.irjet.net

Volume Fraction	Thermal Conductivity (W/m-K)	Specific Heat (J/Kg-K)	Density (Kg/m³)	Viscosity (Poise)
0.02	25.32	3798.58	1091.736	1.05315×10 <sup>-3</sup>
0.04	27.52	3475.68	2175.27	1.10033×10-3
0.07	31.868	3076.77	1325.576	1.178525×10 <sup>-</sup> <sup>3</sup>
0.15	54.091	2334.98	2550.97	1.379125×10 <sup>-</sup> <sup>3</sup>

TADLE 2. 7INC OVIDE NANO ELUID DDODEDTIEC

## **II. LITERATURE REVIEW**


Brief review of the work carried by various researchers on shell and tube heat exchangers by using various nano fluids is presented following. Prof. Alpesh Mehta et al. [1] have studied the improvement in performance of STHE with Using of Nanofluids. Jaafar Albadr et al. [2] have reported an experimental study on the forced convective heat transfer and flow characteristics of a nanofluid consisting of water and different volume concentrations of Al2O3 nanofluid (0.3-2)% flowing in a horizontal shell and tube heat exchanger counter flow under turbulent flow conditions are investigated. S.Gh. Etemad et al. [3] have reported that the heat transfer characteristics of nanofluid enhance significantly with increasing higher overall heat transfer coefficient, convective heat transfer coefficient and Nusselt number respectively.

#### A. Research Gap & Problem Description

In the thesis, the shell and tube heat exchanger is taken in the water with various temperatures. In this thesis, along with water, Titanium carbide, Titanium Nitride, Zinc Oxide nanofluid at different volume fractions (0.02, 0.04, 0.07 and 0.15) of the shell and tube heat exchanger is analyzed for heat transfer properties, temperature, pressure, velocity and mass flow rates in thermal analysis, two materials Copper and Aluminum are considered for heat exchanger. Modeling is done in Pro/Engineer,

Table 4: Geometric dimensions of shell and tube heat exchanger

Heat exchanger length, L	600mm
Shell inner diameter, Di	90mm
Tube outer diameter, do	20mm
Tube bundle geometry and pitch Triangular	30mm
Number of tubes, Nt	7
Number of baffles. Nb	6
Central baffle spacing, B	86mm
Baffle inclination angle, $\theta$	0 to 40 <sup>0</sup>





## **III. THERMAL ANALYSIS OF SHELL AND TUBE HEAT EXCHANGER**

Here we have done Thermal analysis as followed by below fig 3.1 showing flow chart. This shows that different nano fluids with various volume fractions are used to obtain the results are Temperature distribution, Heat flux.

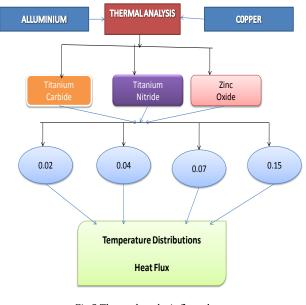


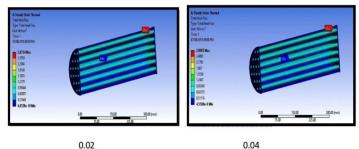
Fig 2 Thermal analysis flow chart



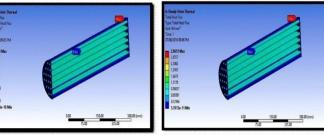
A. Heat Flux Values For Aluminium STHE

The effect temperature distribution and Heat flux in shell and tube heat exchangers is observed in CFD analysis by using Ti C, Ti N and Zn O with volume fractions of 0.02, 0.04, 0.07 and 0.15 are shown in below.

a. Heat Flux Values For Aluminum STHE Using Ti C



0.02



0.15

0.07

Fig. 3 Heat flux values of Titanium Carbide at various volume fractions for Aluminum STHE



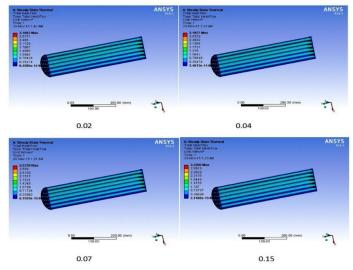


Fig. 4 Heat flux values of Titanium Nitride at various volume fractions for Aluminum STHE

c. Heat Flux Values for Aluminum STHE using Zn O

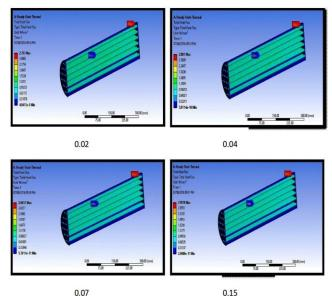


Fig. 5 Heat flux values of Zinc oxide at various volume fractions for Aluminum STHE

#### B. Heat Flux Values For Copper STHE a. Heat Flux Values for Copper STHE Using Ti C

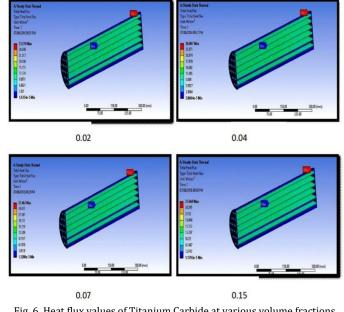


Fig. 6 Heat flux values of Titanium Carbide at various volume fractions for Copper STHE

L

Heat Flux Values for Copper STHE Using Ti N b.



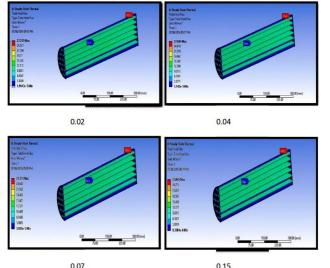
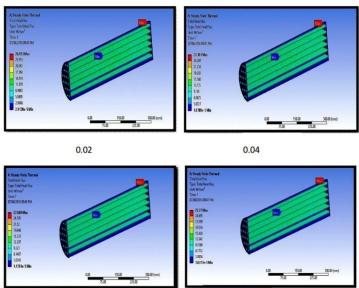


Fig. 7 Heat flux values of Titanium Nitride at various volume fractions for Copper STHE

#### c. Heat Flux Values for Copper STHE Using Zn O



0.07

Fig. 8 Heat flux values of Zinc oxide at various volume fractions for Copper STHE

0.15

## **IV. RESULTS AND DISCUSSIONS**

In this thermal analysis we have used Titanium Carbide, Titanium Nitride and Zinc oxide nanofluids with varying volume fractions of 0.02, 0.04, 0.07 and 0.15 with base fluid water. But here we have used aluminum and copper materials for shell and tube heat exchanger. Thermal analysis is done both aluminum and copper heat exchangers. We are going to analysis heat flux and maximum temperature. After the analysis we are deciding that the maximum heat flux is achieved in 0.15 volume fraction where using Titanium Nitride. And also we have observed that flux is gradually increases when increasing the volume fractions of nano fluids during Thermal Analysis

Type of	Volume		Aluminiu	m		Copper	
Nano Fluid	Fraction	Max Temp (K)	Min Temp (K)	Heat Flux (W/mm²)	Max Temp (K)	Min Temp (K)	Heat Flux (W/mm <sup>2</sup> )
Ti C	0.02	353.15	295.15	2.8754	353.15	295.94	27.279
	0.04	353.15	295.15	2.8005	353.15	296.69	26.967
	0.07	353.15	295.15	2.9192	353.15	295.67	27.467
	1.15	353.15	295.15	2.9651	353.15	295.49	27.669
Ti N	0.02	353.15	295.15	2.8697	353.15	295.98	27.255
	0.04	353.15	295.15	2.9706	353.15	295.47	27.694
	0.07	353.15	295.15	2.9711	353.15	295.45	27.723
	1.15	353.15	295.15	3.0042	353.15	295.38	27.845
Zn O	0.02	353.15	295.15	2.797	353.15	296.74	26.953
	0.04	353.15	295.15	2.881	353.15	295.9	27.301
	0.07	353.15	295.15	2.965	353.15	295.49	27.669
	1.15	353.15	295.15	2.987	353.15	295.42	27.777

#### TABLE. 5: THERMAL ANALYSIS RESULTS

The table 5 is extracted from thermal analysis results for shell and tube heat exchanger. In thermal Analysis results are clearly indicating that the Titanium Nitride nano fluid is better in heat flux at volume fraction of 0.15 in both aluminum and copper materials comparing to titanium carbide and Zinc oxide nanofluids. Because of titanium nitride nanofluids consist of better thermal properties like thermal conductivity, specific heat is more than titanium carbide and zinc oxide. In which copper material gives more heat flux compared to aluminum material. Because of copper material consist of high thermal properties than aluminum. Fig.6.4 shows that Comparison of Total Heat transfer rate between three nano fluids at different volume fractions and same way Fig 6.5 shows for copper material respectively.

I



Volume: 03 Issue: 08 | Aug-2016

www.irjet.net

e-ISSN: 2395 -0056 p-ISSN: 2395-0072

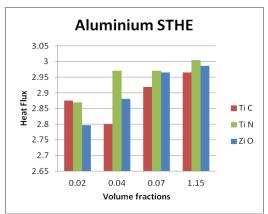


Fig. 9 Comparison of Heat flux between three nano fluids at different volume fractions for Aluminum STHE

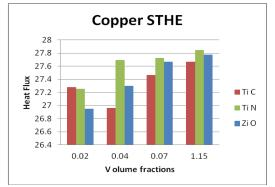


Fig. 10 Comparison of Heat flux between three nano fluids at different volume fractions for Copper STHE

### **V. CONCLUSION**

In this paper, analytical investigations are done on the shell and tube heat exchanger, using forced convective heat transfer to determine flow characteristics of nanofluids by varying volume fractions and mixed with water, the nanofluids are Zinc Oxide, Titanium Carbide and Titanium Nitride nanofluids and different volume concentrations (0.02,0.04,0.07and 0.15)% flowing under turbulent flow conditions. Thermal analysis is done on the heat exchanger and the materials considered for shell and tube heat exchanger are Aluminum and Copper. By observing the results, the heat flux values are increasing by increasing the volume fractions. The values are more when Titanium Nitride is used than other two fluids. When the material Copper is used, heat flux is more. So heat transfer rate is more.

### REFERENCES

1. Prof.Alpesh Mehta, Dinesh Tania, Nilesh M Jha, Nimit M Patel., Heat exchanger using nano fluid, International Journal of Advanced Engineering Technology, Vol.3 Issue 4, pp. 49-54 (2012).

- 2. Jaafar Albadr, Satinder Tayal a, Mushtaq Alasadi ., Heat transfer through heat exchanger using Al2O3 nanofluid at different concentrations, Case studies in thermal engineering (Elsevier) pp. 38-44, (2013).
- 3. S.Gh. Etemad, B. Farajollahi., Heat transfer of nanofluilds in a shell and tube heat exchanger., International Journal of Heat and Mass Transfer · January (2010)
- 4. Keblinst.P, Eastman.J.A and Cahill.D.G,"Nano fluids for Thermal Transport" Materials Today, 8 (2005), 6, pp. 36-44.
- 5. Keblinst.P, Eastman.J.A and Cahill.D.G, "Nano fluids for Thermal Transport" Materials Today, 8 (2005), 6, pp. 36-44.
- 6. Eastman J.A, Choi S.U.S, Li. S, Yu.W and Thompson L.J."Anomalously increased Effective thermal conductivities of ethylene glycol-based nanofluids conducting copper nanoparticles."Applied Physics Letters. 78(2001), 6, pp. 718-720.
- 7. Das. S.K. Putra.N and Roetzel .W. "Pool Boiling Characteristics of Nano fluids". International Journal of Heat and Mass transfer, 46 (2003), 5, pp. 851-862.
- 8. Eastman.J.A,Cho.S.U.S,Li.S and Thompson.L.J, and Dimelfi.R.J,"Thermal properties of Nano structured materials", Journal of Metastable Nano Crystalline Materials, 2 (1998), pp. 629 – 637.
- 9. Tran.P.X and Soong.Y, "Preparation of nanofluids using laser ablation in liquid technique", ASME Applied Mechanics and Material Conference, Austin, TX – 2007.
- Patel.H.E, Das.S.K, Sundarrajan.T, Sreekumaran Nair.A, George.B and Pradeep.T, "Thermalconductivities of naked and manolayer protected metal nanoparticle based Nanofluids, Manifestation of anomalous enhancement and chemical effects", Applied Physics Letters, 83(2003), 14, pp. 2931 – 2933.
- Zhu.H, Lin.Y and Yin.Y, "A novel one step chemical method for preparation of copper Nanofluids", Journal of Colloid and Interface Science, 277 (2004), 1, pp. 100 – 103.
- 12. Yu W, France DM, Routbort JL, Choi SUS: Review and comparison of nanofluid thermal conductivity and heat transfer enhancements. Heat Transfer Eng 2008, 29:432-460.
- 13. D.B.Tuckerman and R.F.W.Pease "High performance heat sinking for VLSI" IEEE electron device letter. Vol2, Number 5, 1981, pp 126-129
- 14. X. W. Wang, X. F. Xu and S. UConductivity of Nanoparticle-Fluid mixture," Journal of

I



Thermophysics and Heat Transfer, Vol. 13, No. 4, 1999, pp. 474-480.

- 15. S. Lee, S. U. S. Choi, S. Li and J. A. Estman, "Measuring Thermal Conductivity of fluid containing Oxide Nanoparticles," Journal of Heat Transfer, Vol. 121, No. 2, 1999, pp. 280-289.
- 16. B.-X.Wang, L.-P.Zhou and X.-F. Peng, "A Fractal Model for Predicting the Effective Thermal Conductivity Liquid with Suspension of Nanoparticles, "International Journal of Heat and Mass Transfer, Vol. 46, No. 14, 2003, pp. 2665-2672.
- 17. J. Koo and C. Kleinstreuer, "A New Thermal Conductivity Model for Nanofluids," Journal of Nanoparticle Resea Vol. 6, No. 6, 2004, pp. 577-588
- Q. Li and Y. M. Xuan, "Convective Heat transfer and Flow Characteristics of Cu -Water nanofluid," science in China Series E: Technological Sciences, Vol. 45, No. 4, 2002, pp. 408-416.
- 19. Y. M. Xuan and Q. Li, "Investigation on Convective Heat Transfer and Flow Feartures of Nanofluids," Journal of Heat Transfer, Vol. 125, No. 1, 2003, pp. 151-155
- 20. B. C. Pak and Y. I. Cho, "Hydrodynamic and Heat Transfer Study of Dispersed Fluids with SubmicronMetallic Oxide Particles," Experimental Heat Transfer, Vol. 11, No. 2, 1998, pp. 151-170.
- D. S. Wen and Y. L. Ding, "Experimental Investigation into Convective Heat Transfer of Nanofluids at the Entrance Region under Laminar Flow Conditions," International Journal of Heat and Mass Transfer, Vol. 47, No. 24, 2004, pp. 5181-5188.
- 22. S. P. Jang and S. U. S. Choi, "Cooling Performance of a Microchannel Heat Sink with Nanofluids," Applied Thermal Engineering, Vol. 26, No. 17-18, 2006, pp. 2457-2463.
- 23. T.-H. Tsai and R. Chein, "Performance Analysis of Nano-fluid-Cooled Microchannel Heat Sinks," Internantional Journal of Heat and Fluid Flow, Vol. 28, No. 5, 2007, pp. 1013-1026.
- 24. J. Lee and I. Mudawar, "Assessment of the Effectiveness of Nanofluids for Single-Phase and Two-Phase Heat Transfer in Micro-Channels," International Journal of Heat and Mass Transfer, Vol. 50, No. 3-4, 2007, pp. 452-463
- 25. M. I. Hasan, A. A. Rageb, M. Yaghoubi and H. Homayony, "Influence of Channel Geometry on the Performance of Counter Flow Microchannel Heat Exchanger," International Journal of Thermal Sciences, Vol. 48, No. 8, 2009, pp. 1607-1618.

- 26. Reay, D.A., Compact heat exchangers, enhancement and heat pump, International Journal of Refrigeration, vol. 25, 2002, pp.460-470.
- 27. Kays, W.H. & London, A.L, Compact Heat Exchangers, 3rd edition, 1984, McGrawHil.

I