

Studies on Mechanical Properties of Geo Polymer Concrete with Flyash and Slag for Different Molarities

Pratap B¹, Abhilash P²

¹P.G Student, Department of Civil Engineering, ²Assistant Professor, Department of Civil Engineering, Annamacharya Institute of Technology and Sciences, Andhra Pradesh, India. _____***_____

Abstract - The objective of this project is to study the effect of class F fly ash (FA) on the mechanical properties of Geo Polymer concrete (GPC). Sodium silicate (Na₂SiO₃) and sodium hvdroxide (NaOH) solution has been used as alkaline activator with different molarities like 4 molarity, 6 molarity, 8 molarity and 10 molarity. In the present investigation it is proposed to study the mechanical properties viz. compressive strength after 7, 14, 28, 56 and 112 days and split tensile strength after 28, 56 and 112 days and flexural strength after 28, 56 and 112 days of ambient room temperature curing.

Key Words: Geo Polymer concrete; Fly ash; Compressive strength; splitting tensile strength; Flexure strength.

1. INTRODUCTION

Concrete is one of the most widely used construction material and it is usually associated with Portland cement as the main component for making concrete. Geo Polymer can be considered as the key factor which does not utilize Portland cement, nor releases greenhouse gases. The Geo Polymer technology proposed by Davidovits [1-2] shows considerable promise for application in concrete industry as an alternative binder to Portland cement. Davidovits proposed that the binders could be produced by a polymeric action of alkaline liquids with the silicon and the aluminum in source materials of geological origin or by-product material such as fly ash and slag. He termed these binders as Geo Polymers. Among the waste or by-product materials, fly ash and slag are the most potential source of Geo Polymers.

2. GEO POLYMERS

In general the source materials and alkaline liquids are treated as major materials in the Geo-polymers. By mixing the two solutions, named sodium hydroxide (NaOH) and sodium silicate (Na_2So_3) we can prepare an alkaline liquid which is used in geo-polymers. The reaction takes place by sodium hydroxide and sodium silicate solutions is treated as the geo-polymerization process for our convenience. And also we have to consider that Silica (Si) and Aluminum (Al) are kev elements in geo-polymers. The percentage of aluminum and silicon are to be taken into account in the materials which are used. The source materials like Fly ash, silica fume,

slag, rice husk-ash etc are to be used. The source material selection is also economical.

2.1 Applications of Geo polymers

The various applications of Geo polymers include Industrial floor repairs, Airfield repairs (in war zones), Fireproof composite panels, External repair and structural retrofit for aging infrastructure, For storage of toxic and radioactive wastes, Potential utilizations in Art and Decoration, LTGS Brick, Railways sleepers, Electric power poles, Marine structures, Waste containments etc. [3]

3. INVESTIGATIONS

This study involves the details of development of the process of making low calcium (ASTM Class F) fly ash based geo polymer concrete. The physical and chemical properties of fly ash, aggregate and water used in the investigation were analyzed based on standard experimental procedures laid down in IS, ASTM and BS codes. The experiments conducted on coarse aggregate are specific gravity and water absorption, Bulk density & Sieve analysis by using respective codes [4-9]. The experiments conducted on fine aggregates are specific gravity, moisture content, sieve analysis and bulking of fine aggregate using volume method. The tests conducted on geo polymer concrete are Compressive strength [10-12], Split Tensile strength [13-14], Flexural strength [10, 15-16] are as per the respective IS, BS and ASTM codes.

3.1 Materials used

3.1.1 Fly ash

According to ASTM C 618 [17] the fly ash can be divided into two types based on amount of calcium present in the Fly ash. The classified Fly ashes are Class F (low-calcium) and Class C (high-calcium). In the Present investigation Class F fly ash [18] produced from Rayalaseema Thermal Power Plant (RTPP), Muddanur, Andhra Pradesh was used.

3.1.2 Coarse aggregate

Coarse aggregate of size 20 mm and 10 mm are used here. The bulk specific gravity in oven dry condition and water



absorption of the coarse aggregate 20 mm and 10mm as per *IS* code [7] were 2.58 and 0.3% respectively. The gradation of the coarse aggregate was determined by sieve analysis as per *IS* code [8]. The grading curves of the coarse aggregates as per *IS* code are shown in Chart 1& 2. (*Quantity taken=5 Kg*)

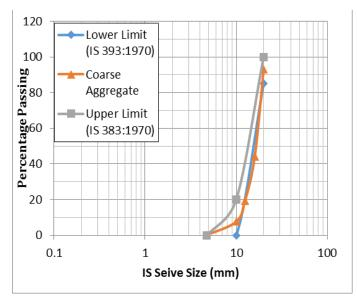


Chart -1: Grading curve of 20 mm Coarse aggregate

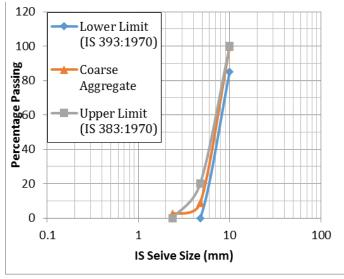


Chart -2: Grading curve of 10 mm Coarse aggregate

3.1.3 Fine aggregate

The slag used throughout the experimental work was obtained from the Lanko industries in Chittoor district. The bulk specific gravity in oven dry condition and water absorption of the slag as per *IS* code were 2.62 and 1% respectively. The gradation of the slag was determined by sieve analysis as per *IS* code. The grading curve of the fine aggregate as per *IS* code is shown in Chart 3. Fineness modulus of sand was 2.59. (*Quantity taken=1 Kg*)

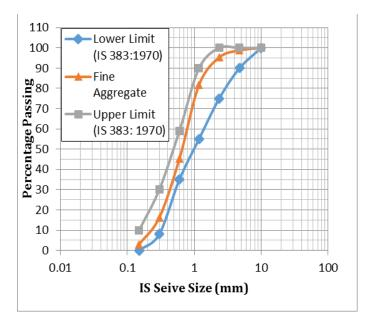


Chart -3: Grading curve of Fine aggregate

3.1.4 Alkaline Liquid

The alkaline liquid used was a combination of sodium silicate solution and sodium hydroxide solution. The sodium silicate solution (Na₂O= 13.7%, SiO₂=29.4%, & water=55.9% by mass) was purchased from a local supplier. The sodium hydroxide (*NaOH*) in flakes or pellets from with 97-98% purity was also purchased from a local supplier. The sodium hydroxide (*NaOH*) solution was prepared by dissolving either the flakes or the pellets in required quantity of water. The mass of *NaOH* solids in a solution varied depending on the concentration of the solution expressed in terms of molarity, M. For instance, *NaOH* solution with a concentration of 8M consisted of 8x40 = 320 grams of *NaOH* solids (in flake or pellet form) per litre of the solution, where, 40 is the molecular weight of sodium hydroxide (*NaOH*) pellets or flakes.

4. MIXTURE PROPORTIONS

Based on the limited past research on *GPC* [19], the following proportions were selected for the constituents of the mixtures –

The combined mass of coarse and fine aggregates are taken as 77% of the mass of concrete. Ratio of activator solution-to-fly ash and slag, by mass, in the range of 0.3 and 0.4. This ratio was fixed at 0.35. Class F fly ash (*FA100*) was used and the Ratio of sodium silicate solution-to-sodium hydroxide solution, by mass, of 0.4 to 2.5. For the most of the cases the ratio was fixed at 2.5, because the sodium silicate solution is considerably cheaper than the sodium hydroxide solution. Molarity of sodium hydroxide (*NaOH*) solution was kept at 4M, 6M, 8M &10M. The geo polymer concrete mixture proportions are given as follows:

L

Table -1: GPC Mix Proportions							
Materials		Mass (kg/m ³)					
		M25	4M	6M	8M	10M	
Coarse	20 mm	683.4	774	774	774	774	
aggregate	10 mm	455.6	516	516	516	516	
Fine aggregate	Slag	-	549	549	549	549	
Fly ash (Class F)		-	409	409	409	409	
Sodium silicate solution			102	102	102	102	
Sodium hydroxide solution			41	41	41	41	
Extra water		192	55	55	55	55	
Alkaline solution/ (<i>FA</i>) (by weight)		-	0.35	0.35	0.35	0.35	
Water/Geo Polymer solids (by weight)		-	0.35	0.33	0.31	0.29	

5. METHODOLOGY

In the course of investigation, normal fine aggregate for the study of various properties, different specimens have been cast and tested. The physical and chemical properties of fly ash, slag and water used in the investigation were analyzed based on standard experimental procedures laid down in *IS ASTM* and *BS* codes. The tests conducted on Geo polymer concrete are Compressive strength, Split Tensile strength, and Flexural strength as per the respective *IS*, *BS* and *ASTM* codes [10-16].

5.1 Compressive Strength test

The compressive strength of the *GPC* was conducted on the cubical specimens for all the mixes after 7, 28 and 90 days of curing as per code. 9 No's of 150 mm cube specimen were made for each mix and 3 samples in each were cast and tested for 7 days, 28 days and 90 days respectively. The average value of these 3 specimens was taken for study.



Fig -1: Testing of cubes for Compressive strength

$$f'_c = P/A$$

Where, f_c = Compressive strength of the concrete (in N/mm²) P = Maximum load applied to the specimen (in Newton) A = Cross-sectional area of the specimen (in mm²)

5.2 Split Tensile Strength test

Splitting Tensile Strength (*STS*) test was conducted on the specimens for all the mixes after 28 days of curing as per code [13-14]. Three cylindrical specimens of size 150 mm x 300 mm were cast and tested for each age and each mix. The load was applied gradually till the failure of the specimen occurs. The maximum load applied was then noted. Length and cross-section of the specimen was measured. The splitting tensile strength (f_{ct}) was calculated as follows:

$$f_{ct} = 2P/(\Pi l d)$$

Where, f_{ct} = Splitting tensile strength of concrete (in N/mm²) P = Maximum load applied to the specimen (in Newton) l = Length of the specimen (in mm)

d = cross-sectional diameter of the specimen (in mm)



Fig -2: Testing of cylinders for Split tensile strength

5.3 Flexure Strength test

Flexural strength test was conducted on the specimens for all the mixes at different curing periods as per code [10,15]. Three concrete beam specimens of size 100 mm x 100 mm x 500 mm were cast and tested for each age and each mix. The load was applied gradually till the failure of the specimen occurs. The maximum load applied was then noted. The distance between the line of fracture and the near support 'a' was measured.

L

L



e-ISSN: 2395 -0056 p-ISSN: 2395-0072

The flexural strength (f_{cr}) was calculated as follows: When 'a' is greater than 13.3 cm for 10 cm specimen, f_{cr} is

$$f_{cr} = (P \ge l) / (b \ge d^2)$$

When 'a' is less than 13.3 cm but greater than 11.0 cm for 10 cm specimen, f_{cr} is

$$f_{cr} = (3 \ge P \ge a) / (b \ge d^2)$$

Where, f_{cr} = Flexural strength of concrete (in N/mm²)

- P = Maximum load applied to the specimen (in Newton)
- b = measured width of the specimen (in mm)
- d = measured depth of the specimen at the point of failurel = Length of the specimen on which the specimen was supported (in mm)



Fig -3: Testing of prisms for Flexure strength

6. RESULTS AND DISCUSSIONS

This section describes the Compressive strength, Split tensile strength and flexural strength of *GPC* at ambient room temperature curing. The compressive strength values of *GPC* mixes were measured after 7, 14, 28, 56 and 112 days of curing. The split tensile strength and flexural strength values of *GPC* mixes were measured at 28, 56 and 112 days of curing. The above all strengths are also based on different molarities like 4M, 6M, 8M & 10M.

6.1 Compressive Strength

The compressive strength of *GPC* mixes with fly ash *(FA100)* at different molarities like 4M, 6M, 8M &10M as shown in the below table. In the table we also notice that the average strengths test specimens are calculated for 7days, 14days, 28days, 56days and also 112days. And also the strengths are going to increase whenever the molarities are increased. So, Molarity of solution gives further strength to the sample after curing.

Table -2: Compressive strength of GPC

		-		0		
Mechanical	Age	Mix type				
property	(days)	M25	4M	6M	8M	10M
Compressive strength, f'c (MPa)	7	10.98	9.8	20.5	29.1	39.1
	14	22.3	14.7	27.2	37.6	45.4
	28	31.12	18.3	32.3	42.4	50.2
	56	35.84	24.6	38.1	50.2	59.3
	112	39.05	25.5	40.2	53.1	61.2

It was observed that there was a significant increase in compressive strength in the percent Fly ash 100% in all curing periods as shown in Chart 4. The *GPC* with 100% fly ash sample exhibited compressive strength values of 9.8MPa, 20.5 MPa, 29.1 MPa & 39.1MPa in 4M, 6M, 8M & 10M condition for 7days. Usually 14.7 MPa, 27.2MPa 37.6MPa, 45.4MPa in 4M, 6M, 8M & 10M conditions after 14days Similarly 18.3MPa, 32.3MPa, 42.4MPa & 50.2MPa strengths are attained in 4M, 6M, 8M &10M after 28days. Similarly, for 56days the strengths are as follows 24.6MPa, 38.1MPa, 50.2MPa & 59.3MPa in 4M, 6M,8M &10M situations and similarly 25.5MPa, 40.2MPa, 53.1MPa & 61.2MPa strengths are gained in 4M, 6M,8M & 10M conditions after 112 days of curing respectively at ambient room temperature.

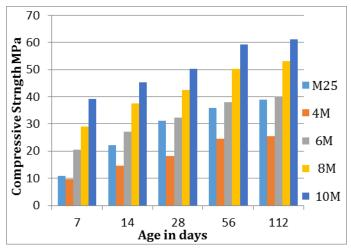


Chart -4: Compressive strength versus Age

6.2 Split Tensile Strength

Table -3: Split tensile strength of GPC

Mechanical	Age	M25	Mix type			
property	(days)	M23	4M	6M	8M	10M
Splitting	28	3.68	2.25	3.75	4.83	5.44
tensile	56	3.96	2.35	3.97	5.14	5.96
strength, f_{ct}	112	4.24	2.52	4.27	5.45	6.40

The above table shows the split tensile strength of *GPC* mixes with fly ash *(FA100)* at different molarities like 4M, 6M, 8M & 10M at different curing periods. The tensile strengths are increased slightly based on the increasing level of molarities.



It was observed that there was a significant increase in splitting tensile strength with the percentage of 100% Fly ash in all curing periods as shown in Chart 5. The *GPC* with 100% Fly ash sample exhibited splitting tensile strength values of 2.25 MPa, 3.72 MPa, 4.83 MPa, & 5.44MPa after 28days. And 2.35MPa, 3.97MPa, 5.14MPa & 5.96MPa strengths after 56days and 2.52MPa, 4.27MPa, 5.45MPa & 6.4MPa strengths after 112 days of curing respectively at 4M, 6M,8M and 10M conditions at ambient room temperature.

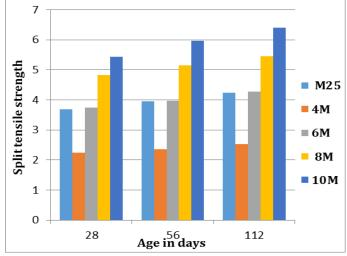


Chart -5: Split tensile strength of mixes

6.3 Flexural strength

The flexural strength of *GPC* mixes with fly ash *(FA100)* at different curing periods is shown in the table below. The simple thing that we have to observe here is we are not considering 7 days and14 days strength.

Mechanical	Age	Mix type				
property	(days)	M25	4M	6M	8M	10M
Flexural	28	5.52	4.27	5.85	7.38	8.64
strength,	56	6.23	4.53	6.35	7.86	9.45
f_{cr} (MPa)	112	6.82	4.63	6.87	8.25	9.87

Table -4: Flexural strength of GPC

It was observed that there was a significant increase in flexural strength with the Fly ash as 100% in all curing periods as shown in Chart 6.The *GPC* with 100% fly ash sample exhibited splitting tensile strength values of 4.27 MPa, 5.85MPa,7.38MPa and 8.64MPa after 28days. The strengths like 4.53MPa, 6.35MPa, 7.86MPa and 9.45MPa after 56days. Similarly the strengths 4.63MPa, 6.87MPa, 8.25MPa and 9.87MPa are after 112days of curing respectively at 4M, 6M, 8M &10M condition at ambient room temperature.

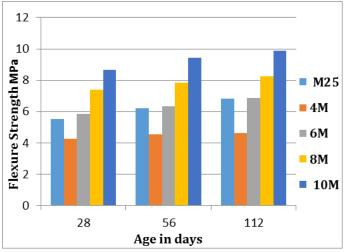


Chart -6: Flexural strength of mixes

From the results it is revealed that *FA* blended *GPC* mixes attained enhanced mechanical properties at ambient room temperature curing itself without the need of heat curing as in the case of only *FA* based *GPC* mixes Siddiqui [20].

7. CONCLUSIONS AND SCOPE OF FUTURE WORK

The primary aim of this research was to develop *GPC* with the fine aggregate and study the mechanical properties of *GPC* mixes at ambient room temperature. Based on the investigation, the following conclusions have been drawn.

- 1. There was a significant increase in Compressive strength, Split tensile strength and flexure strength while increase in molarity.
- 2. The grade of M25 is equivalent to 6M.
- 3. From 8M strength properties drastically decreases by using 4M and 6M.
- 4. Eco-friendly benefits are there while using fly-ash and slag materials.

7.1 Scope of future work

Further research is recommended to study the bond strength between concrete and steel reinforcement and the other durability properties viz. water absorption, chloride penetration of *GPC* mixes. Keeping in view of the availability of natural resources and environmental aspects, it is recommended to replace some percentage of slag with in *FA* based *GPC* mixes and study all *GPC* hardened and durability properties. The research towards the development of cost effective *FA* and based *GPC* mixes is also encouraged.

I



ACKNOWLEDGEMENT

The authors would really like to thank Dr. J. Guru Jawahar, Associate Professor, Department of Civil Engineering, Annamacharya Institute of Technology and Sciences, Andhra Pradesh, India for his kind encouragement and valuable advices throughout the work.

REFERENCES

- [1] Davidovits, J. (1994), Properties of Geopolymer Cements, First international conference on alkaline cements and concretes, 131-149.
- [2] Davidovits, J. (1988), Geopolymer Chemistry and Properties, Paper presented at the Geopolymer '88, First European Conference on Soft Mineralogy, Compiegne, France.
- [3] Davidovits, J. (1999), Chemistry of Geopolymeric Systems, Terminology, Pap er presented at the Geopolymere '99 International Conference, Saint-Quentin, France.
- [4] ASTM C128-15, Standard Test Method for Relative Density (Specific Gravity) and Absorption of Fine Aggregate, ASTM International, West Conshohocken, PA, 2015, www.astm.org
- [5] ASTM C29 / C29M-09, Standard Test Method for Bulk Density (Unit Weight) and Voids in Aggregate, ASTM International, West Conshohocken, PA, 2009,
- [6] ASTM C136 / C136M-14, Standard Test Method for Sieve Analysis of Fine and Coarse Aggregates, ASTM International, West Conshohocken, PA, 2014,
- [7] IS 2386 Part-I 1963 Indian standard methods of test for aggregates for concrete: Part-III specific gravity, density, voids, absorption and bulking, Bureau of Indian Standards, New Delhi.
- [8] IS 383 (1970). Specification for coarse and fine aggregates from natural sources for concrete. Bureau of Indian Standards, New Delhi.
- [9] IS 456 (2000). Plain and reinforced concrete code for practice. Bureau of Indian Standards, New Delhi.
- [10] IS 516 (1991). Methods of tests for strength of concrete [CED 2: Cement and Concrete]. Bureau of Indian Standards, New Delhi.
- ASTM C 365 & C39 / C39M-15a, Standard Test [11] Method for Compressive Strength of Cylindrical Concrete Specimens, ASTM International, West Conshohocken, PA, 2015, www.astm.org
- BS EN 13892-2:2002 Methods of test for screed [12] materials. Determination of flexural and compressive strength
- IS 5816 (1999). Method of Test Splitting Tensile [13] Strength of Concrete [CED 2: Cement and Concrete]. Bureau of Indian Standards, New Delhi.
- ASTM C496 / C496M-11, Standard Test Method for [14] Splitting Tensile Strength of Cylindrical Concrete Specimens, ASTM International, West Conshohocken, PA, 2004, www.astm.org
- © 2016, IRJET | Impact Factor value: 4.45
 - ISO 9001:2008 Certified Journal

- ASTM C78 / C78M-15, Standard Test Method for [15] Flexural Strength of Concrete (Using Simple Beam with Third-Point Loading), ASTM International, West Conshohocken, PA, 2015, www.astm.org
- [16] ASTM C469 / C469M-14, Standard Test Method for Static Modulus of Elasticity and Poisson's Ratio of Concrete in Compression, ASTM International, West Conshohocken, PA, 2014, www.astm.org
- [17] ASTM C618-03, Standard Specification for Coal Fly Ash and Raw or Calcined Natural Pozzolan for Use in Concrete, ASTM International, West Conshohocken, PA, 2003, www.astm.org
- [18] IS 3812 (1981). Specifications for fly ash for use as pozzolana and admixture. Bureau of Indian Standards, New Delhi.
- [19] Hardjito, D. and Rangan, B. V. (2005), Development and Properties of Low-Calcium Fly Ash-based Geopolymer Concrete, Research Report GC1, Faculty of Engineering, Curtin University of Technology, Perth.
- Siddigui KS. Strength and Durability of Low-Calcium [20] Fly Ash-based Geopolymer Concrete, Final Year Honours Dissertation, The University of Western Australia, Perth, 2007.

L