

# ANALYSIS OF HIGH RISE RCC BUILDING SUBJECTED TO BLAST LOAD

# Jiji Madonna<sup>1</sup>, Mrs. Vijaya G S<sup>2</sup>, Er. Kirankumar K L<sup>3</sup>

<sup>1</sup>Post Graduate Student in Structural Engineering, GSKSJTI, Bengaluru, 560001 India <sup>2</sup>Assistant Professor, Dept. Of Civil Engineering, GSKSJTI, Bengaluru, 560001 India <sup>3</sup>Structural Design Engineer, Chetana Engg. Services Pvt. Ltd. Bengaluru, 560052 India

\_\_\_\_\_\*\*\*\_\_\_\_\_\_

**Abstract** - In the past few years, structures subjected to blast load gained importance due to accidental events or natural events. Generally, conventional structures are not designed for blast load due to the reason that the magnitude of load caused by blast is huge, and the cost of design and construction is very high. The present study is concerned with analysis of blast load considering two variations of charge weights and standoff distance. In this study both regular and irregular buildings are analyzed. The blast parameters are calculated using ATBlast software. Results are compared using ETABS 2015. The parameters considered in this study are joint acceleration, storey shear, inter-storey drift and storey displacements.

# *Key Words*: Blast Phenomena, Standoff Distance, Charge Weight/TNT, Positive Phase, Inter-Storey Drift

## **1. INTRODUCTION**

Terrorist activities and threats is a growing problem nowadays around the world. Hence the concept blast protection is found to assume an imperative part with the structural engineers. Consideration of blast load along with other dynamic loads like earthquake and wind loads is playing a vital role in the design of structures these days due to increase of terrorist activities happening since few years especially in metropolitan cities. Terrorist attacks targets where human causalities and economic consequences are likely to be substantial. Structural buildings are considered to be attracting targets because of its potential impacts and accessibility on economic activities and human lives.

High rise buildings are designed primarily to satisfy the needs of an intended occupancy whether commercial, residential or both hence it makes a major part of targeted structures. These days because of advancement of technology, new construction techniques has made construction of super tall structures. These buildings are constructed just to enhance the prestige of a nation, city or people. Due to rapid growth in population and migration of people from village to cities, high cost of land, desire to preserve land for agricultural purposes and some other factors have contributed driving of buildings upward to create more useable space in less land.

#### **1.1 Problem Statement**

Ordinary structures are not intended for impact load in light of the fact that the size of burden created by impact is gigantic and the expense of configuration and development is high. Accordingly structure is vulnerable to fall under impact load impact. The impact episodes have set off the psyches of designers, modelers and specialists to discover arrangements and to shield structures and inhabitants from impact calamities and in addition drove numerous organizations, especially those with a global nearness to consider their weakness.

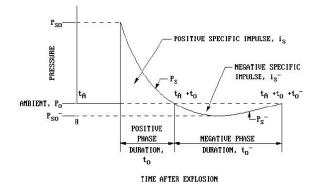
Understanding the performance of high-rise buildings under explosion is of great importance to provide structures which eliminate damage to building and property in the event of explosion, particularly with the late surge in compelling exercises focused at structures with practical business values. A design consideration against explosion is very important in high-rise offices, for example, open and business tall structures, because although there are numerous structures that may be under danger of impact loading although not originally designed for the same. The investigation and configuration of blast safe structures require a definite comprehension of explosives, impact wonders and impact consequences for structures. Therefore, it is important to gather the available literature review on explosives, blast phenomena, blast wave interaction and reaction of structures to impact loads. .

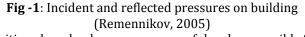
#### **1.2 Objectives**

- 1) Modeling and analysis of high rise building for external (air blast) explosion.
- 2) Analytically and numerically prove the behaviour of tall building affected by blast.
- 3) Assessing of results obtained for high rise buildings subjected to load from the analysis.

#### 2. EXPLOSION AND BLAST PHENOMENON

A quick increment in volume and discharge of energy in an extreme way, more often than not with the generation of very high temperature and release of gases is characterized as blast. Explosions either occur in the form of deflagration or detonation depending on burning velocity during the explosion. Deflagration is propagated by the liberated reaction of thermal conductivity, the next layer of cold material is ignited by the hot burning material and burns it and the procedure proceeds like that. Most "fire" found in everyday life, from flares to blasts is deflagration. Detonation is a kind of combustion which involves a supersonic exothermic front quickening through a medium that eventually drives a shock front proliferating directly in front of it.





Positive phase loads are more powerful and responsible for most of the pressure damages than the negative phase loads.

#### 3. MODELLING AND ANALYSIS

#### 3.1 Description and Modeling of Building

The aim of this work is to find the s response of regular and irregular building. To understand the behaviour of structure in different condition charge weights of 700lbs and 1400lbs are applied at a standoff distances of 5m and 10m respectively to the structure.

#### 3.1.1 Building description

The structure considered for this study is a 10 Storey building. Total height of building is 30m. Each storey height is 3m. Base dimension of the building is 17.25m X 20.49m. Along longitudinal direction there are six bays and along transverse direction seven bays, with their clear dimensions as shown in the figure below.


#### **3.1.2 Structural elements**

Beam size considered is 230mm X 450mm, column size is 230mm X 600mm. Slab thickness used are 100mm, 125mm,

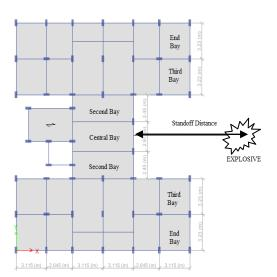
150mm and 175mm. The building is made up of R.C infilled frames. Wall thickness is 230mm.

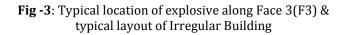
#### **3.2 Computer Modeling and Analysis**

ETABS software is used for modeling. Beams, columns are modeled as frame elements, slabs are modeled as shell elements. Rigid diaphragm is assigned to all floors. Fixed support condition is applied.



**Fig -2**: Typical location of explosive along Face 1(F1) & typical layout of Regular Building





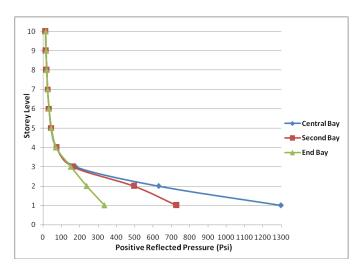
Blast load calculations are carried out as per the procedures outlined in section 5 of TM5 – 1300. The blast loads are distributed on all the structural elements on the front face as well as right face of the building. Following procedures and TM 5-1300 charts, software named ATBlast was developed by ARA (applied research associates) which calculates blast loads for given values of charge weights and standoff



distances. This software calculates blast load dynamic parameters like shock front velocity, impulse, duration and time of arrival.

#### Table -1: Model Description

Model No.	Type of Building	Charge Weight (lbs)	Standoff Distance (m)
M1	Regular	700	5
M2	Regular	700	10
M3	Regular	1400	5
M4	Regular	1400	10
M5	Irregular	700	5
M6	Irregular	700	10
M7	Irregular	1400	5
M8	Irregular	1400	10



**Chart -1:** Blast pressure variation with respect to storey level for M1 (F1)

Table -2: Blast load parameters of Centra	al Bay for M1 (F3)
---	--------------------

Storey Level	Time of arrival Ta (ms)	Load Duration Td (ms)	Blast Pressure (Psi)	Blast Load (kN)
1	2.2	1.1	1647.04	90898.33
2	3.72	1.49	655.9	36198.40
3	5.9	3.48	179.88	9927.38
4	9.32	5.9	77.08	4253.96
5	13.66	7.9	45.46	2508.89
6	18.78	9.14	32.69	1804.13
7	24.57	10.34	24.9	1374.20
8	30.88	11.57	19.62	1082.81
9	37.59	12.75	15.97	881.37
10	44.65	12.52	14.11	778.72

## 4. RESULTS AND DISCUSSIONS

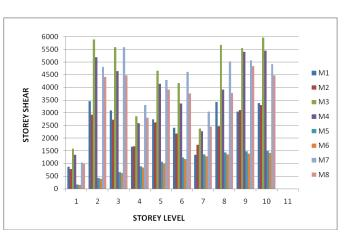


Chart -2: Storey Shear (F1)

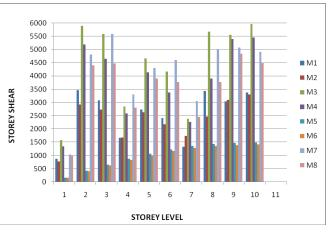


Chart -3: Storey Shear (F3)

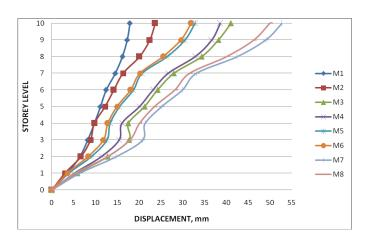


Chart -4: Storey Displacement (F1)

L



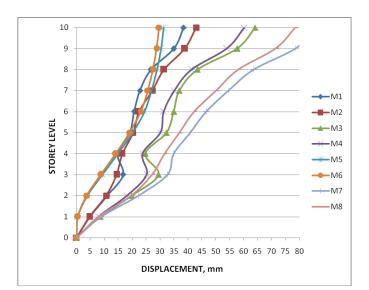


Chart -5: Storey Displacement (F3)

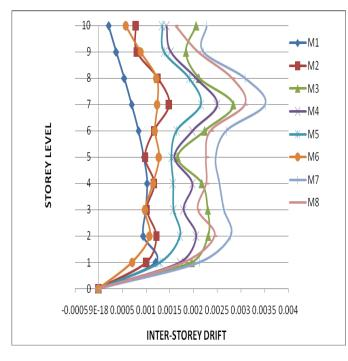


Chart -6: Inter-Storey Drift (F1)

From graphs following points are noted

#### **Storey Shear**

-Along F1 maximum storey shear is observed for M3 at all storey levels except at  $4^{th}$  and  $5^{th}$  maximum value is observed for M7.

-Along F3 for 6<sup>th</sup> and 7<sup>th</sup> storey maximum value is observed for M7 and for remaining stories observed for M3.

-Minimum values of storey shear are obtained for M6 along F1 and F3

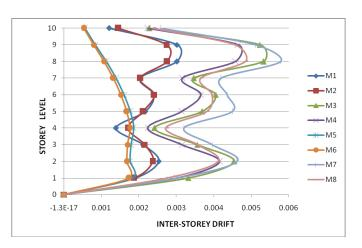


Chart -7: Inter-Storey Drift (F3)

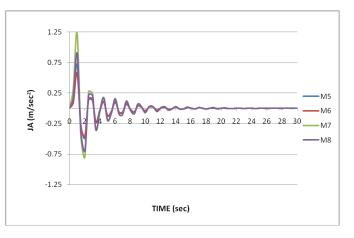


Chart -8: Joint Acceleration (F1)

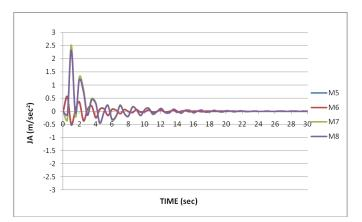
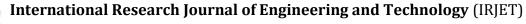


Chart -9: Joint Acceleration (F3)

#### **Storey Displacement**

-Maximum storey displacement is observed at 10<sup>th</sup> storey level for M7 along F1 and F3.

-Minimum storey displacement is observed at  $1^{\rm st}$  storey level for M2 along F1 and M6 along F3.



Volume: 03 Issue: 08 |Aug -2016

#### Inter - Storey Drift

IRIET

-Maximum Inter -Storey drift is observed for M7 at 7th storey level along F1 and at 8th storey level along F3.

-Minimum Inter-Storey drift is observed at 1<sup>st</sup> storey levels for M6 along F1 and for M5 along F3.

#### **Joint Acceleration**

-Highest value is observed for M3 along F1 and F3

#### **5. CONCLUSIONS**

As per results the system is significantly affected with increase in charge weight and decrease in standoff distance. For protecting a structure standoff length is the main criteria which has an impact on the blast pressure. From graphical representation of blast pressure verses storey level, it is observed that intensity of blast pressure reduces with increase in storey height because the explosion occurs at lower storey levels, hence the pressure at this levels are high. From graphs, it's evident that as standoff increase storey drift goes on decreasing and as charge weight increases storey drift increases. It is also observed that, the first storey columns subjected to high pressure undergoes deformation initially and there is a sudden loss of critical load bearing capacity of columns. Hence columns are failed as a result failure of building geometry takes place. The most vulnerable structure is irregular building which shows highest values of Inter-Storey drift. Because of low pressure intensity on upper floors, they are not significantly affected due to increase of standoff distance from lower floors to upper floors. Hence standoff distance will have an impact on the pressure at various floors.

#### REFERENCES

- [1] Amol B. Unde and Dr. S. C. Potnis (2013). Blast Analysis of Structures. Journal: International Journal of Engineering Research & Technology (IJERT) ISSN: 2278 - 0181
- [2] Dusenberry, D. O. (2010). Handbook for blast resistant design of building. Hoboken, New Jersey: John Wiley & Sons, Inc.
- [3] Hrvoje Draganic and Vladimir Sigmund (2012). Blast Loading on Structures. Journal: International Journal of Engineering Research and Applications (IJERA) ISSN 1330 – 3651 UDC/UDK 624.01.04:662.15. Technical Gazette 19, 3.
- [4] J M Dewey. (2005). The TNT equivalence of an optimum propane-oxygen mixture. Journal: Journal of Physics D: Applied Physics. 38(2005).

- [5] FEMA 426 (2003). Reference Manual to Mitigate Potential Terrorist Attacks against Buildings. Washington D C: Federal Emergency Management Agency.
- [6] Mohammed S. Al-Ansari. Building Response to Blast and Earthquake Loading. Journal: International Journal of Civil Engineering and Technology (IJCIET) ISSN 0976 – 6308.
- [7] Prof. A. V. Kulkarni & Sambireddy G. Analysis of Blast Loading Effect on High Rise Buildings. Journal: Civil and Environmental Research ISSN 2224 – 5790.
- [8] Sajal Verma, Mainak Choudhury and Purnachandra Saha. Blast Resistant Design of Structure. Journal: International Journal of Research in Engineering and Technology (IJRET) eISSN: 2319 – 1163 | pISSN: 2321 – 7308.
- [9] TM5 1300 (1990). Design of Structures to resist the effect of accidental explosions. Washington D C. U. S. Department of Army.
- [10] T. Ngo, P. Mendis, A. Gupta and J. Ramsay. (2007). Blast Loading and Blast Effects on Structures – An Overview EJSE Special Issue: Loading on Structures.
- [11] Zeynep Koccaz, Fatih Sutcu and Necdet Torunbalci. Architectural and Structural design for Blast Resistant Buildings.