International Research Journal of Engineering and Technology (IRJET)e-ISSN: 2395 -0056Volume: 03 Issue: 09 | Sep-2016www.irjet.netp-ISSN: 2395-0072

MEDI-RING FOR SENIOR CITIZEN

ISHWAR MALAPUR¹, DR. SIVA YELLAMPALLI², MR. C. KANAGASABAPATHI³

¹PG Scholar VLSI Design and Embedded System, VTU, VTU Extension Centre, UTL technologies LTD, Bangalore ²HOD and Principle, VLSI Design and Embedded System, VTU, VTU Extension Centre, UTL technologies LTD, Bangalore

³ Associate Professor, VLSI Design and Embedded System, VTU Extension Centre, UTL technologies LTD, Bangalore

Abstract - In India the hospitals throughout the country is not networked and the medical history of patients are not centralized because of this each and every time, whenever a patient visits the doctor he/she has to carry all the previous medical records to ensure the proper treatment. Particularly for the senior citizens it is always must to carry all the medical records to tackle the emergency situation. Presently the medical records are maintained in papers, so it is not possible for the senior citizens to always carry the set of papers, which leads to improper medication, delay in treatment or loss of lives in emergency situation. There is a huge need for a compact system which carries all the medical records.

Here we propose Medi-Ring which has NFC, memory and a controller, where the NFC technology is used for transferring the data, the memory is used to store the medical records which includes patient's details, doctor's prescription, lab reports, emergency medication and all other medical details. And controller is used to control the whole system. As the proposed Medi-Ring is wearable, compact and flexible, it can be used as a medical companion for senior citizens, especially during emergency situation.

Key Words: USB, NFC, ARM, Keil, JTAG, Embedded C...

1. INTRODUCTION

In this project we have to transfer a file, receive a file and to store in memory. Three components are required to build this model.

1.1 Transceiver module to transmit and to receive the data.

Choosing transceiver model we have two medium, wired and wireless. Wired is not preferred because of its high cost and circuit complexity. So the advantage of wireless transceivers like low cost and less area overhead made us to adopt wireless transceivers. In wireless transceiver there are multiple option like WIFI, ZigBee, Bluetooth, NRF, RF, NFC, etc. In this project NFC transceiver is used due to following requirement and advantage.

Requirements are that the patients have to transfer his report only in front of doctor avoiding long distance data communication. This will be possible only by adopting NFC, because NFC communicate within the range of 10cm. Advantage of NFC is that it is user friendly, secured data transmission, small in size and compared to other transceivers it is low cost.

In this project TRF7970A NFC module from Texas instruments is used. It works at 13.56 MHz, supports all standards of NFC, it is a low power device, operate at 2.7 to 5.5 VDC and it is easily available and easy to interface with the controller. So for prototyping we used this model. It is having SPI protocol to communicate with other devices.

1.2 SD (secured digital) card/Memory/Pen drive to store the data.

In this project it is needed to have memory to store file/ data. SD card is highly preferred due to high availability; low cost, easy interfacing with controller and it can be made communicate with SPI protocol. And depends on memory requirements here we used USB drive.

1.3 A controller to control whole operation.

In this system we do not need a high-end controller for the operation since this project includes only file transferring and receiving. This can be done by using basic controller. Here we used ARM Cortex-M3 LPC1768 controller from NXP is used for prototyping. It is 32 bit controller. It works up to 100MHz. We already have this development board, also for future enhancement we used this board. The project requires SPI and USB protocols which are used to transfer data between NFC to controller and from controller to SD card or vice versa.

1.4 Problem Definition

In India hospitals are not networked, and data is not centralized, to make this it need huge cost and manpower. In hospitals, patient details and prescriptions are maintained in paper, due to this sometime this papers lost by patient or burn by mistake.



2. Block Diagram

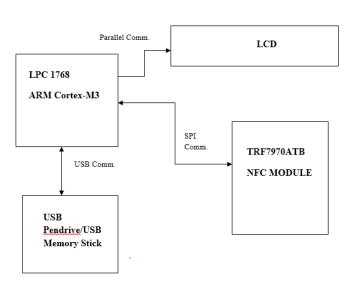


Fig -1: Block Diagram of Vehicle monitoring

As seen in the fig 1. Controller is the heart of the system and here used flash drive for strong data/files and TRF7970ATB is used for sending & receiving data or files from other NFC based devises NFC is wireless protocol.

In this system the request is made to sending or receiving a file if first date/files is read it will send to NFC module and other active NFC module is receive data. If you choose to receive data first data read by NFC module from other NFC active devise and controller will read the data from NFC module and stored in USB flash drive by using USB protocol.

In this project SPI and USB protocols are used for communication with NFC module and flash drive.

3. SYSTEM DESIGN

Design of proposed system need the three components, those are controller, NFC module and UUB flash drive, so here we choose the controller as ARM cortex-m3 LPC1768 controller from NXP, NFC module as the TRF7970ATB and Flash memory as a USB pen drive, so each component features are explained below section.

In this project the design is divided into two sections

- 1. Interfacing USB flash drive with controller
- 2. Interfacing NFC module with controller

In first one USB protocol is used to communicate with USB flash drive to controller, and second one SPI protocol is used for communicating NFC module with controller and LCD is used for testing of the design.

3.1 LPC1768 ARM Cortex-m3

Table 1 shows the feature of lpc1768 controller used in the design

Table -1: feature of ARM3controller

1	NXP ARM LPC 1768 Cortex-M3 processor working at frequencies 100MHZ
2	NXP ARM LPC 1768 Cortex-m3 worked in settled vectored interfere with controller (NVIC).
3	Up to 512kilo byte on chip streak programming memory
4	Up to 64kilo byte on chip SRAM
5	CAN2.0B consists controller with two channels
б	Its consists Two SSP controllers and FIFO and multiprotocol abilities
7	70 universally useful i/o pins with configurable resistors
8	12bit/8 channel simple/advanced converter(ADC)
9	One engine control PWM with backing for three-stage engine control

3.2 NFC module TRF7970ATB

Near field communication is based on inductivecoupling. NFC works using magnetic induction between two antennas located within each other's 'near field'.



FIGURE 2- NFC module TRF7970ATB

As in the Figure 2, one side is passive device other side is active device, communicating using Coupling. There are two modes in NFC.

1. Active Mode (device having power source)

2. Passive Mode (device don't have power source it needs active device to communicate)

3.2 USB Flash memory

There are many flash memories are available in market, so as availability and learning purpose there have two option for us, one is SD card ,other is USB memory stick/USB Pendrive.

International Research Journal of Engineering and Technology (IRJET) e-ISSN: 2395-0056 Volume: 03 Issue: 09 | Sep-2016 www.irjet.net p-ISSN: 2395-0072 IRIET

In our project we are going to use a USB Pendrive as a memory unit. Figure 1 show the USB memory stick used in the project.



Figure 3: USB memory stick/USB Pendrive.

This type of memory sticks are used for portability, also we need to test our system is writing and reading data from the USB stick, by connecting to computer.

3.2 Specification

Controller	ARM		
Size	16/32 bit		
USB Flash drive/memory			
Speed	10Mbps		
Supply voltage	5 V.		
Supply current	100μΑ		
Memory	2GB		
NFC module			
Supply voltage	2.5 to 5.5 v		
Speed	102,212,424Kbps		
Operating frequency	13.56MH.		
Requirements			
ARM Cortex M3 Lpc1768 Controller operating 10 frequency			

00MHz

5v DC

Microcontroller LPC1768-ARM 16bit USB drive/memory 2GB

NFC module TRF7970ATB LCD 16x2 Display, buzzer. Software use Keil µ-Vision4 IDE Flash magic 4.5 JTAG JTAG flash software Embedded C

4. RESULT

As show in the figure 3 final hardware prototype of the design




Fig-4 Final Hardware prototype.



Fig-5 USB host initialization.

© 2016, IRJET

Power Supply



International Research Journal of Engineering and Technology (IRJET)e-ISSN: 2395 -0056Volume: 03 Issue: 09 | Sep-2016www.irjet.netp-ISSN: 2395-0072



Fig-6 USB Host Init completed


this embedded firmware is a satisfactory prototype. The developed system is very economical because the cost of the implementation is very low. It is very helpful for the any for the patient to keep the medical files and prescription safely and this device is having good security.

ACKNOWLEDGEMENT

edical

The work presented here was supported by Mr. C. Kanagasabapathi for giving the opportunity to carry out the research work. Form VTU Extension Centre, UTL Technologies Limited, Bengaluru, for their technical support and guidance.s

Foundation



;1 CPR 661(NC) Pakaia y Tha Makaraaktra Madigal Cauncil

Marutturao

Raheja v The Maharashtra Medical Council Bombay: 1996. p. 198.

Ramanlal Trivedi v Dr. Satyanarayan a. 1996;3 CPR 24 (Guj); I (1997) CPJ 332 CCJ 690 (Guj)

i v Padode memorial Hospital and Research 000. CPJ 463 (Bhopal)

Kachiya. 2002;1 CPR 320, I (2006) CPJ 16 (NC)

- [6] Force v. M Ganeswara Rao. 1998;3 CPR 251; 1998 (1)
 CPJ 413 (AP SCDRC)
- [7] Ortiz, C. Enrique (June 2006). "An Introduction to Near-Field Communication and the Contactless Communication API". Retrieved 2008-10-24
- [8] Kasper, Timo; Dario Carluccio; Christof Paar (May 2007). "An embedded system for practical security analysis of contactless smartcards". Springer LNCS. Workshop in Information Security Theory and Practices 2007, Heraklion, Crete, Greece. 4462: 150–60
- [9] International Telecommunication Union (ITU), "Itu internet reports 2005: The internet of things, executive summary," november 2005, last visited on January 19th 2012.
- [10] J. Zou, C. Zhang, C. Dong, C. Fan, and Z. Wen, "Mobile payment based on rfid-sim card," in Computer and Information Technology (CIT), 2010 IEEE 10th International Conference on, 29 2010-july 1 2010, pp. 2052–2054
- [11] nfc-forum.org
- [12] SPI Block Guide v3.06; Motorola/Freescale/NXP; 2003.

Fig-7 NFC Module interfacing with controller

As in the Figures 4,5,6,7 are the final implementation of each component interfacings and hardware prototypes of the design. As in the Figure 4 shows the first USB host get initializing, if USB flash drive is not connected to host device it will not get initialized, once flash drive is connected it will.

Figure 7 show the interfacing between NFC module to controller, here for communication SPI protocol is used.

Finally in the result SPI communication id done with NFC module and USB Host is interfaced with USB flash drive.

5. CONCLUSIONS

Detailed overview of the project is discussed. Importance of each block and their necessity in the design system architecture is discussed. The system is developed on



[13] "USB 'A' Plug Form Factor Revision 1.0". USB Implementers Forum. 23 March 2005. p. 1. Retrieved 2012-04-04. "Body length is fully 12 mm in width by 4.5 mm in height with no deviations".

BIOGRAPHIES



ISHWAR MALAPUR is currently pursuing his M.Tech in VLSI design and embedded system from VTU Extension Centre, UTL technologies limited, Bengaluru, Done internship in UTL technologies limited, Bengaluru. He obtained his bachelor's degree in Electronics and Communication engineering from BLDEA's Dr P G Halakatti college of Engg and Technology, Vijayapur.