

Performance and Emission Test on Gasoline Engine Using Cyclohexylamine and n-Butyl alcohol Additives

Mohammed Shamim¹, C. Syed Aalam², D. Manivannan¹, R. Ravi Kumar¹, T. Dinesh Kumar¹, G. Prabagaran¹

¹ PG student, ² Assistant Professor, Department of Mechanical Engineering Annamalai University, Tamilnadu, India

.....

ABSTRACT

In this work, two oxygenated additives like Cyclohexylamine and *n*-butyl alcohol are identified for the experimental investigation by blending them to 5 ml with gasoline sole fuel. The performance and emission analysis were investigated in twin cylinder SI engine. The physical and chemical properties of the gasoline fuel with additives are tested through ASTM standards and reported. From the experimental results, it was found that brake thermal efficiency increased to 1-1.5% and NOx emission found increased in the both cases. Emissions like HC and CO reduced to 6-7% and 11-22%, respectively for addition of Cyclohexylamine and *n*-butyl alcohol.

KEYWORDS: Gasoline engine, Cyclohexylamine, *n*-butyl alcohol, Performance, Emission.

NOMENCLATURE

Additive-1	- Cyclohexylamine
Additive -2	- <i>n</i> -butyl alcohol
Rpm	- Revolution per minute
HSU	- Hatridge smoke unit
Ppm	- Parts per million
ВР	- Brake power
ВТЕ	- Brake thermal efficiency
НС	- Hydrocarbon emission
СО	-Carbon monoxide emission
NOx	- Oxides of nitrogen emission



1. INTRODUCTION

The major exhaust emissions HC, CO, NOx, SO₂, solid particles are and performance is increased by adding the suitable additives to the fuel reduced with the present technology [1]. Additives are integral part of today's fuel. Together with precisely formulated base fuel composition they contribute to efficiency and long life [2, 3]. They are chemicals, which are added in small quantities either to improve fuel performance, or to correct a deficiency as desired by the current legislation [4]. They can have surprisingly large effects even when added in little amount. Additives are blended into fuel by refineries or end users [5]. However use of metallic additives was successively discontinued mainly because of concern about the toxicity of the barium compounds in the exhaust emission. But the interest is revised freshly to verify the possible use of additives to reduce emission level [6]. Alcohol has been used as a fuel for Auto-engines since 19th century; it is not widely used because of high price. Alcohol is one of the fuel additive (Ethanol, Methanol) has certain advantage over gasoline such as better antiknock characteristics and the reduction of CO and HC emissions [7,8]. Several additives (oxygenated organic compounds) such as methanol, ethanol, tertiary butyl alcohol and methyl tertiary butyl ether are used as fuel additives [9]. While having these advantages, due to confines in technology, economic and regional considerations alcohol fuel still cannot be used extensively [10]. Since ethanol can be fermented and distilled from biomasses, it can be considered as renewable energy beneath the environmental consideration, using ethanol blended with gasoline is better than methanol because of its renewability and less toxicity [11]. In this study to improve the performance and reduce the harmful emissions like HC and CO, and Cyclohexylamine, n-butyl alcohol additives are blend with gasoline fuel in the proportion of 5ml.

2. FUEL MODIFICATION

Cyclohexylamine and n- Butyl alcohol were added with gasoline fuel with 5ml/lit and kept in a homogenizer to make proper blend of fuel and additive. The thermo-physical properties of fuel before and after addition of Cyclohexylamine and n- Butyl alcohol have tabulated in Table 2 and chemical properties have tabulated in Table 1.

Properties	Cyclohexylamine	n-Butyl alcohol
Molecular formula	$C_6H_{11}NH_2$	C4H10O
Molecular weight (g/mol)	99.177	74.12
Boiling point (°C)	134.5	117.2
Vapour pressure (mmHg at 20°C)	11	7.024

Table 1 Properties of Cyclohexylamine and n- Butyl alcohol(Source: The European Fuel Oxygenates Association, 2006)

Table 2 Physical and chemical properties of petrol, Cyclohexylamine and n- Butyl alcohol



(Source: ETA Laboratory, Chennai)

Property	Petrol	Cyclohexylamine	n-Butyl alcohol
Specific gravity	0.72	0.7437	0.7457
Kinematic viscosity	1.37	1.39	1.37
Flash point°C	-43	-11	-10
Fire point °C	-13	-10	-8
Pour point °C	-32	-15	-17
Gross calorific value (kJ/kg)	45650	45709	45797
Acidity as mg of KoH/gm	0.024	0.010	0.01
Density@ in gm/cc	0.71	0.7442	0.7437

3. EXPERIMENTAL SETUP

The experimental setup is shown in Figure 1. The level of the fuel and lubricating oil were checked before starting the engine. The eddy current dynamometer control unit panel is switched "ON' to note down the speed, load and temperature from the indicator provided in the panel board. Then the ignition switch is turned "ON" position. The fuel flowed from the fuel tank through the electronic fuel injection pump and then started the engine at no load condition. The engine was allowed to run with sole fuel at a constant speed of 2500 rpm for nearly 30 minutes to obtain steady state condition. The cooling water temperature reached 50°C. fuel consumption was measured by stop watch for one minute of fuel. In the same readings for 20%, 40%, 60%, 80% and full load were observed. After taking the required readings the ignition switch is turned "OFF" position to stop the engine and the eddy current dynamometer control unit panel was also switched "OFF".

IRJET

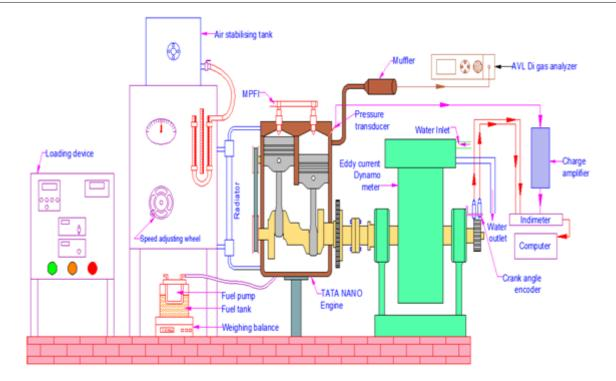


Figure 1 Experimental setup

Туре	Vertical In-line Engine with MPFI
No. of Cylinder	2
Displacement	624 cc
Bore	73.5 mm
Stroke	73.5 mm
Compression Ratio	9.5:1
Fuel	Petrol
Cycle	4-Stroke
Max. Engine output	25.74 kW @ 5250 rpm
Max. Torque	48 Nm @ 3000 rpm
Speed	2500 rpm
Orifice Diameter	20 mm
Cooling System	Water
Loading Device	Eddy current Dynamometer

Table 3 Specification of the test engine (TATA NANO)

4. RESULT AND DISCUSSION

The experimental results of the effect of fuel additives (Cyclohexylamine and *n*-Butyl alcohol) to gasoline fuel on the performance and emissions characteristics of a spark ignition engine have been presented and discussed.

4.1 PERFORMANCE CHARACTERISTICS

4.1.1 BRAKE THERMAL EFFICIENCY

Figure 2 shows the variations of BTE with brake power for various blends of gasoline with fuel additives. It is clearly seen from the graph that the gasoline fuel blended with additives gives improved performance when compared to that of sole fuel. Additive-2 along with gasoline blend shows increased brake thermal efficiency when compared with other additive. The possible reason may be due to the presence of additional oxygen present in the additive provides better combustion that results in increased brake thermal efficiency. It has shown an increase of 4% when compare to sole fuel at full condition.

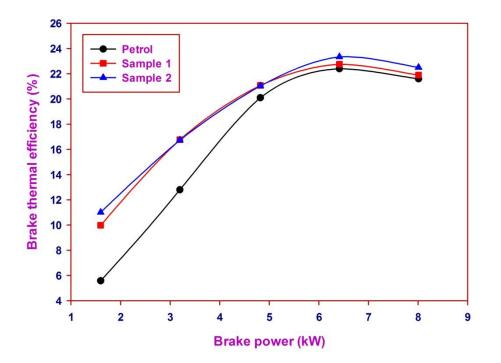


Figure 2 Variations of brake thermal efficiency with brake power

4.1.2 SPECIFIC FUEL CONSUMPTION

Figure 3 shows the variations of specific fuel consumption with brake power for various blends of gasoline fuel additives. Brake power increases, SFC decreases. Among the gasoline blends additive-2 shows lower specific fuel consumption when compare to other additives. The reason is complete combustion of the fuel achieved by oxygenated additive.

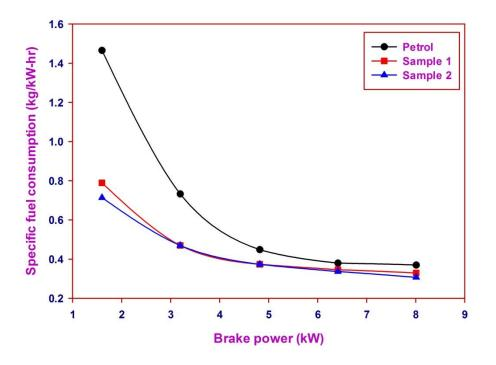


Figure 3 Variations of specific fuel consumption with brake power

4.2 EMISSION CHARACTERISTICS

4.2.1 OXIDES OF NITROGEN (NOx)

Figure 4 shows the variations for oxides of nitrogen with brake power for various blends of gasoline with fuel additives. Additive-2 shows increase in NO_x concentration when compared to that of sole fuel and other gasoline blends with additives. An increase of 10.9% was observed when compared to that of gasoline sole fuel. The increased oxygen content provides better combustion thereby in cylinder temperature is increased due to which an increased NO_x emission is observed for Cyclohexylamine additive with sole gasoline fuel.

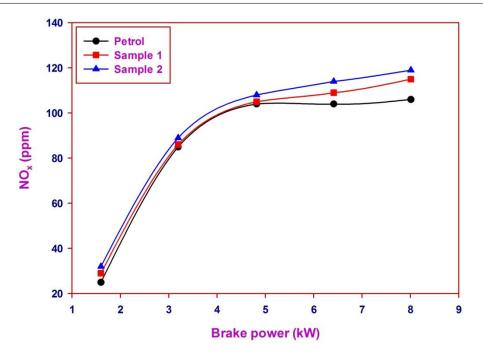
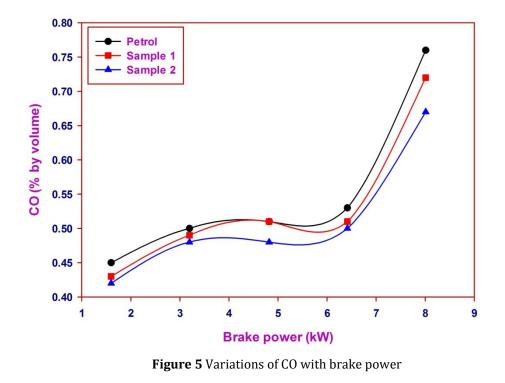


Figure 4 Variations of oxides of nitrogen with brake power

4.2.2 CARBON MONOXIDE (CO)

RJET

Figure 5 shows the variations of carbon monoxide with brake power for various gasoline blends and fuel additives. Additive-2 blend shows decreased CO emission since the availability of additional oxygen content improve the combustion process and converts CO in to CO_2 . A decrease of 11.8% was observed when compared to that of sole gasoline fuel.



4.2.3 HYDROCARBON (HC)

Figure 6 shows the variations of Hydrocarbon emission with brake power for various gasoline blends with fuel additives. Additive-2 shows decrease in HC emission when compared to that of sole gasoline fuel. The reason is due to complete combustion provided by the oxygenated additive. It has shown a decrease of 9.6% when compare to neat sole gasoline fuel.

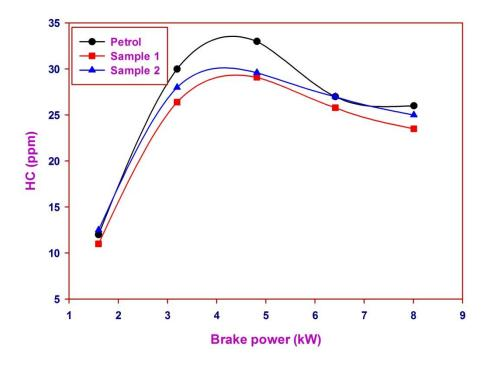


Figure 6 Variations of HC emission with brake power

CONCLUSION

The main conclusions of this study are;

- 1. The additive-2 shows increased brake thermal efficiency than that of other additives. It has shown an increase of 4% when compared to other sample and sole gasoline fuel.
- 2. The additive-2 gasoline fuel show significant reduction in CO, HC emission and increases of NO_x emission when compared to that of sole gasoline fuel.

REFERENCES

[1] Mohammed Shamim, C. Syed Aalam, D. Manivannan: Combustion and Emission Analysis of Mahua and Jujube Biodiesel Blends as Fuel in a CI Engine, International Journal of Advanced Engineering Research and Science, Volume 4, 2017, Pages 116-123.

[2] J. Bennett, Application of fuel additives for maintenance of fuel efficiency in modern vehicles, Elsevier Journal of Fuel Economy and Sustainable Road Transport, pp.199-209, 2011.

[3] Martynika Paluchowska and Lukasz Jeczmionek, Impact of the content of ETBE, EtOH and polybutylene-succinate additives on the propensity of E10 petrol to form deposits in combustion chambers, Elsevier Journal of Fuel, Vol.162, pp.34-38, 2015.

[4] Ozge D. Bozkurt, F.Meliz Tunc, Nur Baglar, Serdar Celebi, i. Dogan Gunbas, Alper Uzun, Alternative fuel additives from glycerol by etherification with isobutene: Structure-performance relationships in solid catalysts, Elsevier Journal of Fuel Processing Technology, Vol.138, pp.780-804, 2015.

[5] Egle Sendzikiene, Alfredas Rimkus, Mindaugas Melaika, Violeta Makareviciene, Saugirdas Pukalskas, Impact of biomethane gas on energy and emission characteristics of a spark ignition engine fuelled with a stoichiometric mixture at various ignition advance angles, Elsevier Journal of Fuel, Vol.162, pp.194-201, 2015.

[6] Peng Geng, Hui Zhang, Combustion and emission characteristics of a direct-injection gasoline engine using the MMT fuel additive gasoline, Elsevier Journal of Fuel, Vol.144, pp.380-387, 2015.

[7] Hazim Sharudin, Nik Rosil Abdullah, G. Najafi, Rizalman Mamat, H.H. Masjuki, Investigation of the effects of isobutanol additives on spark ignition engine fuelled with methanol-gasoline blends, Elsevier Journal of Applied Thermal Engineering, 8th December, 2016.

[8] Meisam Ahmadi Ghadikolaei, Effect of alcohol blend and fumigation on regulated and unregulated emissions of IC engines-A review, Elsevier Journal of Renewable and Sustainable Energy Reviews, Vol.57, pp.1440-1495, 2016.

[9] Amal M. Nassae, Nehal S. Ahmed, Hamdy S. Abdel-Hameed, Ahmed F.EI-Kafrawy, Synthesis and utilization of nonmetallic detergent/dispersant and antioxidant additives for lubricating engine oil, Elsevier Journal of Tribology International, Vol.93, pp.297-305, 2016.

[10] Haifeng Liu, Bin Hu, Chao Jin, Effects of different alcohols additives on solubility of hydrous ethanol/diesel fuel blends, Elsevier Journal of Fuel, Vol.184, pp.440-448, 2016.

[11] Po-Ming Yang, Kuang C. Lin, Yuan-Chung Lin, Syu-Ruel Jhang, Shang-Cyuan Chen, Elsevier Journal of Applied Thermal Engineering, Vol.100, pp.628-635, 2016.

BIOGRAPHIES



Mohammed Shamim received the B.E. degree in Mechanical Engineering from Annamalai University, Faculty of Engineering and Technology, Annamalainagar, Chidambaram, Tamil Nadu in 2013 and pursuing Masters of Engineering degree in Energy Engineering and Management from Annamalai University, Faculty of Engineering and Technology, Annamalainagar, Chidambaram, Tamil Nadu respectively.



D. Manivannan received the B.E. degree in Mechanical Engineering from Annamalai University, Faculty of Engineering and Technology, Annamalainagar, Chidambaram, Tamil Nadu in 2014 and pursuing Masters of Engineering degree in Energy Engineering and Management from Annamalai University, Faculty of Engineering and Technology, Annamalainagar, Chidambaram, Tamil Nadu respectively.



C. Syed Aalam is currently working as assistant professor in Annamalai University, Faculty of Engineering and Technology, Annamalainagar, Chidambaram, Tamil Nadu, India, with 8 years of teaching experience. He is publishing many research papers in the field of IC engines and biodiesel.



R. Ravi Kumar is pursuing Masters of Engineering from Annamalai University, Faculty of Engineering and Technology, Annamalainagar, Chidambaram, Tamil Nadu, India.





G. Prabagaran is pursuing Masters of Engineering from Annamalai University, Faculty of Engineering and Technology, Annamalainagar, Chidambaram, Tamil Nadu, India.