

WEB USAGE MINING BASED ON REQUEST DEPENDENCY GRAPH

S.Gayathri

ME - Computer Science and Engineering Department of Computer Science and Engineering Prathyusha Engineering College Tiruvallur, Tamilnadu, India.

V. R. Kavitha

Head of the Department Department of Computer Science and Engineering Prathyusha Engineering College Tiruvallur, Tamilnadu, India.

Abstract --- In the Web of Things (WoT) environment, Web movement logs contain vital information of how people participate with keen contraptions in Web servers. Web movement logs are made out of enormous HTTP asks for with data of comparing reactions. Information cleaning technique which is utilized as a part of the conventional framework is not powerful. It postures numerous specialized difficulties that rise up out of the gigantic volume and low nature of data. In this way we present the idea of Request dependency diagram (RDG) which models the reliance relationship among HTTP requests.RDG will upgrade the nature of web utilization mining and it enhances system and web server execution. Evaluation comes about because of a huge scale Real-world Web access log appears that the RDG is a valuable tool for Web usage mining.

Index terms: Request dependency graph (RDG), Web data mining, Web of Things (WoT), Web utilization mining

Introduction

Data Mining is the computational method of discovering cases in the incomprehensible data sets including Artificial Intelligence, Machine Learning, Statistics and Database Systems. It's key point being "to focus information from a data set change it into a reasonable structure for further use". At the point when all is said in done data mining is the route toward separating data from substitute perspectives and delineating it into supportive information. It by and large results in the revelation of new examples in huge sets. It encourages clients to investigate information from various sources of measurements/points of view, sort it and rundowns the connections. It can likewise be begun as sorting through information to distinguish designs and set up connections. Organizations utilize this method to change crude information into helpful data. It makes utilization of methods, for example, Artificial Intelligence, Neural Networks, and Advanced measurable devices to uncover patterns, example and connections.

This project has been deployed based on a Data Mining and the algorithm used in the project is known as Establish the Request Dependency Graph. Many technical challenges that arise from the large volume and low quality of data. The structural characteristics of the RDG based on a dataset collected from a large cellular network. The access patterns and website decomposition, and produced good results. Extract information from a data set transform it into a understandable structure for further usage. Data model to represent the historical patterns of accesses to the Web objects. The RDG model is used to describe the complex Web-browsing behavior.




Fig.1.Web browsing behavior

International Research Journal of Engineering and Technology (IRJET)e-ISSN: 2395 -0056Volume: 04 Issue: 04 | Apr -2017www.irjet.netp-ISSN: 2395-0072

Related Work

The Internet of Things (IoT) portrays the future where consistently physical articles will be associated with the web and have the capacity to distinguish themselves to different gadgets. IoT is another upset of the Internet and it will impact in countless, for example, shrewd living, savvy home, medicinal services frameworks, keen assembling, condition checking, and brilliant coordinations[1]

Late improvements in the field of inserted gadgets have prompted to brilliant things progressively populating our every day life. We characterize savvy things as carefully improved physical articles and gadgets that have correspondence abilities commitments emerge into an environment of building-pieces for the Web of Things: a worldwide and interoperable system of shrewd things on which applications can be effectively fabricated one stage nearer to overcoming any issues between the virtual and physical universes. [2]

Being in charge of the greater part of the aggregate activity volume in the Internet, HTTP is a well known subject for movement examination. From our encounters with HTTP movement investigation we distinguished various pitfalls which can render a deliberately executed review imperfect. Frequently these pitfalls can be maintained a strategic distance from effortlessly. In light of aloof activity estimations of 20.000 European private broadband clients, we evaluate the potential blunder of three issues: Nonthought of persevering or pipelined HTTP asks for, confounds between the Content-Type header field and the real substance, and befuddles between the Content-Length header and the genuine transmitted volume. We find that 60% (30%) of all HTTP asks for (bytes) are tireless (i.e., not the first in a TCP association) and 4% are pipelined. In addition, we watch a Content-Type confuse for 35% of the aggregate HTTP volume. As far Content-Length exactness our information as demonstrates a variable of no less than 3.2 a greater number of bytes announced in the HTTP header than really exchanged. [3]

Notwithstanding the Internet's wonderful development and social effect, numerous parts of the aggregate correspondence conduct of its clients are to a great extent obscure. [4] Understanding the structure and flow of the behavioral systems that interface clients with each other and with administrations over the Internet is critical to displaying the system and planning future applications. A portrayal of the properties of the behavioral systems produced by a few million clients of the Abilene (Internet2) system is presened. Basic elements of these systems offer new bits of knowledge into scaling properties of system action and methods for recognizing specific examples of activity.

As Web locales move from generally static showcases of straightforward pages to rich media applications with substantial customer side collaboration, the nature of the subsequent Web activity changes too. Understanding this change is fundamental with a specific end goal to enhance reaction time, assess storing adequacy, and outline delegate frameworks, for example, firewalls, security analyzers, and detailing/administration frameworks. But, there is a bit of comprehension of the hidden way of today's Web activity. Utilizing an informational index of genuine web movement from an all around disseminated intermediary framework, real changes are resolved in Web activity attributes. Another Web page examination calculation is displayed which is more qualified for present day Web page collaborations by gathering demands into streams and abusing the structure of the pages. Utilizing this calculation, different parts of pagelevel changes are examined to portray present day Web pages. At last, the excess of this movement is explored utilizing both conventional question level reserving and in addition content-based methodologies [6].

[7] Distinguishing client clicks from countless HTTP solicitations is the principal assignment for web use mining, which is vital for web managers and engineers. A reliance chart model is proposed to portray the convoluted web perusing conduct. In view of this model, two calculations are produced to set up the reliance chart for measured demands, and recognize client clicks by looking at their probabilities of being essential solicitations with a self-learned edge. At long last assess this strategy with a vast dataset gathered

from a genuine portable center system. The exploratory outcomes demonstrate that our technique can accomplish high precise client clicks distinguishing proof.

Web activity has developed essentially with the fame of the Web. Thus client saw inertness in recovering Web pages has expanded. Storing and prefetching at the customer side, helped by insights from the server, are endeavors at taking care of this issue. A few strategies proposed[9] to gathering assets that are probably going to be gotten to together into volumes, which are utilized to create indications custom fitted to individual applications, for example, prefetching, reserve substitution, and store approval. The hypothetical parts of ideal volume development is talked about to create productive heuristics. A gathering of extensive server logs is broke down to concentrate get to examples to develop and assess volumes. The testing method is inspected to prepare just parts of the server logs while building similarly great volumes. Accordingly, it is conceivable to foresee demands requiring little to no effort with a high level of exactness.

There have been late interests in concentrate the "objective" behind a client's Web inquiry, so that this objective can be utilized to enhance the nature of an internet searcher's outcomes. Past reviews have primarily centered on utilizing manual question log examination to distinguish Web inquiry objectives. It discloses how to mechanize this objective recognizable proof process. Initial, a human subject review's outcome is introduced that firmly shows the attainability of programmed inquiry objective recognizable proof. At that point proposed two sorts of components for the objective recognizable proof undertaking: client click conduct and stay connect conveyance. At long last, trial assessment [10] demonstrates that by joining these elements the objectives can be effectively recognized for 90% of the questions examined.

Preliminaries and Problem definition

Web activity mining can be classified into three sorts according to the areas of gained movement logs: client side, server-side, and system side traffic mining. A dynamic range of research lately has been mining the web activity at the client side and server-side. On the premise of measurable and basic properties of complete web condition, web logs at server side are investigated. There are respectably very few reviews that consider the HTTP (the standard convention fundamental the web)request for as an arrangement of related records to section the interests and the inclinations of people at the system side. In this way the issues distinguished in the current framework are

- Web activity logs are made out of enormous HTTP requests consisting of data of relating responses, postures numerous specialized difficulties that emerge from the substantial volume and low nature of information
- User goals cannot be identified which in turn delays response to web user.
- Web traffic in WoT is progressively critical for network administrators for operational purposes.

Proposed Work

In the web of things, the web user register and login into the web tracker. Then request their subject in the search tab. This corresponding URL is sent to the web tracker. The admin logins into the web tracker and collect the requested URL. The collected request is splited into primary and secondary requests. The primary requests are the root request. We also identify the number of same primary requests in order to reduce the traffic. Other requests are called as subsidiary requests. A secondary request is the successor of a primary request on the temporal dimension. Thus, the significant part of the algorithm is to distinguish the root and successor connections between the HTTP requests. With the help of these identified requests and its count, the Request dependency graph is generated. The RDG can be applied to analyze the network traffic of WoT elements which improves the response time and web server performance.

1. Data collection from browsers

Data Collection to be accomplished for analyzing the root and subsidiary requests. For this Analysis the Data must be gathered from the Browsers in view of the history. We will gather it from Chrome or different search engines. The Web client like a Web program or an installed Web application will send an underlying HTTP request for containing the URL of this page to the Web server. Reacted page substance of this underlying request for the most part contains numerous hyperlinks of the inserted objects. In the parsing of these hyperlinks, the Web customer on the gadget creates an arrangement of requests to recover inserted objects from Web servers in a multithread way

2. Identifying the Primary and Secondary Request

The Primary request for to be distinguished based on the Data we gathered from the program. The Root requests are distinguished by contrasting their probabilities of being the essential demand with a selflearned edge. We call this kind of requests as primary requests, which are the key information source to reveal devices behaviors. Other requests are defined as secondary requests. A secondary request is the successor of a primary request on the temporal dimension. So, the major part of the algorithm is to identify the predecessor and successor relationships between the HTTP requests. We can see that the number of edges increases when the look ahead window increases because more requests are treated as the secondary requests that connect to the predecessor primary requests. Probes certifiable information exhibit that our strategy can accomplish higher exactness in correlation with Data cleaning (DC) technique.

3. Graph Generation

Based on the web browsing process and basic concepts we generate dependency graph model to sketch the dynamic web browsing. The RDG is initially empty and is established through a learning process, which is summarized in Algorithm. Each sequence is made up of requests from the same device, and ordered by the accessing time. For each successor request, a directed edge is added from the current predecessor request to this request, and the weight of this edge is incremented by one. In the DG, a node represents the accessed object and the occurrence count. The RDG can be applied to analyze the network traffic of WoT elements.

4. Traffic Reduction on WoT

An extensive analysis of a large graph derived from the traffic log containing millions of requests. Several interesting characteristics of the RDG have emerged from the analysis. In particular, the graph appears to be weakly connected, decentralized, heterogeneous, and a number of its measures are governed by power laws. Our method achieves higher accuracy as compared with the widely used DC method. Browsing behavior modeling and primary requests identification are fundamentally critical for subsequent Web usage mining. Our work will enhance the quality of Web usage mining, and benefit the analysis of user behaviors and interests to improve network and Web server performance.

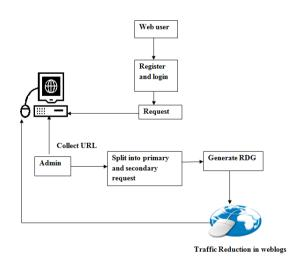


Fig. 2. The overall structure of the system *A. Algorithm*

The algorithm used here is known as Request Dependency Graph.Here requests are recognized from

the web clients. In light of the distinguishing proof of root and subsidiary request, a request dependency graph is generated. The ask for Request dependency (RDG) models the connections among HTTP requests to examine the behavioral attributes of Web movement, for example, communication structures of Web protests and perusing examples of Web customers. The RDG is at first unfilled and is set up through a learning procedure, which is abridged in this calculation. Reasonably, a coordinated connection from A to B in the diagram implies that the getting to of Web protest B is brought about by the getting to of An, i.e., B relies on upon A. The information of the calculation is an arrangement of HTTP solicitations R. Each ask for ri keeps up data including the gadget recognizable proof ui, the getting to time ti, and the URL of the got to question oi. They are sorted in climbing request of the getting to time. The yield of the calculation is the RDG G, which has an arrangement of nodes O with event numbers S and an arrangement of edges with weights W.

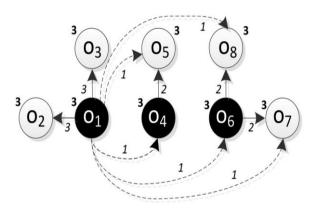


Fig.3. Example of Request Dependency Graph

Results and Discussion

In this paper, we have proposed a RDG to show the confused or complicated Web-browsing behavior in the WoT environment. We have built up a philosophy to build up the RDG by preparing the arrangement of HTTP requests. We have introduced a broad investigation of a huge graph got from the activity log containing a large number of requests. A several interesting qualities of the RDG have risen up out of the examination. In specific, the chart has all the earmarks of being pitifully associated, decentralized,

heterogeneous, and some of its measures are administered by power laws. At that point, we have demonstrated a key application, essential demands ID, in the Web use mining that can be adequately handled by the RDG. We have built up a essential requests ID calculation from enormous HTTP demands by a selflearning process in light of the graph model. Trial comes about have substantiated that our technique accomplishes higher exactness as contrasted and the generally utilized DC technique. We expect our work will improve the quality of Web usage mining, and benefit the examination of user behaviors furthermore, interests to enhance system and Web server performance.

Conclusion

Thus Request dependency graph in this project will enhance the quality of web usage mining and benefit the analysis of user behaviors and interests to improve network and web server performance. Also it achieves higher accuracy and significant for many applications like network optimization. The future work is based on finding a way to decompose and visualize the large and complex RDG built from massive traffic logs. Also exploring more applications based on the RDG.

References

[1].K. Ashton, "That 'Internet of Things' thing", RFID J., vol. 22, no. 7, pp. 97-114, 2009.

[2]. D. Guinard, "A web of things application architecture", 2011.

[3]. F. Schneider, B. Ager, G. Maier, A. Feldmann and S. Uhlig, "Pitfalls in HTTP traffic measurements and analysis" in Passive and Active Measurement, pp. 242-251, 2012, Springer.

[4]. M.R.Meiss, F.Menczer and A. Vespignani, "Structural analysis of behavioral networks from the Internet", J. Phys. A Math. Theory, vol. 41, no. 22, 2008.

[5]. P. Gill, M. Arlitt, N. Carlsson, A. Mahanti and C. Williamson, "Characterizing organizational use of webbased services: Methodology challenges observations and insights", ACM Trans. Web, vol. 5, no. 4, pp. 19, 2011.

[6]. S. Lhm and V. S. Pai, "Towards understanding modern web traffic", Proc. ACM SIGCOMM Conf. Internet Meas. Conf., pp. 295-312, 2011.

[7]. J. Liu, C. Fang and N. Ansari, "Identifying user clicks based on dependency graph", Proc. 23rd IEEE Wireless Opt. Commun. Conf., pp. 1-5, May 2014.

[8]. J. Domenech, J. A. Gil, J. Sahuquillo and A. Pont, "DDG: An efficient prefetching algorithm for current web generation", Proc. 1st IEEE Workshop Hot Topics Web Syst. Technol., pp. 1-12, Nov. 2006. [9]. R. Kumar, P. Raghavan, S. Rajagopalan and A. Tomkins, "Extracting large-scale knowledge bases from the web" in", Proc. Int. Conf. Very Large Data Bases, vol. 99, pp. 639-650, Sep. 1999.

[10]. U. Lee, Z. Liu and J. Cho, "Automatic identification of user goals in web search", Proc. 14th Int. Conf. World Wide Web ACM, pp. 391-400, 2005.