www.irjet.net

e-ISSN: 2395 -0056 p-ISSN: 2395-0072

# **Automatic Lubrication System**

### Satnam Singh<sup>1</sup>, Er. Jasvinder Singh<sup>2</sup>, Er. Gurpreet Singh<sup>3</sup>

<sup>1</sup>Student, Department of Mechanical Engineering, DIET, Kharar

<sup>2</sup>Assistant Professor, Department of Mechanical Engineering, DIET, Kharar

<sup>3</sup>Assistant Professor, Department of Mechanical Engineering, DIET, Kharar

**Abstract-** In Lubrication process lubricant is used as fluid in machining process can reduce the cutting temperature and provides the lubrication to work piece and tool .These increase the long life of the tool and good surface quality. There are many types of lubrication system is used in industry. This paper is review of Automatic Lubrication System which is used in industry. This system delivers controlled amount of lubricant to multiple location on a machine parts while the machine is working. The lubrication consists of greasing oil to different greasing points. This study involves with design and manufacturing of automatic lubrication system. This system gives safety to part and worker and it also minimize manpower required for lubrication system. Damage due to large greasing to part can be stopped. This paper also describes the parts which are used to construct of Automatic Lubrication System.

**Keywords**- Double acting pneumatic cylinder, Grease gun, Solenoid valve, Digital timer, connecting rod.

### 1. INTRODUCTION

Now a day many industry maintenance areas are decrease due to wrong lubrication. But there are the number of production machines and lubrication places that have need manual lubrication. By manual lubrication the many times the product is spoilage due to excess lubricant and large energy consumption. The manual lubrication is used in industry to done a job of maintenance operations. Due to this large amount of lubricant is wastage and decrease production. There benefit is not compare to those provided by automated lubrication system in the terms of worker safety, production rate and etc. In automated lubrication system with the help of grease guns equal amount of lubricant in done on the system. Automation lubrication system protects the bearing failure by giving the proper amount of lubricant to the machine at proper time. The automation in lubrication system the crawler system arranged in heavy machinery. The big advantage of automation is that gives safety to labour. It other benefits of this it save the energy and material, increase quality,

efficiency. It control the excess amount of lubricant to gives the final product the worker area. With many years experience in lubrication systems, Lincoln has different system solution to define these factors.

Lubricating grease is made from petroleum thick oil substance which is used as lubricant. The grease consists of oil and other lubricant that is mixed with a typically a soap, to form a semi solid. Lubricating grease contains some performance additives. Grease are a type of shear thinning fluid which define the viscosity of fluid is decreased under shear. The function of grease is that minimize the leakage as sealant. The features of grease is that posses a high initial viscosity, which depend on application of shear. The change in viscosity is called the Thixotropy. Lubricating grease is used in much industry to reduce the wear and friction between movable parts. Due to its semisolids character it act as seal thus preventing from leakage.

The main difference between the automated and manual lubrication is that in the accordance of manually applied lubricants, mechanic tend to lubricate chart. There are many advantages of automation over manual application. It is better to apply small amounts of grease at small time rather than high amounts of grease at large time. With manual application, the device is to apply as large grease as possible without causing harm due to large greasing, thereby maximize the re-lubrication times.

### 1.1 Application

- 1) Punching presses
- 2) Capstan laths
- 3) Hobbing machines
- 4) Milling machines
- 5) Shaping machines
- 6) Turing laths
- 7) Slotting machines
- 8) Spring making machines
- 9) Steel plants

Volume: 04 Issue: 04 | Apr -2017 www.irjet.net

### 1.2 Advantages

- 1) Less power consumption due to less friction
- 2) Less wear on the components
- 3) Reduce replacement costs and maintenance
- 4) Gives safety to worker
- 5) Reduce wastage of lubricant
- 6) Increased machine availability
- 7) All critical parts are lubricated according to location
- 8) Increased productivity
- 9) Reduce the downtime due to general maintenance

### 2. LITERATURE REVIEW

The automated lubrication system is play important role in lubrication where that manual lubrication cannot be done on the machine parts. After the survey on automated lubrication the right lubrication can provide new opportunities to increase profitability by reducing costs to operate machinery, improving reliability and safety, extending service interval and optimizing manpower resources.

Lincoln and SRK discuss the injecting the correct quantity of grease at proper interval is critical to bearing performance. Lincoln is creating the Lincoln grease based lubrication solution. This means now you have go to resource for advanced lubrication solution for any friction related application. This gives us a unique perspective how complex systems operate and how to optimize lubrication to achieve result that are both sufficient and cost effective. This save the time and labour as compared to manual lubrication.[1]

Muskat, M. Gulf research and development company Pittburgh, Pennsylvania and Eviger H.H. h Equal amount of lubricant is distributed on components and increasing machines availability as explain the study of lubrication. It explain the effect of pressure variation of viscosity in the lubrication of plane slider. The Reynold theory is used to calculation the lubrication properties of plane slider with the viscosities are increase directly with pressure. The friction coefficient, film thickness and lubricant flow calculated for wedge angle and pivoted slider.[2]

Bowden, F. P. Council for scientific and industrial research, East Melbourne, Australia and Tabor, on March 1947 discuss the thin metallic films. It research discuss role of thin metallic film which reduce the friction and wear between metal surface. It explain metallic film surface properties is very low coefficient of friction.[3]

Bousu Sch of Electrical Eng. & Automation, Henan Polytech. Jiaozuo, China Li Wang explain special lubrication system is required for operation and long service life of the machinery. This paper discuss the description of plan of the lubrication system, pressure and temperature measuring. [4]

p-ISSN: 2395-0072

Danilo de Jesus Oliveira et al. discuss that application of minimum quantity lubrication in grinding has dawn as alternative for reducing the heavy flow of cutting fluids, thus achieve cleaner production. He found that the effects of achieve the cleaning jet technique as a improvement of minimum quantity lubrication in grinding in sequence to minimize the use of cutting fluids were positive and also minimize wheel wear when compare to other lubrication cooling method.[5]

Evelyn George et al. realize that retention of the lubricant during sliding of mating surfaces is one of the main issue faced in components of industry and the engine efficiency is affected by frictional loss in engine linear piston ring incorporate. Good lubrication is acquire by making oil pockets on parts surface.[6]

Z. H. Nazri et al. investigate that bio based lubricant is a great potential as a equivalent for conventional lubricant in industries and the result show that constant speed, the mineral oil higher value of dynamic pressure than bio based and bio based lubricant is advantages protecting the surfaces from wear and damage.[7]

M. Shahabuddin et al. observed that friction and wear characteristics of jatropha oil based bio lubricant and investigate that the addition of 10% jatropha oil with base lubricant can be used as lubricating which help to minimize the demand of petroleum based lubricant.[8]

Muhamed Noor Harun et al. discuss the wear factor on lubrication performance and establish that wear factor is a function of lambda ratio, which is related to with femoral head size and diametral clearance.[9]

S.M. Hafis et al. observed that effects of minimum quantity lubrication on deformation of aluminium work piece on tool and investigate the load displacement nature during the steady state condition and surface finish of the product is display.[10]

Mohamad Syahmi Shahrom et al. observed the MQL and find the effects of lubrication conditions on the surface roughness and finally investigate MQL gives better surface finish as compared to wet machining and minimize the cost.[11]

Flavia Aparecida de Almeda et al. found the wear and friction nature of self mated silicon nitride pairs in lubricated ball on flat reciprocating sliding conditions use diesel fuel, soy bean biodiesel as lubricants and observed that diesel fuel has a higher coefficient frication than biodiesel and wear mechanisms is mainly mechanically overbear.[12]

© 2017, IRJET | Impact Factor value: 5.181 | ISO 9001:2008 Certified Journal | Page 895

Volume: 04 Issue: 04 | Apr -2017 www.irjet.net p-ISSN: 2395-0072

Kedare S. B. Et al. observed that effects of parameter, namely, cutting speed, feed and depth of cut on surface finish during milling operation and invest that surface finish is increased by 28% by lubrication technique.[13]

Jayaseeelan. V. Et al observed that the friction occur between tool and work piece when share with each other, then high temperature occurs between work piece and tool which leads to adherence and lubrication is used is used to minimize the temperature and friction of lubricated and un lubricated parts.[14]

S. Kolahouz et al. found minimum quantity lubrication is proper lubrication technique in machining processes, increase energy consumption, experimentally good, machining affected properties is well.[15]

### 3. CONCEPT

In programme we have to in made Automatic Lubrication System by using pneumatic cylinder and grease gun. Lincoln invent Automatic Lubrication System based hydraulic is expensive than Automatic Lubrication System which is used pneumatic cylinder.

The double acting pneumatic cylinder is attached to handle of grease gun and its other end is attached to compressor. The compressor starts at deliver pressure 3bar and it moves the handle of grease gun to lower. And second piston of grease gun is delivered the grease to needed greasing area through nozzles attached. It get actuated when handle reach to switch. The pneumatic cylinder worked oppositely due to actuation of the switch. After this grease gun get return to original position. This process is working continues along the time interval of machine

### 4. DESCRIPTION OF COMPONENT

Components are used in the system are given follows:-

Pneumatic cylinder

Grease gun

3/2 Solenoid valve

Digital Timer

Connecting rod

### 4.1 Pneumatic Cylinder:-


Double acting pneumatic cylinder consists of two ports are used alternatively as supply and exhaust ports. It also consists a permanent magnet and cushioning rings.

### 4.1.1 Specification:-

End cap made of aluminium

Piston rod is made of stainless steel

Air supply can vary from 3bar to 10bar



Picture 1: Double acting pneumatic cylinder

### 4.2 Grease Gun:-



Picture 2: Grease gun

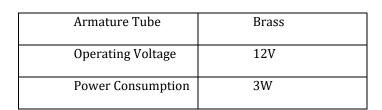
A grease gun is device which is used for lubrication. Grease gun is apply for the purpose of pumping a lubricant to some particular point. The most common styles of grease guns include the lever, pistol grip, hand grip etc. The lever style is the most economic and mostly used of the grease guns.

### 4.33/2 Solenoid Control Valve:-

Solenoid Valves are use to close or mix the liquid in pipe. A 3/2 valve has three ports and two positions and operate between two circuit. 3/2 are different function such as normally closed or opened. They usually consist of a spool inside a cylinder which is mechanically or electrically controlled. The movement of spool stop the flow, thus it controls the fluid flow.

Volume: 04 Issue: 04 | Apr -2017

www.irjet.net



nature. It is basically a time clock with an arrangement for

on or off operation at predetermine time interval.

4.4 Digital Timer:-

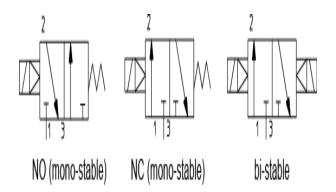
e-ISSN: 2395-0056

p-ISSN: 2395-0072



The digital timers are basically used in industry to control the operation with specified time interval of repetitive

Picture 3: 3/2 solenoid control valve



Picture 4: 3/2 solenoid control valve symbol

# **TIMER** RST MODE omron H5CX

4.3.1 Specification: -

Table -1:

ТҮРЕ	3 Port 2 Position		
Body Material	Aluminium		
0	40 5 00 1		
Operating	-10 To 80 degree		
Temperature	Celsius		
Coil Insulation and	F Class,IP65		
Protection Class			
Seal Material	NBR(Buna N)		
Plunger & Spring	Stainless Steel		

Picture 5: Digital timer

### 4.5 Connecting Rod:-

In reciprocating engine connecting rod attached the piston to crankshaft. It transmits the motion and force between a piston and crank.

Volume: 04 Issue: 04 | Apr -2017

www.irjet.net



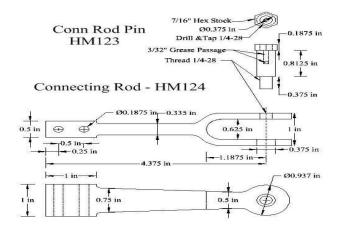
icture 6: Connecting rod

### 4.5.1 Specification:-

### 1) The material of rod

Con-Rod Material	σ <sub>yield</sub> [MPa] Ave.	σ <sub>tensile</sub> [MPa] Ave.	Sertlik [HRB] Ave.	% ε strain Ave.	S <sub>e fatigue limit</sub> [MPa] Ave.
C70S6 (pearlite)	560	850	280	10	428,4
C70S6 (bainite)	590	920	278	10	463,68
C70S6 (martenzite)	892	1100	352	6	554,4
C70S6 (tempered martenzite)	612	900	310	9	453,6
FRACTIM	540	810	300	12	433,44
70MnSV4	570	860	255	11	408,24

### 2) Design of rod



Picture 7: Connecting rod

### 5. CONCLUSION

After the study of Automatic Lubrication System it concluded that the wastage of lubricant is reduced by control system optimization that a right amount of lubricant at right point. It reduce the man power consumption required for the lubricating the different grease point, maintenance costs and cost on wastage. It

increases the production of the component and reduce time consumption This system gives the safety to worker and tool. The loss of grease is comparative less than manual greasing.

e-ISSN: 2395-0056

p-ISSN: 2395-0072

### REFERENCES

- [1] Lincoln and SRK "injecting the quantity of grease at proper interval"
- [2] Muskat, M. Gulf research and development company, Pittsburgh, Pennsylvania and Evinger, H.H. Effect of the pressure variation of viscosity on the lubrication
- [3] Bowden, F.P. Council for Scientific and Industrial Research, East Melbourne, Australia and Tabor, D on March 1947- The Lubrication by Thin Metallic Films and the Action of Bearing Metals
- [4] Bousu sch of Electr. Eng. And Automation, Henan Polytech. Univ., Jiaozou, China Li Wang the structure planning of the lubrication system, online monitoring of pressure and temperature.
- [5] Danilo de Jesus Oliveria, Luiz Gustavo Guermandia, "Improving MQL in CBN grinding using compressed air wheel cleaning", Journal of Materials Eng. 41 (2012) 1743-1749
- [6] Evelyn George et al., "retention of lubrication during sliding of mating surfaces"
- [7] Z.H. Nazria, M.Z.M., Rodya, Mond Fadzli Bin Abdollah, "Elastohyrodynamics Lubrication for Bio Based Lubricants" Elsevier Procedia Engineering 68 (2013)
- [8] M. Shahabuddin, H.H. Masjuki, M.A. Kalam, "Experimental investigation into tribological characteristics of biolubricant formulated from jatropha oil"5th BSME International Conference on Thermal Eng., Proceda Eng. (2013)
- [9] Mohamad Noor Harun, Zhongmin Jinb, Ardiyansyah Syhroma, "Influence of Lubrication Performance on Wear Factor in Metal on Metal Hip Joint Replacement using Numerical Ananylise" the Malaysian International TrIboloy conference 2013
- [10] S.M. Hafisa, Anila Rahayu, "Minimum quantity lubrication in cold work drawing process: Effects on forming load and surface roughness", Elsevier Proceda Eng. (2013)
- [11] Mohamad Syahmi Shahron, "Taguchi Method Approach on effect of lubrication condition on surface roughness in milling operation", Elsevier Procadia Engineering (2013)

© 2017, IRJET | Impact Factor value: 5.181 | ISO 9001:2008 Certified Journal | Page 898

IRIET Volume: 04 Issue: 04 | Apr -2017

www.irjet.net

p-ISSN: 2395-0072

[12] Flavia Aparecida de Almeida, "Wear snd friction behaviour of Si3N4 ceramics under diesel and biodiesel and biodiesel lubrication", journal of material research and technology, jmater res technol. (2013)

[13] Kedare S.B. 1, Borse D.R., 2 and Shahane P.T., "Effect of MQL on surface roughness of mild steel of 15HRC on universal milling machine" 3rd International Conference on Materials processing and characterization (ICMPC 2014), Elsevier Procedia materials science (2014)

[14] Jayaseelan. V1, Kalaichelvan.K2, Vijay ananth, "Lubrication effect of friction factor of AA6063 in forward extrusion process", GLOBAL CONGRESS ON MANUFACTURING AND MANAGEMENT, GCMM 2014

[15] S.Kohladouz, M.Hadi, "Investigation of surface integrity in high speed milling quantity lubricant lubricant aluminide under dry and minimum quantity lubricant conditions", Elsevier.

### **Author profile:**



Satnam Singh started pursuing B.Tech in 2014 in Mechanical Engineering Department at Doaba Institute of Engineering and Technology (DIET), Kharar Distt- Mohali.



Jasvinder Singh received the M.Tech degree in mechanical Engineering from Rayat Bahra University in 2016. He is working as assistant professor and in Mechanical Engineering department at DIET, Kharar, distt-Mohali.



Gurpreet Singh received the M.Tech degree in Production Engineering from Punjab Technical University in 2016. He is working as assistant professor and in Mechanical Engineering department at DIET, Kharar, distt- Mohali.