International Research Journal of Engineering and Technology (IRJET) e-ISSN: 2395-0056

Volume: 04 Issue: 05 | May -201

www.irjet.net

p-ISSN: 2395-0072

A RAPID BENEFICIAL OUTLIER DESTRUCTION WITH PRE-DENOISING USING NAIVE BAYESIAN **FILTER**

B.Kavipriya¹, R.Kavitha²

¹II-M.E-CSE-Parisutham Institute of Technology & Science, Thanjavur. ²Professor-Parisutham Institute of Technology & Science, Thanjavur.

Abstract: The special case recognizable proof issue for component system is figured as a rot issue with low rank and insufficient matrices, and furthermore recast as a semi-unequivocal programming problem. A speedy count is displayed to handle the resulting issue while keeping the course of action cross section structure and it can remarkably diminish the computational cost over the standard inside point method. The computational weight is additionally reduced by suitable improvement of subsets of the rough data without slighting low rank property of the included matrix. The proposed methodology can make remedy acknowledgment of inconsistencies if there ought to emerge an event of no or little clatter in yield observations.in case of basic uproar, a novel approach in perspective of under-analyzing with averaging is made to denies while holding the saliency of outliers, and so filtered data enables viably exemption area with the proposed procedure while the current isolating strategy can give much better parameter estimation differentiated and that in light of the unrefined data.

Index terms: Denoising, interior point methods ,low rank matrix, matrixdecomposition, outlier detection, semi definite programming(SDP), sparsity, system identification.

I.INTRODUCTION

Information mining (the examination venture of the "Learning Discovery in Databases" process, or KDD), an interdisciplinary subfield of software engineering is the computational procedure of finding examples in vast datasets including techniques at the intersection. Artificial intelligence, machine learning, measurements, and database frameworks. The general objective of the information mining procedure is to remove. data from an informational index and change it into a reasonable structure for further use. For case, the information mining step may distinguish different gatherings in the information, which can then be utilized to get more exact expectation comes about by a choice emotionally supportive network. Neither the information gathering, do information arrangement, nor result translation and revealing are a piece of the information mining step, yet have a place with the general KDD handle as extra steps. The Knowledge

Discovery in Databases (KDD) process is normally characterized with the stages:

- **Data Mining**
- Interpretation/evaluation
- Data understanding
- Data preparation
- Modeling
- **Evaluation**
- Deployment

A streamlined procedure, for example, pre-preparing, information mining, and results approval.

OUTLIER

Information mining is picking up significance in our everyday applications because of the expansion in utilization of information in huge volumes this prompts to build the span of capacity repository. This highlight pulls in different learning calculations to ensure that the information to be extricated ought to be with no kind of deviations from at first put away information in the warehouse[1].

II.HAMPEL OUTLIER DETECTION (HOD)

A Hampel Outlier Detection is an intellectual guide inside which the relations between the components (e.g. ideas, occasions, extend assets) of a "mental scene" can be utilized to process the "quality of effect" of these elements. They may take a gander at first become flushed like Hasse graphs however they are most certainly not. Spread sheets or tables are utilized to delineate into networks for further computation. Examples In business FCMs can be utilized for item arranging, In financial aspects, FCMs bolster the utilization of amusement hypothesis in more mind boggling settings and so on.. Mappers - a global online group for the investigation and the representation of Hampel Outlier Detections offer support for beginning with FCM and furthermore give a MS-Excel based apparatus that can check and examinations FCMs.

HAMPEL FILTER

The Hampel channel has a place with the class of choice based coordinates talked about in the book by Astola and Kuosmanen, who watch that the fundamental thought has been reexamined again and again. Note that k is the yield of the standard focus channel, so the Hampel channel decreases to the standard focus channel when t = 0. which contains four segments: a piecewise-arrange "walk and-

ISO 9001:2008 Certified Journal © 2017, IRJET **Impact Factor value: 5.181** Page 769

International Research Journal of Engineering and Technology (IRJET) e-ISSN: 2395-0056

Volume: 04 Issue: 05 | May -201

incline" flag appeared as the reduce strong line in the plot,

zero-mean Gaussian establishment disturbance standard

deviation $\sigma = 0.1$ undermining the hidden 240 purposes

behind the movement, a sinusoidal section with period 29

and sufficiency 0.3, showing up from k = 100 to k = 420,

and isolates spikes showing up at changed center interests.

www.irjet.net

genuine applications, for example, interruption or charge card extortion discovery require a successful and proficient structure to recognize digressed information instances[7]. In this paper, we propose a web based oversampling vital part investigation (osPCA) calculation to address this issue, and we go for recognizing the nearness of anomalies from a lot of information by means of a web based refreshing strategy.

p-ISSN: 2395-0072

ANOMALY DETECTION FOR DISCRETE FOR SEQUENCES:A SURVEY

This study endeavours to give an exhaustive and organized review of the current research for the issue of recognizing inconsistencies in discrete/typical sequences[6].hese issue definitions are: 1) distinguishing odd arrangements regarding a database of ordinary groupings; 2) recognizing an abnormal subsequence inside a long succession; and 3) recognizing an example in an arrangement whose recurrence of event is irregular.

Observation from this paper

In this review, three diverse issue plans that are pertinent in fluctuated application spaces. We take note of that these three plans are not comprehensive and the oddity identification issue may be figured in different ways likewise, however the greater part of the current work can be secured under the three details talked about here. SVDD-BASED OUTLIER DETECTION ON UNCERTAIN DATA

Exception location is a vital issue that has been considered inside different research ranges and application spaces. The proposed approach works in two stages. In the initial step, a pseudo-preparing set is created by appointing a certainty score to each info case, which shows the probability of an illustration tending typical class. In the second step, the created certainty score is joined into the bolster vector information depiction preparing stage to build a worldwide.

Discernment from this paper

Anomaly location on unverifiable information is testing and requesting, because of the expansion in applications, for example, misrepresentation recognition. This paper has proposed a SVDD-construct approach for anomaly location with respect to dubious data. Substantial tests have shown that our proposed approach performs superior to the GMM, SVDD, and DI-SVDD models as far as execution and affectability to commotion contained in the information.

ANOMALY DETECTION VIA ONLINE DETECTION PRINCIPAL COMPONENT ANALYSIS

Abnormality identification has been a vital research subject in information mining and machine learning. Some

Discernment from this paper

An online peculiarity discovery technique in light of oversample PCA. We demonstrated that the osPCA with LOO procedure will open up the impact of exceptions, and in this manner we can effectively utilize the variety of the predominant important bearing to recognize the nearness of uncommon however strange information.

III.OVERVIEW OF EXISTING SYSTEM

• Kernel K implies bunching

K implies bunching has demonstrated excessively powerful in both time and space many-sided quality of calculation, however bit component ought to be consolidated with k intends to segment the higher dimensional informational collection into a lower dimension[9].

• Kernel LOF-Based Method

To adapt to datasets with fluctuating densities, a neighbourhood thickness based technique to figure probability values for each information. Propelled by the (Likelihood Outlier Factor) LOF calculation, the fundamental thought is to look at the relative separation of an indicate its nearby neighbours in highlight space.

DISADVANTAGES OF EXISTING SYSTEM

- Suffers to solve in lower dimensional data set
- Use distributed and approximate versions of kernel kmeans to handle large datasets
- Need to compute and store n x n kernel matrix
- False alarm rate is high compare to proposed method OVERVIEW OF PROPOSED SYSTEM
- Instinctive Hampel Outlier Detection ping

HOD is the expansion of Hampel Outlier Detection (FCM) utilizes actualities, selectors and settles on the choice to anticipate the outcome, at first few examples are to be prepared to the framework in the wake of taking in the realities and all selector mixes the framework begin perform naturally to foresee the further results[7],the participation estimation of information.

Web based gushing information preparing

A novel approach of web based gushing enhances the framework to identify the anomaly powerfully. The odds of events of exception is high at run time it is important to maintain a strategic distance from such defects.

International Research Journal of Engineering and Technology (IRJET) e-ISSN: 2395 -0056

Volume: 04 Issue: 05 | May -201

www.irjet.net

ADVANTAGES OF PROPOSED SYSTEM

- Reduces the Time and space complexity
- Solves lower dimensional data set by composing higher dimensional data set.
- Supports online process of streaming environments.

IV. SOFTWARE ENVIRONMENTMATLAB

MATLAB (grid research center) is a multi-worldview numerical figuring condition and fourth-era programming dialect. Created by Math Works, MATLAB permits lattice controls, plotting of capacities and information, usage of calculations, making of UIs, and interfacing with projects written in different dialects, including C,C++, Java, Fortran and Python. In 2004, MATLAB had around one million clients crosswise over industry and the scholarly community.

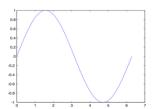


Fig.1. Waveform of Sine Function

```
[X,Y] = meshgrid(-10:0.25:10,-10:0.25:10);
f = sinc(sqrt((X/pi).^2+(Y/pi).^2));
mesh(X,Y,f);
axis([-10 10 -10 10 -0.3 1])
xlabel('{\bfx}')
ylabel('{\bfx}')
zlabel('{\bfx}')
bridden off
```

This code produces a **wireframe** 3D plot of the twodimensional unnormalized sinc function

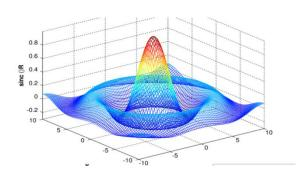


Fig.2. 3d Waveform of unnormalized sinc function

FILTERING THE DATA IN MATLAB

Different MATLAB IEEE capacities help you work with distinction conditions and channels to shape the varieties in the crude information. Sift information to smooth through high-recurrence variances or evacuate intermittent patterns of a particular recurrence.

Filter Function

The capacity y = filter(b,a,x) makes separated information y by preparing the information in vector x with the channel depicted by vectors an and b.

p-ISSN: 2395-0072

• Filtering Data

The sifted information, spoke to by the strong line in the plot, is the 4-hour moving normal of the check information. The first information is spoken to by the dashed line.

Discrete Filter

This illustration demonstrates to utilize the discrete channel to shape information by applying an exchange capacity to an information flag. Contingent upon your goals, the exchange work you pick may modify both the sufficiency and the period of the varieties in the information at various frequencies to create either a smoother or a rougher yield.

GUIDE provides several templates that you can modify to create your own GUIs. The templates are fully functional GUIs; they are already programmed. You can access the templates in two ways:

- From the MATLAB tool stip, on the **HOME** tab, in the **FILE** section, select **New > Graphical User Interface**
- If the Layout Editor is already open, select File > New.

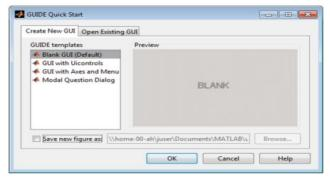


Fig.3.GUIDE Quick Sort dialogue box

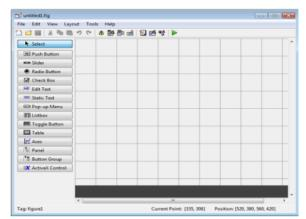


Fig.4.GUI template in Layout Editor

Volume: 04 Issue: 05 | May -201

www.irjet.net

G2 G1 O1

Fig.5.point outlier



Fig.6.GUI with UI controls

FILTERING ALGORITHM

The thought behind sifting calculations is that it may be simpler to watch that a content position does not coordinate an example string that to confirm that it does. Sifting calculations channel through bits of the content that can't in any way, shape or form contain a match, and, in the meantime, discover positions that can coordinate. These potential match positions then should be checked with another calculation like for instance the bit-parallel calculation of Myers (BPM).

Sifting calculations are exceptionally delicate to the mistake level $\alpha := k/m$ since this ordinarily influences the measure of content that can be disposed of from further thought. (m = design length, k = mistakes.) If a large portion of the content must be confirmed, the extra separating strides are an overhead contrasted with the technique of simply checking the example in any case.

ADABOOST

AdaBoost, another way to say "Versatile Boosting", is a machine learning meta-calculation detailed by Yoav Freund and Robert Schapire who won the Gödel Prize in 2003 for their work. It can be utilized as a part of conjunction with numerous different sorts of learning calculations to enhance their execution. The yield of the other learning calculations ('powerless learners') is joined into a weighted total that speaks to the last yield of the supported classifier. AdaBoost is versatile as in ensuing feeble learners are changed for those examples

misclassified by past classifiers. AdaBoost is delicate to boisterous information and exceptions.

Modal question dialog

The modal question dialog template displayed in the Layout Editor is shown in the following figure.



e-ISSN: 2395 -0056

p-ISSN: 2395-0072

Fig.7.Model question dialog template g the GUI displays the dialog box shown in the

Running the GUI displays the dialog box shown in the following figure:

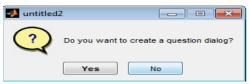


Fig.8.GUI displaying the dialog

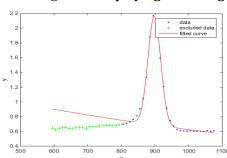


Fig.9.Exclude data from group

Exclude Data by Distance from the Model: It can be useful to exclude outliers by distance from the model, using standard deviations. Create a baseline sinusoidal signal:

$$X data = (0:0.1:2*pi)'; y0 = sin(xdata);$$

Add noise to the signal with non-constant variance: Fit the noisy data with a baseline sinusoidal model: f = fit type('a*sin(b*x)');

fit1 = fit(xdata,ydata,f,'StartPoint',[1 1]);

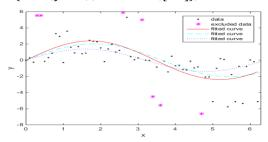


Fig.10.Exclude data by distance from group

© 2017, IRJET

Volume: 04 Issue: 05 | May -201 www.irjet.net

V.SYSTEM IMPLEMENTATION

MODULE DESCRIPTION

- Data Structure Design.
- Filtering Data Fields.
- Memberships function of data processing for outlier detection.
- Identification of outlier

DATA STRUCTURE DESIGN

A data structure is a particular way of organizing data in a computer so that it can be used efficiently. Different kinds of data structures are suited to different kinds of applications, and some are highly specialized to specific tasks. The medical diagnosis application domain is taken into consideration for detecting outlier thus medical data base scheme is designed with various parameters of patient.

FILTERING DATA FIELDS

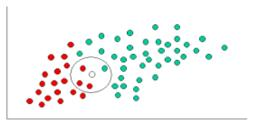
A data filter is a group of criteria that segments a subscriber list or data extension. The data filter segmentation is based on subscriber attribute values or measures you create from behavioral data. Data filters provide far more sophisticated list segmentation than was previously available with the groups feature.

MEMBERSHIPS FUNCTION OF DATA PROCESSING FOR OUTLIER DETECTION

The membership function of a fuzzy set is a generalization of the indicator function in classical sets. In fuzzy logic, it represents the degree of truth as an extension of valuation. Degrees of truth are often confused with probabilities, although they are conceptually distinct, because fuzzy truth represents membership in vaguely defined sets, not likelihood of some event or condition.

IDENTIFICATION OF OUTLIER

An outlier is a measurement that appears to be much different from neighbouring observations. The data's which is deviates far among other normal data fields is labeled as an outlier, the marked outlier is then examined by verify its member ship value. From the grouped cluster of normal and abnormal data fields (outliers) HOD is learned the entire cluster group and predict the possible outliers.



p-ISSN: 2395-0072

Fig.11.identification of outlier

VI.RESULTS AND DISCUSSION

In our past work, Bo Liu et al have managed the method perceiving special case in standard strategy, ordinary data was used to build up a model and the data which does not fit in that model would be managed as an irregularity. However the average data gets distorted due to manual misstep, structure bungle or distinctive sorts of oversight .HOD help to foresee the exemption by differentiating the normal data and the neighbor data and use an overall classifier to assemble the common data and irregularity data.

VII.CONCLUSION AND FUTURE WORK

The proposed procedure for HOD is the new model of peculiarity area. It works actually and predicts the data addresses subjectively. HOD will portray unpredicted data challenge precisely by take a gander at the realities and selectors blends to envision the flawed data marks. At initial couple of illustrations are set up to the structure. In the wake of setting up the system starts taking in the data objects. The proposed work focuses on online spilling condition educational list, involving distinctive consistent applications and the issue of imperfect data checking on component change of instructive gathering. The HOD keep tracks the data fields continuously to perceive the occasions of special case at the run time.

REFERENCES

- [1] Angiulli F, FassettiF.'Dolphin: An efficient algorithm for mining distance-based outliers in very large datasets' .ACM Trans. Knowl. Discov. Data, vol. 3, no. 4, pp. 1–57.
- [2] Breunig M M, Kriegel H P, Ng R T, Sander J.(2000) 'LOF: Identifying density-based local outliers'. Proc. ACM SIGMOD Int. Conf. Manage. Data.New York, NY, USA.pp.93–104.
- [3] Bernard Van Cutsem and Isak Gath.(1993) ,'Detection of outliers and robust estimation using fuzzy clustering'. Computational Statistics & Data Analysis.

International Research Journal of Engineering and Technology (IRJET) e-ISSN: 2395 -0056

[4] Bhaduri K, Matthews B L, Giannella C.(2011),'Algorithms for speeding up distance-based outlier detection'. Proc. ACM SIGKDD Int. Conf. KDD,New York, NY, USA, pp. 859–867.

- [5] Chen F, Lu C T, Boedihardjo A P.(2010), 'GLS-SOD: A generalized local statistical approach for spatial outlier detection'.Proc. ACM SIGKDD Int. Conf. KDD, New York, NY, USA, pp. 1069–1078.
- [6] Chandola V, Banerjee A, Kumar V.(2009), 'Anomaly detection: A survey'. ACM CSUR, vol. 41, no. 3, Article 15.
- [7] Eskin E.(2009),'Anomaly detection over noisy data using learned probability distributions'. Proc. ICML, San Francisco, CA, USA, pp. 255–262.
- [8] Elpiniki I. Papageorgiou Member IEEE, and Dimitris , Jakovidis K. (2013), 'Intuitionistic Hampel Outlier Detections'. IEEE Transaction on Fuzzy systems, vol. 21, No. 2.
- [9] Ghoting A, Parthasarathy S, Otey M E.(2008), 'Fast mining of distance-based outliers in high-dimensional datasets'. Data Min.Knowl.Discov,vol. 16, no. 3, pp. 349–364.
- [10] Hido S, Tsuboi Y, Kashima H, Sugiyama M, Kanamori T. (2011), Statistical outlier detection using direct density ratio.