IRIET Volume: 04 Issue: 05 | May -2017 www.irjet.net

p-ISSN: 2395-0072

MULTIMODEL BIOMETRICS ON HUMAN DISTINGUISHING PROOF UTILIZING ONGOING SIFTING COMPUTATION

S.Anusuya¹, P.Jesu Jayarin²

S.Anusuya, Student, Jeppiaar Engineering College.

P.Jesu Jayarin, Associate Professor, Jeppiaar engineering College

Abstract - The Authentication framework utilizing Gait, Facial, Palm and voice acknowledgment on biometric elements is utilized to give a secret word free and physical gadget free validation. It keeps away from the bedlam because of the accessible frameworks of validation like passwords, card check which can are effortlessly be fashioned and hacked by the aggressors. The proposed framework takes the benefit of the human's one of a kind personality that is given by the biometric highlight of each person. The framework guarantees to give secure get to just to the legitimate clients without requiring them to recollect their check subtle elements or convey anything in abundance. It gives a dynamic and quick calculation for approving the clients from their innate normal qualities. The usage incorporates recording the step highlight of a man, which depicts his/her strolling style and the qualities removed from them is extraordinary for every one of the people. The step highlight joined with other remarkable components of people like palm print and facial elements will give powerful and difficult to manufacture secure validation framework. The other key element in this usage is, all the procedure is finished with the assistance of only three cameras and it is finished by picture handling innovation. The execution does not require any exceptional hardware thus it is much financially savvy. The usage utilizes calculation which is dynamic, quick and plays out the proposed assignment adequately.

 $\label{lem:condition} \textbf{Key Words:} \textbf{Image Processing}(\,\textbf{MATLAB}), \textbf{HMM,} \textbf{Eigen vector algorithm.}$

1.INTRODUCTION

This Biometric identifiers are measurable characteristics used to label and describe the individuality of the user. The biometrics are Gait Scan, Palm Scan, Face detection and voice recognition. In banking, the customer used for locker only on password or card verification. In case the customer forget the password or card that time the problem will be occured. These system considered the biometrics are identified the user while matching their gait, face, palm and voice matching. Even they can not match that any one biometric they will not accept the valid user they called as invalid user.

The major efforts for all the identification are concentrated on, (1). Increased performance in automatic verification system which includes segmentation and matching. (2). To get a higher accuracy multiple source of detection are used.

The system checks the person's match with all the four parameters of biometrics instead of checking just a single parameters. Even if a single parameter is not matching the user will be said to be an invalid user. The combination of all the four parameters overcomes the drawbacks of each other and makes the system works efficiently.

The user detect the four different parameters using the biometric for identifying the valid user. These techniques is very efficient for applying in an technology and they are easily identified the user.

The user detect the four different parameters using the biometric for identifying the valid user. These techniques is very efficient for applying in an technology and they are easily identified the user.

- Gait Detection
- > Palm Detection
- > Face Detection
- Voice Recognition

The various biometric features that are currently used for authentication are fingerprint scanning, retinal scanning, DNA scanning and so on but the disadvantage in all of these is that none of these methods has provided any complete solution of the security from the intruders.

2.TECHNIQUES OF USER DETECTION

2.1.Gait Detection

Each individual has a unique way of walking. The gait cycle formed by the motion of the head the swing distance of each hand, lift of the foot for each step, the distance between the feet and the height of the person are various features that need to be included in a gait scan.

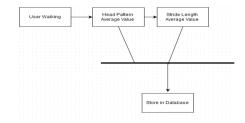


Fig - 1: Gait Detection

Volume: 04 Issue: 05 | May -2017 www.irjet.net p-ISSN: 2395-0072

The same pattern is repeated continuously in the process of walking. The various data collected during a cycle is fed into the data base. The features like wave forms of the head movement, height and the distance between the feet at the end of a cycle are taken into consideration.

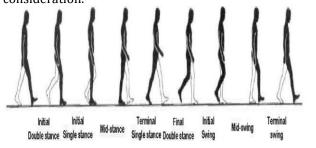


Fig- 2: Different stages of a gait cycle

Gait Priority = Matching of (Head Swing + Foot Distance + Height of the person).

Separate wave pattern is formed for each parameter during the gait scan, so that filtering is carried out at all stages of comparison. There is no specific starting point for the wave pattern and it may start at different positions.

The list of matching based on the image from the cameras is shown in the Table I and Table II, the values given in the input and ouput are for examples.

Table - I: INPUT TO THE GAIT PHASE

Height	Distance Between Foots	Head Swing
6 ft	46	76

Table - II: OUTPUT OF THE GAIT PHASE

Height	Distance Between Foots	Head Swing
6ft	43	84

The Table I shows the input taken from the camera as the user enters inside the system and the table II shows the output match that are nearly matching them.

2.2. Palm Detection

The Palm Scan is done as a second stage in detection of the user. In this stage the user's identical palm features are taken and then stored in the database. The identical features of the user are extracted from the palm of the user by taking a single snapshot of the palm. After taking the snapshot, the features of the palm is taken in consideration. It is done by eigen palm detection methodology.

e-ISSN: 2395-0056



Fig - 3: Taking the snapshot of palm of a person

The inner surface of our palm usually contains principal lines, wrinkles and ridges. Palm print scanning consists of palm print scan in which palm print image of an individual is collected. This is done by using a flat palm scanner device in which a wooden strip marks the position on which the crossing of index and thumb finger has to be placed so that all palm prints will be aligned from left to right.

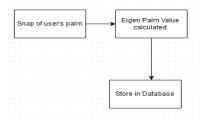


Fig - 4: Palm Detection

2.3 Face Detection

Face Scan is done as a third stage in recognition of the client. In this stage the client's indistinguishable face elements are taken and after that put away in the database. The indistinguishable components of the client are extricated from the substance of the client by taking a solitary depiction of the face. In the wake of taking the preview the components of the face are mulled over. It is finished by eigen confront location strategy.

Initial a standard picture of a person amid biometric enlistment handle utilizing an advanced picture caught by still camera or a live video sustain is put away. At that point amid every validation session the right now caught picture of

www.irjet.net p-ISSN: 2395-0072

e-ISSN: 2395-0056

Volume: 04 Issue: 05 | May -2017

the individual is contrast and the put away gauge picture. At that point design coordinating calculations are utilized to figure out whether there is a usable head accessible in that picture.

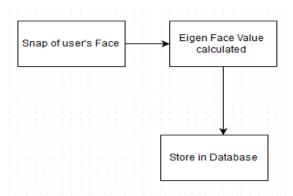


Fig - 5: Face Detection

After identification of the face, it is "standardized" i.e., the face is taken out from the foundation to make up for look, posture, lighting and size. At that point a few estimations, for example, remove between the nose and eyes and jaw are ascertained. At that point the numerical portrayal of the face known as eigenface is built up utilizing the general facial shape and the estimations done before.

Eigenfaces are the vectors created by performing particular esteem deterioration on an arrangement of preparing countenances. Each of these vectors, when modified into a 2d picture tends to highlight certain qualities. The eigenface is then put away as a format or as a diagram in a storehouse like a database.

2.3 Voice Recognition

In confirmation mode, the framework checks a man's personality by contrasting the as of now caught biometric include and that of the individual biometric highlight that is being put away. Such passwords are anything but difficult to break by savage compel assaults or by speculating. The Hidden Markov Model is an arbitrary likelihood dispersion prepare with a fundamental irregular process that is covered up. Be that as it may, must be seen by another arrangement of arbitrary process. The voice is perceived utilizing Hidden Markov Model [2].

The pre handling is done to change the information discourse into advanced frame that can be perceived by the recogniser. Next stride is the element extraction from which the parameters that can be processed are extricated. Next stride is the model era. Here for model extraction. Shrouded Markov Model is being utilized. Well is a framework containing hubs of shrouded states. Next is the example classifier. It perceives the specimens on the premise of irregular properties of the word [2].

3.ARCHITECTURE DESIGN

A model of the framework to be produced is clarified with the assistance of the beneath design. This uses stride as the essential test in which the walk design for the approaching client is created. Once the stride test is done the rundown of clients with comparative step examples is taken. As the second stage confront output is done trailed by palm examine lastly the voice acknowledgment is finished then outcome is checked with the information of the clients shortlisted from the walk test. This lessens the frauds of copying the fingerprints.

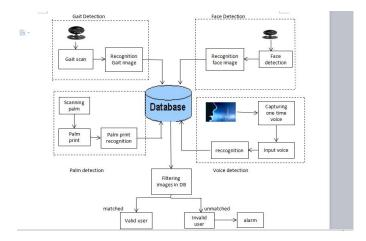


Fig - 6: The Proposed Architecture

The walk filter engineering has two arrangement of cameras for front and back perspectives of the framework. The different elements are caught from both the cameras and the investigation will be performed in light of correlation with the pictures put away in the database and the picture caught from the relating cameras.

4. USER REGISTRATION

Initially, when the user comes for the first time,he/she is made to register into the system. The process includes gait registration, face registration, palm registeration and finally voice registration. The user has to register into all these scans along with his personal details like his/her name, mobile number, DOB, address, etc. Now the system is ready with all the user details and stored into the database.

For the gait registration the user has to walk in his/her normal walking style for the stipulated distance in a particular place or a specific chamber. That place has optimal lighting required for the process and has a plain background.

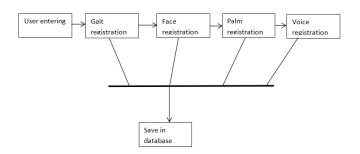


Fig- 7: User Registration

For voice registration the user has ti speak in normal style for storing the voice in the database. Finally the palm print image of the user is taken and in a similar manner where the images are taken and stored in serial order. The images of the face and palm are taken in an optimal lighting environment.

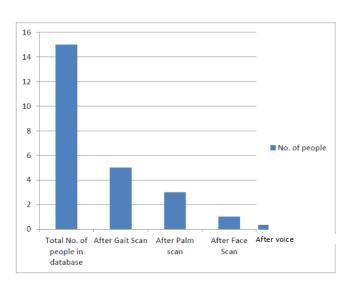
5. USER DETECTION

The client discovery is the second step of discovering whether the client is an approved or not. The identification stage comprises of four modules to be specific the walk recognition, face recognition, palm acknowledgment and voice acknowledgment. The client identification stage is the heart of the venture saying whether the client is a substantial one or not.

The venture has the office to group the general population entering in four classes to be specific, a legitimate client, another client and an aggressor. In light of the aftereffect of the client recognition stage the clients will be arranged. On the off chance that every one of the parameters in the identification stage get coordinated then he/she will be called as a substantial user. If none of the parameters coordinate then he/she is considered as another client and if halfway parameters are coordinating then can be an interloper.

6. RESULT AND CONCLUSION

In this project the accuracy of using the multimodel system is easily identify the person with matching their identity. The different accuracy levels by palm print reading using geometrical features, accuracy level using by face recognition, accuracy level using by gait, palm and voice recognition the combination of all the four methods are easily identify the person is valid or invalid one. Initially if only one of the scans is used it produces low accuracy results. So, the implementation uses combination of four types of scan namely gait scan, face scan, palm print and voice recognition to produce very high authentication.



e-ISSN: 2395-0056

Graph- 1: Output no. of people after each scan

As it completely takes the unique character of the individuals and access them there is very much less amount of chances for miss predictions. It will be a better substitute for the existing authentication system that needs passwords and the other biometric authentication system as well which can be easily forged on.

The system is a fast acting one which works more efficiently with well-defined set of dynamic algorithm which classifies users as valid users, invalid users and Illegal user. Based on the result of the system a good security can be provided for any sort of organization that requires high authentication.

REFERENCES

- Hari Krishna Boyapathi(MRS),"Efficient implementation of voice processing module with CVSD source coding for tactical wireless system",International conference on research in computational intelligence and communication network(ICRCICN),2015.
- 2) A.Maheswari and M.A.DoraiRangasamy,"Multimodel biometrics security system for authentication",International conference on science technology engineering and management(ICONSTEM),2016.
- 3) Hyder Ali and Jamal Dargham, "Gait recognition using gait energy image", International journal of signal processing, image processing and pattern recognition, vol.4,no.3, september, 2011.
- 4) Jang-Hee Yoo and Mark S.Nixon,"Automated markerless analysis of human gait motion for

e-ISSN: 2395 -0056 IRIET Volume: 04 Issue: 05 | May -2017 www.irjet.net p-ISSN: 2395-0072

- recognition and classification", ETRI journal, vol 33,no.2,April 2011.
- Zhaoxiang Zhang," A surey of advances in biometric gait recognition",2010.
- Michael Fitzhgerald,"Human identification via gait recognition using accelerometer gyro forces",2009.
- M.Senanayake and S.M.N Arosha Senanayake,"Evaluation of gait parameters for gait detection during walking",International conference on multisensor fusion and integration for intelligent systems university of utah, salt lake city,UT,USA,September,2010.
- Jin Wang," A review of vision-based gait recognition methods for human identification", Deakin university institutional research, 2010.
- Yi Huang and Dong Xu,"Face and human gait recognition using image to class distance", International conference on circuits and systems for video technology.Mrach.2010.
- 10) Vipin Kumar Jain," A technique to ROI of palmprint for palmline matching",International ajournal engineering research and applications(IJERA), volume 2,issue 6,November-December,2012.
- 11) Swati Warma and Pomona Mishara," A survey paper on palmprints based biometric authentication system", International journal of electrical and electronics engineering(IJEEE),vol 1,issue 3,2012.
- 12) Badrinath and Naresh Kumar Kachchi,"Palmprint based verification system robust to occlusion using low-order zernike moments of sub-images, 2009.
- 13) "Walk the Walk", Gait recognition technology could identify humans at a distance by researchers at the Georgia institute of technology.
- 14) "Tracking people by their gait signature" by national physical laboratory.
- 15) G.Shakhnarovich and L.Lee,"Integrated face and gait recognition from multiple views", Artificial intelligence laboratory.
- 16) Robert J.Orr and Gregory D.Abowd,"The smart floor:A mechanism for natural user identification and tracking", Graphics, visualization and usability (GVU) center georgia institude of technology.