

SECRET DATA SHARING ON ENCRYPTED IMAGE & WAVE FILE USING ECC TECHNOLOGY

M.Gowri¹, Mr.S.Venkatesh²

1Assistant professor, Computer science Engineering, Jeppiaar Engineering College,Chennai,Tamil Nadu, 2 Student,Computer science Engineering, Jeppiaar Engineering College,Chennai,Tamil Nadu. ***

Abstract - In the realm of web correspondence, security assumes a vital part and claims a noteworthy administration on its stack. Presently a day's information security and information, trustworthiness are testing ranges. This security is the way to open a corresponding box. The idea displays, a thought to install information in an encoded picture to safely send information to the collector, went for covertly inserting a message into the information. Rub correspondence over web confronting issues like information security, copyright control, information estimate, limit, verification, and so forth. Another thought is to apply reversible information, concealing techniques for scrambled pictures by wishing to evacuate the inserted information before the picture decoding. In our framework we propose plot for information stowing away in scrambled pictures and wave document. Here first we take the two info records as picture and wave documents. These two, information is scrambled by ECC (Elliptic bends cryptography) method. At that point mystery information are partitioned into two sections, then each part add to encoded picture and wave document and that picture and wave record is changed over into a network design utilizing eigen framework. At long last, these two documents are compacted utilizing the Huffman method. On the beneficiary side, they can get to the information by reversible way. Our proposed framework gives better answers for the client who needs to send the information by safely. We portray the Image Recovery, Image Encryption and reversible information covering up.

I.INTRODUCTION

An advanced picture a[m,n] depicted in a 2D discrete space is gotten from a simple picture a(x, y) in a 2D nonstop space through an inspecting procedure that is every now and again alluded to as digitization. For the present we will take a gander at some essential definitions related to the computerized picture. The impact of digitization appears in Figure 1.1 The 2D constant picture a (x, y) is isolated into Nrows and Mcolumns. The crossing point of a line and a segment is named a pixel. The esteem allotted to the whole number directions [m, n] with $\{m=0, 1, 2, ..., M-1\}$ and $\{n=0, 1, 2, ..., N-1\}$ is so[m,n]. Truth be told, by and large a(x,y) which we should seriously think about to be the physical flag that encroaches on the substance of a 2D sensor is really an element of numerous factors including profundity (z), shading (), and time (t). Unless generally expressed, we will consider the instance of 2D, monochromatic, static pictures.

The picture appeared in Figure 1.1 has been isolated into N = 16 lines and M = 16 sections. The esteem allocated to each pixel is the normal shine in the pixel adjusted to the closest whole number esteem. The way toward speaking to the plentifulness of the 2D motion at a given arrange as a number an incentive with L distinctive dim levels is normally alluded to as sufficiency quantization simply *quantization*.

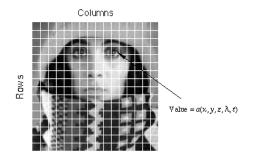


Figure1:Digitization of a continuous image

The pixel at coordinates [m=10, n=3] has the integer brightness value 110

II. TECHNIQUES OF DATAHIDING

Present day computerized innovation has made it conceivable to control multi-dimensional signs with frameworks that range from straightforward computerized circuits to cutting edge parallel PCs. The objective of this control can be separated into three classifications:



Picture Processing picture in->image out. An Image Analysis picture in->measurements out. An Image Understanding picture in->high-level depiction out .

We will focus on the real thoughts of picture dealing with. Space does not permit us to make more than two or three right off the bat remarks about picture examination. Picture understanding requires an approach that differs basically from the subject of this book. Encourage, we will limit ourselves to two-dimensional (2D) picture dealing with, but a huge part of the thoughts and strategies that are to be portrayed can be extended easily to no less than three estimations. Perusers roused by either more conspicuous detail than presented here or in various parts of picture get ready are implied

We start with certain essential definitions. A picture characterized in "this present reality" is thought to be an element of two genuine factors, for instance, a (x, y) with an as the abundance (e.g. Shine) of the picture of the genuine organizes position (x, y). A picture might be considered to contain sub-pictures now and then alluded to as locales of-intrigue, ROIs, or essentially districts. This idea mirrors the way that pictures as often as possible contain accumulations of articles each of which can be the reason for a district. In a complex picture preparing framework, it ought to be conceivable to apply particular picture handling operations to chose areas. Subsequently, one a player with a picture (district) may be handled to stifle movement, obscure while another part may be prepared to enhance shading interpretation.

The amplitudes of a given picture will quite often be either genuine numbers or whole number numbers. The last is generally an aftereffect of a quantization procedure that changes over a nonstop range (say, in the vicinity of 0 and 100%) to a discrete number of levels. In certain picture framing forms, notwithstanding, the flag may include photon tallying which infers that the plentifulness would be intrinsically quantized. In another picture shaping technique, for example, the attractive reverberation image, the direct physical estimation yields an unpredictable number as a genuine size and a genuine stag. For the rest of this book we will consider amplitudes as genuine's or whole numbers unless generally showed.

III.ARICHITECTURE

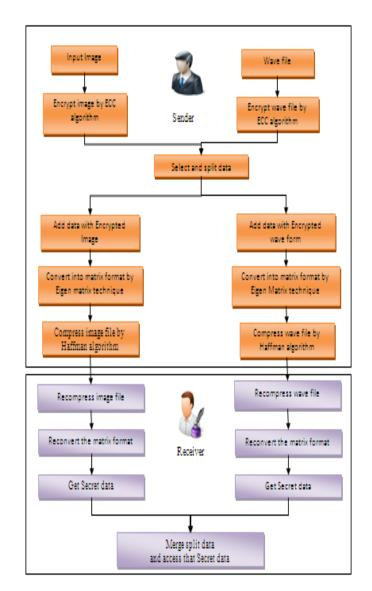


Figure2: Architecture of sensing image and audio

In our proposed framework we utilize three levels of security for concealing the mystery data with picture. Here we utilize two sorts of info information for concealing the mystery message. One is picture sort information and another is wave kind of information. The mysterious message is included with these two sorts of information after completing the separating procedure. In the main stage picture and wave record is chosen and encoded. In second stage mystery information is chosen and isolated then include with the picture and wave document. These picture and wave record is changed over into grid design. At long last pressure strategies are utilized for diminishing the record measure. After the effective procedure completed on the sender side, they can send the mystery information to the collector. In collector side reversible process is accomplished to get the first information.

The encryption strategy doesn't extend the measure of the uncompressed encoded picture.

Information introducing rate is high. Three sorts of riddles are refined. The encryption key quality is high. Time get ready rate is low. At the point when repeat the photo, the Quality can unaltered.

IV. ALGORITHM

ELLIPTIC CURVE CRYPTOGRAPHY AND FMO

The essential thought behind the cryptography is that "In the event that it is unrealistic to avoid replicating of data, it is ideal to forestall pressure." The central scientific thought to open key cryptography is that of a difficult issue and from such issues, instruments for open key trade may be built.

The, security of picture and wave document is required while exchanging them over the system. Different encryption and decoding calculations are accessible to shield the picture from unapproved client. RSA and Disffie-Hellman key trade gives a decent level of security, however the extent of the encryption key in these two is a major issue. ECC is a superior option for open key encryption. It gives parallel security smaller key size.

Calculate the Pm value from PmI using discrete logarithm.

V. HUFFMAN CODING TECHNIQUES

The requirement for an effective method for pressure of Images perpetually expanding in light of the fact that the crude pictures require a lot of plate space is by all accounts a major inconvenience amid transmission and capacity. Despite the fact that there are such a large number of pressure method effectively exhibit a superior strategy which is quicker, memory proficient and straightforward clearly suits their necessities of the client. In Our framework we proposed the Lossless strategy for picture pressure and decompression, utilizing a straightforward coding procedure called Huffman coding.

It's outstanding that the Huffman's calculation is producing least repetition codes contrasted with different calculations. The Huffman coding has viably utilized as a part of the content, picture, video pressure, and conferencing framework, for example, JPEG, MPEG-2, MPEG-4, and H.263 and so forth.. The Huffman coding system gathers novel images from the source picture and figures its likelihood esteem for every image and sorts the images in view of its likelihood esteem. Facilitate, from the most minimal likelihood esteem image of the most astounding likelihood esteem image, two images joined at an opportunity to shape a parallel tree. Besides, dispenses zero to one side hub and one to the correct hub beginning from the base of the tree. To get the Huffman code for a specific image, each of the zero and one gathered from the root to that specific hub in a similar request.

Perused the photo onto the workspace of the tangle lab. Change over the given shading picture into the diminish level picture. Call a limit which will find the pictures (i.e. Pixel regard, which is non-repeated). Call a limit which will figure the probability of each picture. Likelihood of pictures is arranged in decreasing solicitation and lower probabilities are mixed and this movement is continued until only two probabilities are left and codes are distributed by choosing that: the most hoisted likely picture will have a shorter length code. Promote Huffman encoding is performed, i.e. mapping of the code words to the looking at Symbols will realize a compacted data. The main picture is reproduced, i.e. Decompression is done by using Huffman deciphering. Produce a tree equivalent to the encoding tree. Perused input character insightful and left to the table II until last segment is coming to in the table II. Yield the character encodes in the leaf and returns to the root, and continue with the step9 until each one of the codes of looking at pictures are known.

VI. MODULES DESCRIPTION AND DIAGRAM

- 1. Picture and Wave document Encryption
- 2. Implant Secret information
- 3. Change over network, organize and bend information
- 4. The collector gets to mystery information

PICTURE AND WAVE RECORD ENCRYPTION

This is the main module of this framework here picture and wave documents are chosen as information picture. At that point this info documents are encoded utilizing the ECC encryption. These scrambled documents are utilized for concealing the mystery information inside it.

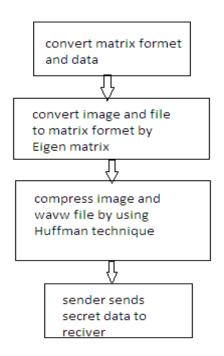


Figure 3: Encryption process

EMBED SECRET DATA

In this module secret data are selected for adding to the image and wave file. The selected secret data are divided into two parts, then each part will be added with an image and wave file. After adding the secret data's with image and wave file, respectively it will go input of the next stage.

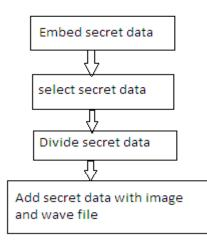


Figure 4: embedding data secured data Convert matrix format and compress files

VII. FIGURE CONVERSION FORMAT

RECEIVER ACCESS SECRET DATA

This is the final module of this system; here the secret data file is accessed by a receiver side process. Once receiver got the secret data file they can access the data using a reverse process of data hiding. Here the first decompression process is done in image and wave files for removing the compressing security. Then Matrix reconversion In this stage the embedded files are converted into matrix format. This matrix conversion helped for saturation and contrast of images. After the successful conversion these files are compressed by using Huffman technique. Then this secret data file is moved to the receiver side as one file.

Is achieved in image and wave files for removing the matrix security. Then, the receiver will get secret data in each file. Finally, receiver accesses the secret data by merging the secret data.

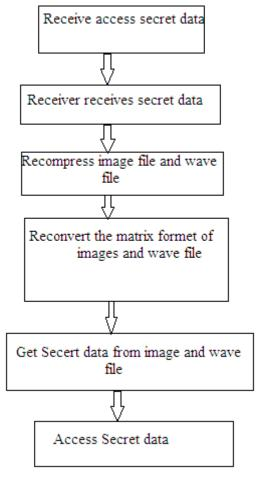


Figure 5: Receiver Process

International Research Journal of Engineering and Technology (IRJET)e-ISSN: 2395 -0056Volume: 04 Issue: 05 | May -2017www.irjet.netp-ISSN: 2395-0072

VIII. CONCLUSIONS

Information covering up is picking up the zone of enthusiasm because of its arrangement for secured condition. Information stowing away in the Reversible way in encoded pictures is giving twofold security of private information by utilizing systems, for example, picture encryption. The picture and sound are scrambled by Elliptical bend cryptography (ECC) calculation first select and split the information half of the information is included with encoded pictures and sound, this can be changed over into grid organize by utilizing Eigen lattice strategy and again we pack sound and picture document by utilizing Huffman calculation recompose the picture and sound record and reconvert into framework design. At long last we can get the first mystery information in the event that we blended the procedure. Here mystery information is separated and included with scrambled records. On collector side, they get to the information by reversible process. This framework gives abnormal state of security to the client.

REFERENCES

[1] Bhushan Sakate., Harshal Patil, Rohit Rakshe, "Separable Reversible Encrypted Data Hiding in Encrypted Image Using AES Algorithm and BPCS Algorithm", International Journal of Advanced Research in Computer Science and Software Engineering.

[2] Prajakta Jagtap, Atharva Joshi, Shamsundar Vyas," Reversible Data Hiding in Encrypted Images", International Advanced Research Journal of Science, Engineering and Technology Vol. 2, Issue 2, February 2015.

[3] X. Zhang, "Reversible data hiding in encrypted images," *IEEE Signal Process. Let.*, vol. 18, no. 4, pp. 255–258, Apr. 2011.

[4] W. Hong, T. Chen, and H. Wu, "An improved reversible data hiding in encrypted images using side match," *IEEE Signal Process. Let.*, vol. 19, no. 4, pp. 199–202, Apr. 2012.

[5] Kawaguchi, Eiji; Eason, Richard (1999). "Principle and applications of BPCS-Steganography" (http://www.eece.maine.edu/~eason/steg/SPIE98.pdf).
Proc. SPIE 3528, Multimedia Systems and Applications, 464.
Conference Volume 3528, November 01,1998.
Do:10.1117/12.337436

(http://dx.doi.org/10.1117%2F12.337436). Retrieved 3 April 2013.

[6] qia, wang, wenjiun zeng, ieee, and jun tain,member,ieee,a compressive sensing based secure watermark detection and privacy preserving storage framework,ieee transactions on image processing,vol 23,no.3,march2014.

[7] Sheetal a.kulkarni instrumentation and control cummins college of engineering for women pune, india sheetal k28@yahoo.co.in,a robust encryption method for speech datta hiding in digital images for optimized security, 2015 international conference on pervasive computing (icpc).

[8] A.v. Subramanyam, sabuemmanuel, member, ieee, and mohen s.kankanhalli, senior member, ieee transaction on multimedia, vol 14,no.3June 2012 robust watermarking of compressed and encrypted jpeg2000 images.

[9] Antoine deleforge, raduhoraud, Yoav .schechner, and laurent girin, co-localization of audio sources using binaural features and locally-linear regression, ieee/acm transcation on audio, speech, and language processing, vol 23, no4, april2015.

[10] tak-shing t.chalan, member, ieee, and Yi-husanyang, member, ieee, complex and quanternaionic principal component pursuit and its application to audio seperation ,ieee signal processing letters, vol 23,no.2,feb 2016.

[11] Ingemar j.cox, senior member, ieee, joe Kilian, f.Thomson Leighton, and tell shamoon, member, ieee, secure spread speactrum watermarking for multimedia, ieee transaction on image processing, vol 6, no.12, dec 2000.