p-ISSN: 2395-0072

Health Monitoring Management Using Internet of Things

Shubham Jaiswal¹, Rajvardhini Katake², Bhagyashree Kute³,

Sharmili Ranjane⁴, Prof. Deepak Mehetre⁵

⁴Dr. Naidu Hospital Servant Quarters Near AISSPMS College Pune,411001. ⁵ Professor ,Dept. of Computer Engineering, KJ College of Engineering, Pune, Maharashtra, India

Abstract - *Medical Carelessness at right time is the reason* why many of the people are suffering from unpredictable death. To overcome this vital problem, we are developing a system, as because Now a day's healthcare is the most important aspect in human life in many countries. Our system carries hardware kit and Android application, the heart rate, temperature of body, Respiratory rate are sensed by the sensor in hardware kit. There is a Raspberry pi over which this sensed data is relayed. The System based on IOT is used for remotely accessing data. In order to access the data globally, IOT used to keep all updated information on web pages' time to time and stored data on clouds. There is an Android based application that can access data from server through Wi-Fi to let us view the sensed data. If any of the abnormalities are found those must be fixed, so it will send message to patient and respective doctor. The present situation of patient and his location via GPS to provide urgent medical help. Will be present in the message with respect to message important information to server which will plot the graph of information will be sent so that doctor will be able to view it using URL. There is another facility included which is telemedicine system is this patient can submit symptoms to the server and can get disease name and send prescription. The main moto of designing this system is to monitor patients in hospital as well as patient at home. And it is also helpful as well as suitable for the healthcare centers in villages and rural areas where medical facilities are not available in good extent.

Key Words: Raspberry-Pi, Telemedicine system, IOT

1. INTRODUCTION

Internet of Things is visual so it is a physical quantity. A wide network of various physical quantities such as sensors and electronic software are embedded together and they have ability to collect and share data around us and across Internet. Internet of things is very much beneficial in the fields such as healthcare, smart cities, smart environment, etc. Our system deals with set of modules are which gives the facility of interacting the patient with the doctor through telemonitoring. A set of medical sensors is used to sense the data from patient and this sensed data is relaved to raspberry pi anywhere in the world for the diagnosis of patient using Internet. For easy of accessing the data we can store data on cloud of medical history. The architecture of our system design is to monitor patient from anywhere privately of home as well as in hospital. The system is very

much suitable for a villages healthcare center where lack of medical facilities is available.

1.1 Motivation

- 1. The system covers long distance and supports no. of devices with high speed, useful in rural areas. [1].
- 2. The according to our literature survey existing system uses ZigBee that provides short range which was limited to Hospital [2].
- 3. The proposed system uses Raspberry pi which provides more facilities like Wi-Fi, Bluetooth. The system was used for monitoring oxygen level and pulse rate of patient [3].
- 4. Instated of using 1 sensor we are trying to use 3-4 sensors for cover max amount of diseases (which is also a limitation of this project).

1.2 Goals and Objective

- 1. The system is useful while there is any emergency it provides medical help when required
- 2. System tries to give Basic guidelines for some minor health issues. i.e. if some is having headache, body pain because of cold we can suggest them medicines.
- 3. It help basic regular checkups for rural areas, where medical facilities are not

available.

4. To keep updated information on webpage which can be accessed from anywhere (as new information gets updated) globally.

2. LITERATURE SURVEY

1. A comprehensive ubiquitous healthcare solution on an android™ mobile device

Nowadays it has become important to focus on healthcare awareness and also the growth of wireless mobile technologies. For this reason, ubiquitous health care solutions have become important as it provides services at anytime and anywhere. To complete our needs android smart phone device has put fourth mobile monitoring terminal to observe and analyze ECG [electrocardiography] waveforms from wearable ECG devices in real time under the coverage of wireless sensor network. Due to use of

International Research Journal of Engineering and Technology (IRJET)

Volume: 04 Issue: 05 | May -2017 www.irjet.net

wireless sensor network in a healthcare we are able to reduce complications of wire networks and we can move a healthcare from one location to another desired location. Mobile phones are used as barcode decoder for medicinal care as an extension to monitoring schemes. In order to provide better and more comprehensive healthcare services. We can use barcode decoder to verify and assist out patient in the medication administration process.

${\bf 2.\,Android\,based\,body\,area\,network\,for\,the\,evaluation\,of\,}\\$ medical parameters

There are various vital parameters in this system. They are ECG, heart rate, heart rate variability, pulse oximetry, plethysmography and fall detection. The telemedical system is the system which focuses on the system which focuses on the measurement and evaluation of these vital parameters. In some android smartphones, there are two different designers of a (wireless) body networks the real-time system features several capabilities. Data acquisition in the (w) ban plus the use of the smartphone sensors, data transmission and emergency communication with first responders and clinical server. It is very important to smart and energy efficient sensors. This can be compensated. In the first ZigBee based approach, sensor nodes acquire physiological parameter perform signal processing and data analysis and transmit measurement value to the coordinator node. Sensors are connected via cable to an embedded system in the second deign. In the both types of system, Bluetooth is used for transferring the data to an android based smartphone.

3. Communication and security in health monitoring systems - a review

The fast improvement of sensing devices and radios lets us move powerful and flexible remote health monitoring system. In the vision of the future internet of things(IOT). This vision leads to the new requirement and challenges, and these have to manage. So as to design and implement of such system. Maintaining the gap between sensors nodes and the human body and the internet becomes challenging task in terms of comfortable and suitable communication. The system will not have to provide functionality but it should have to be highly secure. In this paper, we provide a survey an existing communication protocols and security issue related to pervasive health monitoring by explaining their limitation, challenges, and possible solutions. We introduce a generic protocol stack and design towards handling interoperability in heterogeneous low power wireless body area networks.

4. Design and development of e-health care monitoring system

As we are dealing with e-health care monitoring system, our system designs are based on the wireless sensor networks (WSN) and smart devices. It is very important to have strong

networks between doctor, patient, and care givers judges the condition of the patient. Sensors are used to monitoring of patient surrounding as well as health, these sensors are medical and environmental sensors. Sensors are relayed to the prior devices through the transmitter amd them to the end user. In this system doctor and care takers can observe patient without exactly visiting the patient actually. And furtherly they can upload medicines and medical reports on the web server which after can be accessed by the patient anywhere at any time. It is very much easy process and convenient for both the doctors and patient. With the help of this data doctors can understand and observe patient from private home patient to public health care centre patient. This is the cost reducing technique. We have also defined the sets of add on services which include real time health advice and action (retina) and parent monitoring.

e-ISSN: 2395 -0056

p-ISSN: 2395-0072

5. Healthgear: a real-time wearable system for monitoring and analysing physiological signals

A health gear presents a real time wearable system for monitoring, visualising and analysing physiological signals. Set of non-invasive physiological sensors are wirelessly connected to a cell phone, which stores, transmits and analyses the physiological data and then it presents it to the user in an appropriate way. Set of non-invasive sensors are part of health gear.to monitor the users blood oxygen level and pule while sleeping focus on implementation of health gear using a blood oximeter. Also, the two different algorithms we use for automatically determining sleep apnea events and for illustrating the performance of the overall system in sleep study with 20 voluteers.

3. PROPOSED SYSTEM AND IMPLEMENTATION

Raspberry pi is used by proposed system to get monitored patient heart rate, body temperature, respiration rate. The data sensed by sensor is relayed on raspberry pi. The monitor screen of computer using raspberry pi is used to monitor the patient diagnose anywhere in the world using Internet. Using the IOT module the all updated information of each patient is displayed on web page and we can access that data from any location in the world using devices such as mobiles, laptops, etc. The updated information of web pages which can be access from anywhere globally is kept by IOT. The main moto of designing our system is to monitor patient privately at home as well as in the hospital. It is also helpful for the village healthcare, centre rural areas where there is lack of medical facilities.

International Research Journal of Engineering and Technology (IRJET)

4. SYSTEM ARCHITECTURE

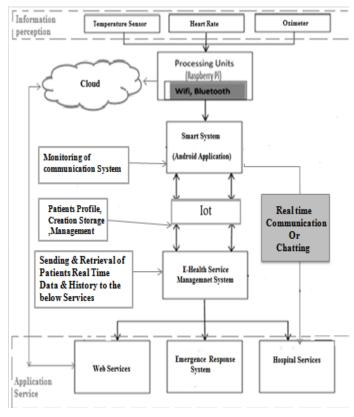


Fig-1: System Architecture

5. MATHEMATICAL MODEL AND ANALYSIS

System description:

- Input: Patient personal information, parameters sensed by sensors.
- •Output: Provides medication depending on the health parameters without the physical presence of the doctors. Show sensor data history.
- classes: doctor, user, patient, patient appointment, diseases and symptoms.
- set theory:
 - 1. Let s = be a system for health monitoring.
 - 2. Identify input as i= d1... dn

Where di= no of patients. S= i

- 3. Identify t as output i.e. successful recommendation s=i, t, p.
- 4. Identify process p da=data acquisitions ce=client embedded system

Webs= web services

S = i, t, da, ce, webs

• success conditions: when the correct inputs are provided then patient gets

Proper diagnose with correct physical parameters.

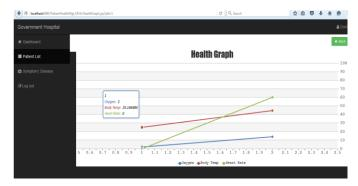
• failure conditions: when correct inputs are not provided then system may fail

To give proper medical help.

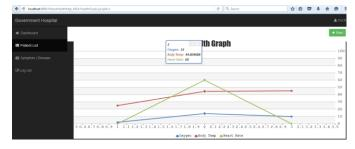
6. RESULTS

Here as per the (sensor) readings graph is being displayed which shows patient health record graphically (this graph automatically gets generated in our System). This readings may help doctor to monitor patients health on regular basics.

e-ISSN: 2395-0056



This graph is showing first Reading of Patient (With Reading one)



This Graph is showing Three Readings of Patient

7. CONCLUSIONS AND FUTURE SCOPE

We come to the conclusion that our proposed system is truly based on cloud computing and IOT. The data is stored using cloud computing, this data can be stored permanently and it is accessible from anywhere. Another advantage of cloud computing is we can keep the update of patient in an emergency case, doctors and care takers can immediately interface with the patient and can take a serious action on patient and also can provide medication depending on health parameters. There is no need for doctors and care givers to be present there, they can interact with patient without their physical present. The system is able to automatically generate the graph of body changes as emergency SMS doctor gets. E.g. If a patient is suffering from body temperature doctors can easily recognized the problem and thus will save the time for check-up. Our system is very much suitable in villages and rural areas where medical facilities are not available. This system keeps the privacy of patient at home as well as the hospital. This system has been concluded as essential and proven great for health care of patient.

International Research Journal of Engineering and Technology (IRJET)

e-ISSN: 2395 -0056 IRJET Volume: 04 Issue: 05 | May -2017 www.irjet.net p-ISSN: 2395-0072

REFERENCES

- [1] "Low Cost And Portable Patient Monitoring System For E-Health Services In Bangladesh" Mithun Chandra Paul, Suman Sarkar, Md. Mahfujur Rahman, Sayed Mohsin Reza Iit Jahangirnagar University 1342
- [2] "Patient Health Management System Using E-Health Monitoring Architecture" Srijani Mukherjee, Koustabh Dolui.2014
- [3] M. V. M. Figueredo, J. S. Dias, "Mobile Telemedicine System For Home Care And Patient Monitoring". Proceedings Of The 26th Annual International Conference Of The Ieee Embs San Francisco, Ca, Usa, September 1-5,2004.
- [4] Pei-Cheng Hii, Wan-Young Chung, "A Comprehensive Ubiquitous Healthcare Solution On An Android Mobile Device", Sensors 2011,
- [5] "Apnea Medassist: Real-Time Sleep Apnea Monitor Using Single-Lead Ecg" Majdi Bsoul, Member, Ieee, Hlaing Minn, Senior Member, Ieee,
- [6] "Android Based Body Area Network For The Evaluation Of Medical Parame-Ters", Ieee, 2012
- [7] "Communication And Security In Health Monitoring Systems" - A Review Hos- Sein Fotouhi, Aida C Ausevic, Kristina Lundqvist, Mats Bjorkman
- [8] Health Gare: "A Real-Time Wearable System For Monitoring And Analysing Physiological Signal" .Nuria