

Multi-Node Remote Vitality Charging in Sensor System

Prabhugouda patil¹, R.S.Patil²

¹Student, ECE dept, BLDEA college, Karnataka, India ²Assistant professor, ECE dept, BLDEA college, Karnataka, India ***

Abstract - Remote vitality exchange in light of attractive resounding coupling is a promising innovation to renew vitality to a wireless sensor organizes (WSN) We consider a remote charging vehicle (WCV) occasionally going inside a WSN furthermore, charging sensor hubs remotely. In view of charging scope of the WCV, we propose a cell structure that parcels the two-dimensional plane into adjoining hexagonal cells Through numerical outcomes, we exhibit that our answer Can in reality address the charging versatility issue in a WSN? We abuse this multi-hub remote vitality exchange innovation and research

Key Words: Stability. Energy Transfer, Wireless sensor network

1. INTRODUCTION

Remote vitality exchange in view of attractive full coupling is generally viewed as an achievement innovation in our time. By having attractive resounding loops working at the same resounding recurrence, Kurs et al. illustrated that vitality could be exchanged productively from a source curl to a beneficiary loop by means of non radioactive electromagnetic field. We initially connected this innovation to a remote sensor organize (WSN) and demonstrated that through occasional remote vitality exchange, a WSN could stay operational perpetually, i.e., limitless lifetime. In particular, we demonstrated that by having a remote charging vehicle (WCV) visit every sensor hub in the system furthermore, charge it intermittently, one can guarantee that every sensor hub never comes up short on vitality. Paper, we investigate how such multi-hub charging innovation can address the versatility issue in charging a WSN. Taking after the setting in, we consider a WCV occasionally going inside the system and charging sensor hubs. Whatever remains of this paper is sorted out as takes after. We survey related work on remote vitality exchange. We portray the scientific model in our review. Area IV introduces a detailing of our enhancement issue and talks about a few intriguing properties related with an ideal arrangement. Kurs et al. likewise perceived this issue and as of late created an upgraded innovation (by legitimately tuning coupled resonators) that enables vitality to be exchanged to numerous getting hubs all the while . Strikingly, they appeared that the general proficiency was bigger while charging different gadgets than charging every gadget separately.

1.1 Related Work

Current remote vitality exchange advances can be characterized into three classes, specifically, inductive coupling, electromagnetic radiation, and attractive thunderous coupling. Inductive c coupling works by having an essential loop at a source produce a fluctuating attractive field that prompts a voltage over the terminals of an optional curl at the beneficiary. Despite the fact that this remote vitality exchange innovation has discovered various fruitful applications in versatile electronic gadgets (e.g., electric toothbrush, RFID labels, restorative inserts , it is not appropriate for charging a remote sensor hub. This is on the grounds that it has stringent prerequisites, for example, close contact and precise arrangement in charging course, and so on. Remote vitality exchange innovation is attractive full coupling, which is viewed as a significant achievement in our time and is the innovation that we investigate in this paper. This innovation works by having attractive full loops working at the same thunderous recurrence (i.e., 9.9 MHz or 6.5 MHz), so vitality can be exchanged proficiently from a source loop to a beneficiary curl by means of nonradioactive attractive thunderous enlistment. Due to these differences, existing solution approaches for a mobile base station such as those cannot be applied to the problem in this paper.

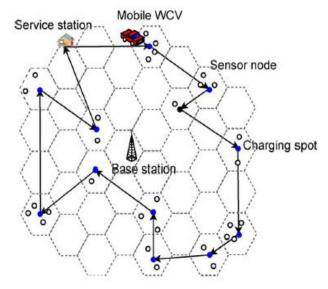


Fig 1: Sensor network with mobile WCV

© 2017, IRJET

Т

International Research Journal of Engineering and Technology (IRJET)e-ISSN: 2395 -0056INJETVolume: 04 Issue: 06 | June -2017www.irjet.netp-ISSN: 2395-0072

2. MATHMATICAL MODELLING

2.1 Cell Structure and Energy Charging Behavior

The wireless power transfer, we assume that a receiver coil is installed on each sensor node.2 each sensor no degenerates sensing data with a rate (in b/s), .Within the sensor network, there is a fixed base station, which is the sink node for all data generated by all sensor nodes. The remote power exchange, we accept that a recipient loop is introduced on every sensor node.2 Each sensor hub produces detecting information with a rate (in b/s), .Within the sensor arrange, there is a settled base station , which is the sink hub for all information produced by all sensor hubs.

2.2WCV Traveling Path and Cycle Time

In our plan, we accept that the WCV visits a phone just once amid a cycle. Indicate as the physical way navigated by the WCV amid a cycle, which begins from and closes at the benefit station (i.e.,), and the cell navigated by the WCV along way is . Indicate as the physical separation of way and as the time spent for going over separation. After the WCV visits the cells in the system, it will return to its administration station to be adjusted (e.g., supplanting its battery, taking a get-away) and prepare for the following outing. We call this resting period get-away time, meant by. Indicate as the season of a cycle spent by the WCV.

2.3 Information Flow Routing and Energy Consumption

In this paper, we utilize the accompanying vitality consumption model at every sensor hub To transmit a stream rate of from hub to hub, the transmission power is, where is the rate of vitality utilization for transmitting one unit of information from hub to hub. It **is** displayed as where is the separation amongst hubs and is a separation free steady term, is a coefficient of the separation subordinate term, and is the way misfortune file. Essentially, mean as the rate of vitality utilization for transmitting one unit of information from hub to the base station.

2.4 Vitality Dynamics at a Sensor Node

In our past work we considered a WCV going to every hub what's more, charging it independently. In that unique situation, we presented an idea called sustainable power source cycle, amid which the vitality level at every hub displays an occasional conduct with a cycle time. This is on the grounds that, for every hub in a similar cell, its residual vitality level (at the point when the WCV arrives at the cell) varies, as do vitality charging rate and utilization rate at every hub. Therefore, hubs in the same cell won't finish their battery charging at the same time, and those hubs that complete early will keep running into an "immersion" state (i.e., battery level stays at) until the WCV withdraws this cell

3. ISSUE FORMULATION AND PROPERTIES

In view of the limitations that we consider streamlining some worldwide execution objective. In specific, we might want to limit vitality utilization of the whole framework, which incorporates all vitality utilization at the WCV.4 Since the vitality expended to convey the WCV to move along is the overwhelming wellspring of vitality utilization

3.1 Approach

In this area, we change over the NLP to a blended number direct program (MILP), which can then be understood proficiently by an off-the-rack solver, for example, CPLEX. In the first place, we discredited variable in the bilinear term utilizing paired factors.

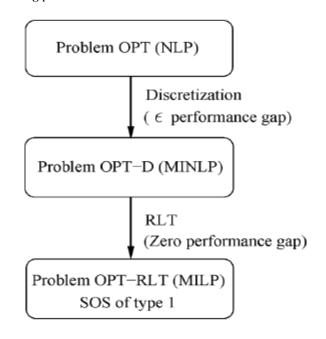


Fig 2: Flow chart of solution of Road map

The unique structures of the 0-1 MINLP, we utilize an effective strategy called Reformulation- Linearization Technique to kill all bilinear terms. In this way, we have a 0-1 MILP, and we demonstrate that this new 0-1 MILP and the 0-1 MINLP have zero execution hole. This MILP has uncommon requested sets (SOSs), which can be effectively tackled by solver. We measure execution hole (because of discretization) and demonstrate close optimality of our answer. In an ideal answer for OPT, there exists in any event one hub in every cell with the end goal that, beginning from the second cycle, the measure of vitality gathering at the hub is the same as the measure of vitality utilization in the cycle.

© 2017, IRJET



4. NUMERICAL RESULTS

In this area, we introduce some numerical outcomes to illustrate our proposed solution. We likewise exhibit how our answer can address the versatility issue when the thickness of sensor hubs increments.

4.1 Reenactment Settings

We expect sensor hubs are conveyed over a 1000-m range. The quantity of hubs in the system will be indicated for each example in the review. The base station is at (500, 500) (in meters), and the WCV's home administration station is thought to be at the starting point. For the battery at a sensor hub, we pick a normal battery, and its ostensible cell voltage and power volume is 1.2 V/2.5 Ah. We allude to the exploratory information on remote vitality exchange productivity in through bend fitting we get Accepting W what's more, W, we have m for a cell's side length. We set for the numerical outcomes.

4.2 Comes about for a 100-Node Network

We initially introduce finish comes about for a 100-hub arrange. Table II gives the area of every hub and its information rate for the 100-hub organize. These 100 hubs are disseminated in chosen cells, and Table III gives the area of every cell as well as the quantity of sensor hubs it contains. The most limited Hamiltonian cycle that strings all phones and the administration is found by the Concorde TSP solve which it will consume excessively room to appear these sub flows in the system (up to 10 000). For representation, we demonstrate stream steering (and rates) at hubs 1 and 4:

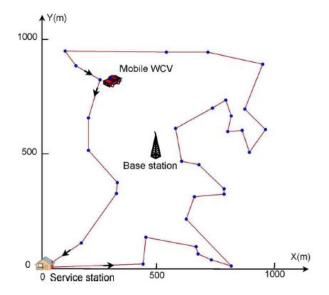


Fig 3. Optimal travelling path for the sensor network

4.3 Adaptability Comparison

In this area, we show how multi-hub charging can address the versatility issue in remote vitality exchange. We consider cells and increment hub thickness in these cells from 1 to 8 for every cell. For every thickness, we look at multi-hub accusing of single-hub charging. It demonstrates the numerical comes about we have two observations.

Density	Multi-node Charging			Single-node Charging		
(Nodes	τ	$\sum_{k \in Q} \tau_k$	$\eta_{\rm vac}$	τ	$\sum_{k \in Q} \tau_k$	$\eta_{\rm vac}$
/Cell)	(h)	(ĥ)		(h)	(ĥ)	
1	8.28	1.59	77.59%	8.12	1.84	75.58%
2	8.27	1.59	77.58%	4.72	1.46	65.75%
3	8.22	1.58	77.57%	7.32	3.86	45.24%
4	8.24	1.58	77.57%	5.64	4.06	25.29%
5	7.21	1.76	74.91%	6.20	5.58	7.54%
6	8.28	1.79	75.19%	-	-	-
7	7.33	1.75	72.50%	-	-	-
8	6.83	1.77	70.11%	-	-	-

Table 1: Comparison between multimode and single node Charging

The achievable target an incentive under multi-hub charging stays enduring when hub thickness increments from 1 to 8, with just slight reduction. Then again, the achievable target an incentive under single-hub charging drops exceptionally immediately when hub thickness increments, and a doable arrangement does not exist when hub thickness.

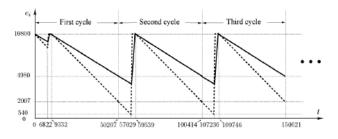


Fig 4: Energy cycle behavior of 100 node network

Over the whole thickness go (from 1 to 8), the goal esteem under multi-hub charging is constantly higher than that under single-hub charging, and the hole between them extends as thickness increments. Take note of that under multi-hub charging, the achievable goal esteem at thickness 6 is somewhat bigger than that at thickness 5. This nearby vacillation is because of more conceivable outcomes for steering when thickness increments. Be that as it may, this is just a nearby vacillation. The winning pattern is that declines as thickness increments. Lemma 4 gives an upper bound of the execution hole between and for a given. The taking after lemma demonstrates to pick so that this execution device. Whatever is left of the confirmation is dedicated to this case, and its primary thought is outlined in Fig. 8. Mean as an attainable answer for issue OPT-RLT and as the target an incentive under. Since is the target estimation of an ideal arrangement.

4.4 Recouping a Solution to the Original Problem

At this point, we have acquired a resolvable 0-1 MILP. When we have an ideal answer for this MILP, the thing to ask is the ticket to recoup a doable answer for the first issue (OPT). Expecting we have an answer that is ideal to issue OPT-RLT, by Lemma, the arrangement is likewise doable to issue OPT-D. In view of, we can build an answer to issue OPT by letting and unaltered from note of that is an attainable answer for issue OPT since the limitations in issue OPT are the same as those in issue Selected after we supply. Since is as it were a doable answer for issue OPT, its target esteem is a bring down headed for issue OPT.

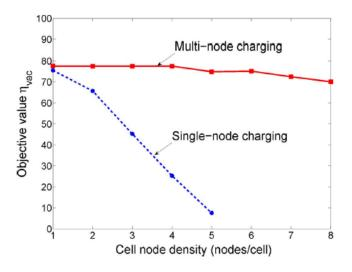


Fig 5: Achievable objective value as a function of node density

To supplant the nonlinear limitation (19), we have to include RLT limitations, which are straight. The new direct requirements are created by increasing existing direct requirements for factors what's more, , which are and It merits bringing up that RLT in ordinarily alludes to duplicating each combine of these imperatives (i.e., reformulation) what's more, producing straight requirements by means of variable substitution (i.e., linearization). For our issue, this will create a few excess or invalid requirements. To diminish such excess, we misuse a unique structure of our issue, i.e., the nearness of fairness requirements. It is as it was important to increase these requirements.

CONCLUSION

Our approach was to build up a formal improvement system by together streamlining voyaging way, stream directing, and charging time at every cell. By utilizing discretization also, a novel reformulation-linearization procedure, we built up a provably close ideal answer for any coveted level of exactness we abused late advances in multi-hub remote vitality exchange innovation to charge the batteries of sensor hubs in a WSN. Utilizing numerical outcomes, we illustrated the upside of multi-node wireless vitality exchange innovation what's more, demonstrated how it tended to the charging adaptability issue in a thick remote sensor organize

REFERENCES

- D. Ahn and S. Hong, "Effect of coupling between multiple transmitters or multiple receivers on wireless power transfer," IEEE Trans. Ind.Electron., vol. 60, no. 7, pp. 2602–2613, Jul. 2013
- [2] D. L. Applegate, R. E. Bixby, V. Chvatal, and W. J. Cook, The Traveling Salesman Problem: A Computational Study. Princeton,NJ, USA: Princeton Univ. Press, Jan. 2007, ch. 4.
- [3] Y. T. Hou, Y. Shi, and H. D. Sherali, "Rate allocation and network lifetime problems for wireless sensor networks," IEEE/ACM Trans. Netw., vol. 16, no. 2, pp. 321–334, Apr. 2008.