

# **Dubious Big Data Strategical Miner**

# Aniruddha Gujar<sup>1</sup>, Sayali Kamble<sup>2</sup>, Kashish Jain<sup>3</sup>, Nidhi Pal<sup>4</sup>

<sup>1,2,3,4</sup>Student, 3<sup>rd</sup> year Diploma, Computer Engineering Department, Thakur Polytechnic, Mumbai, Maharashtra, India. \*\*\*

**Abstract**— The technology in the world is filled with diverse searching patterns algorithms for obtaining precise data. Many of searching patterns algorithms work only on precise data, there are also situations in which these conventional algorithms do not work, situations in which Data is uncertain in nature. Uncertain data is explained as the one where items have probabilistic values associated with them. These probabilities express the possibilities of these items to be present in the transactions. In mining, the search tree produced is also one of the major factor of concern for data. The search space produced when dealing with uncertain data is much larger due to the presence of existential probabilities. This problem worsens when dealing with Big data. Considering all the above factors and concerns, an algorithm is specified and explained ahead. It allows users to express the interest in terms of constraints and uses the Map Reduce programming model to mine uncertain Big data for frequent patterns that satisfy the user-specified constraints. By using these user-specified constraints as inputs, the algorithm greatly reduces the search space for Big data mining of uncertain data, and returns only those patterns the users are interested in and data on which relevant result could be produced.

*Keywords:* Enormous information models and calculations; Big information examination; Big information pursuit and mining; Frequent example mining; constraints; Uncertain information mining;

## INTRODUCTION

We are living in an digital environment that is surrounded by several Big Data implementations, overwhelming amounts of data are utilized by companies and organizations around the world. Data Mining has become crucial for extracting the most relevant strategic knowledge from this available raw data the can be further processed. Data mining is the process of extracting and analyzing data from different sources. Purpose of Data mining is to search for potentially useful information. An immense measure of significant information is created regular by various genuine applications or businesses like an account, back, restorative, managing media transmission, and social web applications. This gigantic information that should be handled has lead us into the new period of Big information . This alludes to intriguing high-speed, high-esteem, or potentially high-assortment information with volumes past the capacity of normally utilized programming to catch, oversee, and process inside a middle of the road slipped by time. To empower upgraded basic leadership, understanding, process

streamlining, information mining and learning disclosure, new types of handling information are currently required. This drives and propels research and practices in Big information investigation and Big information mining for future use.

The data processing software Apache Hadoop is an opensource programming system utilized for appropriated capacity and handling of enormous informational indexes utilizing the Map Reduce programming model. This Map Reduce can possibly deal with parallel and disseminated processing on substantial groups or frameworks of hubs. As the name proposes, Map Reduce includes two key capacities: —mapper and —reducer.

Since visit design mining was presented, various investigations have been directed to mine regular examples from exact information. With these conventional databases, clients unquestionably know whether a thing is available in (or is truant from) an exchange. However genuine applications include unverifiable information, incompletely because of innate estimation mistakes, arrange latencies, testing and term blunders, and purposeful obscuring of information to safeguard secrecy. This Uncertainty is demonstrated by the likelihood of individual things to be present(or not) in an exchange. Calculations which function admirably on exact or certain information, are not appropriate for questionable information. This prompt an investigation of fitting calculations to achieve the target

## I. RELATED WORKS

**A.** With the expansion in the quantity of Analytics apparatuses, Software's and Models, Big Data Analytics has turned out to be a standout amongst the most essential investigated point as of now.

**B.** No sufficient research is done with respect to questionable enormous information, and also how that information can be mined productively for efficient use.

**C.** In the paper Apriori-construct Frequent Itemset Mining Algorithms with respect to MapReduce, three calculations, specifically SPC, FPC, and DPC, were proposed to explore the execution of the Apriori-like calculations in a MapReduce structure in this paper . To upgrade the execution of the Apriori-like continuous Itemset mining calculations, numerous parallelization methods have come up. SPC is a basic change of the serial Apriori calculation into the circulated MapReduce adaptation. SPC finds the successive k-itemsets in k-th database check (outline stage), utilizing mappers to produce competitor's backings and reducers to gather worldwide backings

## II. PRINCIPLE CONCEPTS

The algorithm designed on the following major concepts:

**Necessary Probability** - The numerical value within the range (0,1], that represents the probability of the data item to exist in a given transaction. VitalProbability of an item x in transaction tj can be denoted as P(x,tj)

**Minimal Support** - A pattern X is frequent in an uncertain database if  $expSup(X) \ge a$  user-specified minimum support threshold minsup. The presence of minsup helps to discover the frequent patterns from uncertain data.

**User Defined constraints** – The user can set specified constraints according to their interest and the user-specified constraints are found. Unnecessary computations, unrequired outputs, wastage of time are avoided by using this constraint. The constraint considered is anti-montone in nature. A constraint C is anti-monotone if and only if all subsets of a pattern satisfying C also satisfy C. The objective is to find patterns which satisfy user-defined constraints and have expected  $\geq$  minsup ,only then that pattern is considered as a valid pattern.

**Expected Support** - The expected support denotes the support values for itemsets when existential probabilities are involved. The method from Leung et al. is used to find out expSup(X) of Itemset X in the dataset over all n transactions in the database which is given by:

 $\exp \sup(X) = \Sigma P(X,tj)nj = 1 = \Sigma \prod P(x,tj)x \in Xnj = 1$ ,

## Map Reduce model -

As the data-size is huge to handle this kind of data, the algorithm proposed uses high-level programming model called MapReduce. MapReduce model process high volumes of data by using parallel and distributed computing on large clusters or grids of nodes (i.e., commodity machines), which consist of a master node and multiple worker nodes.

There are two important functions involved in this model as the name suggest "mapper" and "reducer". The map function takes input in the form of <key, value> pair and returns a list of <key, value> pairs as an intermediate result:

### map:<k1, v1> $\rightarrow$ list of <k2, v2>,

where k1 & k2 are keys in the same or different domains, and v1 & v2 are the corresponding values in some domains.

Later in this process these intermediate results are shuffled and sorted. As the mapper function was carried out on each processor, similarly the reduce function is executed.

The reduce function combines the intermediate results and summarizes it to give the list of values associated with a given key (for all k keys) and returns (i) a list of k pairs of keys and values, (ii) a list of k values, or simply (iii) a single (aggregated or summarized) value:

reduce:  $\langle k2, list of value2 \rangle \rightarrow list of \langle k3, value3 \rangle$ , reduce:  $\langle k2, list of value2 \rangle \rightarrow list of value3$ , or reduce:  $\langle k2, list of value2 \rangle \rightarrow value3[1]$ 

## **III. IMPLEMENTATION**

The problem of mining constrained frequent patterns (i.e., valid frequent patterns) from Big Data that is Uncertain in nature can be done using the proposed system when user defined Minimum Support and user specified Constraints are provided along with the Big-Data Dataset.

In this section, we propose an algorithm that works on the map-reduce programming model to generate valid frequent patterns. The algorithm proposed here works in two sets of Map-Reduce Functions: (A) First one that mines Valid Frequent Singletons and (B) a second one that mines valid frequent non-singleton patterns. The following diagram gives us information about the way in which data flows through the various map and reduce functions.

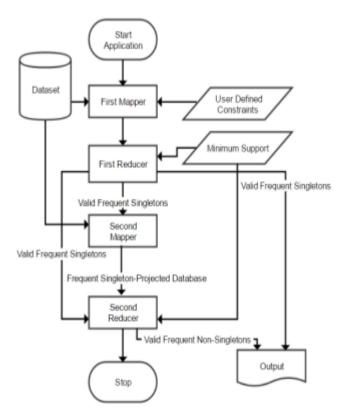


Figure -1: FLOWCHART of proposed solution.

Our product takes as info the dataset (on which mining is to be done), least help esteems (which the yield designs must have) and the thing esteems (which are the client characterized requirements.)

The second guide work utilizes dataset and substantial incessant singletons to create a singleton-anticipated database. This information is then utilized by second reducer alongside visit singleton esteems and least help an incentive to create all the substantial continuous non-singletons.

# A. Valid Frequent Singleton Mining

Pattern Mining is done by the algorithm using the following sequence of steps: (i) Read large volumes of uncertain (big) data. (ii) As each item of the data possesses existential probability value, these values are used for computing the Expected Support. (iii) The Expected Support Calculation process is done within the Map-Reduce sets of functions. For computing singletons, the equation for Expected Support can be simplified as follows:

 $expSup({x}) = Summation P(x,Tj)$ , where P(x,Tj) denotes the existential probability value of item x in particular Transaction Tj. The Map-Reduce algorithm divides the data into several chunks or blocks of data and then distributes it among different processors. Every Processor that receives a data block, runs the Map function on that block. For every occurrence of Item x, belonging to particular transaction Tj, the first Map function of our algorithm will emit out <x,P(x,Tj)> to the reducer function. Thus, our Map Function can be specified as follows:

For each  $Tj \in partition$  of the uncertain Big data do for each item  $x \in Tj$  and  $\{x\}$  satisfies CAM emit  $\langle x, P(x, Tj) \rangle$ . Thus we obtain a list of  $\langle x, P(x, Tj) \rangle$  values. Here x and P (x, Tj) act as keys and values. These are grouped and sorted together to form  $\langle x, list of P(x,Tj) \rangle$ . Now on these pairs of  $\langle x, list of P(x,Tj)$ , each processor runs the reduce function to further obtain the final expected support values of x (Singletons). Thus, our reducer function can be specified as follows:

For each  $x \in \text{valid } x$ , list of P (x, tj ) do set expSup({x}) = 0; for each P (x, tj )  $\in$  list of P (x, tj ) do expSup({x}) = expSup({x}) + P (x, tj ); if expSup({x})  $\geq$  minsup then emit {x}, expSup({x}).

A higher-level abstraction viewpoint can be used to represent our map and reduce functions as follows: map: <ID of transaction Tj, content of Tj>  $\rightarrow$  list of <valid x, P(x,Tj)> reduce: <valid x, list of P(x,Tj)>  $\rightarrow$  list of <valid frequent {x}, expSup({x})>

This output that has been obtained from the reduce function gives us the required Valid Frequent Singletons.

## **B. Valid Frequent Non-Singleton Mining**

From the first set of Map Reduce functions, Valid Frequent Singletons along with their respective associated existential support values were obtained. For every transaction, we emit all valid frequent singletonswith expSup values, present in that transaction. The key value is set to 1 for each key-value pair. Thus, our map function can be specified as follows: For each Tj  $\in$  partition of the uncertain Big data doemit <1, Set of {{x},expSup(x)} present in Tj>5

Now we use an algorithm that produces linear list data structure[2] to mine frequent non-singleton patternsfrom uncertain data. In this algorithm, the transactionwould contain items along with expected support. All transactions of the projected database are scanned andthe items are inserted in table in sorted manner, a pointer is maintained with each item and expected support is calculated for each entry in linear list.

Considering all the items and all the possible combinations from the item, the ones with expected support more than the minimum support are considered as frequent patterns others are discarded. Thus, this algorithm finds frequent non-singleton patterns from uncertain data with minimum time complexity by using a linear list data structure. [2]

The outputs of the mapper are sorted and grouped, thus providing with a key-value pair where key is 1 and value is a set of valid sets. Thus the reducer function derived from Patel et al.[2] is as follows:

For each Set of  $\{\{x\}, \exp Sup(x)\} \in Set of valid Sets Build linear list structure to find X Generate X and <math>\exp Sup(X)$ 

A higher-level abstraction viewpoint can be used to represent the second set of the map and reduce functions as follows:

map: <ID of transaction Tj, content of Tj>  $\rightarrow$  <1, Set of {{x},expSup(x)}> reduce: <1,Set of valid Sets> $\rightarrow$  list of <valid frequent {X}, expSup({X})>

Consider the following example, where the dataset comprises of transactions along with item sets and their probabilities.

T1	1:0.98	3:0.2	9:0.36	13:0.14	23:0.51	25:0.32
T2	2:0.87	3:0.4	9:0.67	14:0.75	23:0.44	26:0.76
T3	1:0.63	3:0.76	10:0.23	15:0.8	23:0.5	25:0.3
T4	2:0.06	4:0.7	9:0.21	15:0.89	23:0.59	27:0.64
T5	2:0.99	3:0.66	10:0.87	14:0.38	23:0.68	26:0.51
T6	1:0.36	3:0.43	10:0.03	13:0.49	23:0.78	25:0.28

The user-specified constraints are 1, 2, 4, 10, 23 and the given Min-Support is 0.8. The algorithm used here reads the dataset .After reading the first transaction, the first mapper imparts the output as <1:0.98> and <23:0.52>. For second transaction the output is <2:,0.87> and <23:0.44> ,it only takes those items that satisfy the user-defined constraints. Therefore, the first mapper produces the following result by reading one transaction at a time:

X→ invalid items 1:{0.98, 0.63, 0.36}, 2:{0.87, 0.06, 0.99}, 4:{0.7},10:{0.23, 0.87, 0.03}, 23:{0.51, 0.44, 0.5, 0.59, 0.68, 0.78}

The rest items along with probabilities which do not satisfy the user defined constraints are discarded like these ones:

 $3:\{0.2, 0.4, 0.76, 0.66, 0.43\}, 9:\{0.36, 0.67, 0.21\}, 13:\{0.14, 0.49\}, 14:\{0.75, 0.38\}, 15:\{0.8, 0.89\}, 25:\{0.32, 0.3, 0.28\}, 26:\{0.76, 0.51\}, 27:\{0.64\}$ 

The valid patterns that satisfied user-defined constraints are then shuffled and sorted. The first reducer re-reads this <1:[0.98,0.63,0.36]>, <2:[0.87,0.06,0.99]>, <4:[0.7]>, <10 : [0.23,0.87,0.03]>, <23:[0.51, 0.44, 0.5, 0.59, 0.68, 0.78]> and

#### Produces the output as

<1:1.97>,<2:1.92>,<10:1.13>,<23:3.5>, and the key pair value of <4:0.7> is discarded as it does not satisfy min-sup constraint(0.8).Therefore, the Valid Frequent Singleton patterns so generated are {1: 1.97, 2: 1.92, 10: 1.13, 23: 3.5}. For further processing, the algorithm uses the uncertain big database comprising of transactions consisting of items along with their probabilities and user defined constraints, i.e. 1,2,10,23,4 and min-support which is 0.8.Second Mapper remembers the valid singleton sets generated by the first Mapper Reducer function, in this example valid frequent singletons are 1,2,10,23. It sort singletons in decreasing order based on expected support value i.e. 23,1,2,10. It re-reads transactions from the uncertain big database in the sorted order of singletons and eliminates infrequent singletons, and outputs a list comprising of these singleton items with key value equal to 1. After reading the first transaction, the second mapper gives output as <1: {1:0.98, 23:0.51}>, it does not contain 3 or any other infrequent item. Similarly, after reading second transaction mapper function outputs {1: {2:0.87, 23:0.44}}. For third transaction, the mapper imparts the output as {1: {{1:0.63, 10:0.23, 23:0.5}} and so on. These pairs are then shuffled and sorted. Afterwards the reducer function reads <1: {frequent items in transactions}>. In 6 this example reducer function reads <1: {{1:0.98, 23:0.51}, 23:0.59}, {2:0.99, 10:0.87, 23:0.68}, {1:0.36, 10:0.03, 23:0.78}}>.

Reducer function then reads each sub-transaction and arranges it in order of singletons list which we sorted earlier. A linear list table is created which consist of all valid singletons and a pointer is maintained. Read first sub-transaction as {23:0.51, 1:0.98}, the first item in the transaction becomes key in the linear list table.

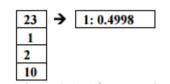


Figure 2.1: After scanning first Sub-transaction




Figure 2.2: After scanning second Sub-transaction

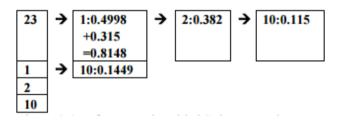


Figure 2.3: After scanning third Sub-transaction

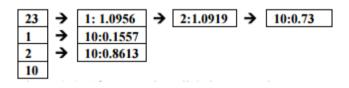


Figure 2.4: After scanning all Sub-transaction

From this table now generate all possible patterns and check their expected support value if it is greater than or equal to minimum support output that pattern as frequent non-singleton pattern. In our example patterns generated are: (23,1): 1.0956, (23,2): 1.0919, (23,10): 0.73, (23,1,2): 1.0919, (23,1,10): 0.73, (23,2,10): 0.73, (1,10): 0.1557, (2,10): 0.8613. From these patterns only (23,1), (23,2), (23,1,2), (2,10) satisfies minimum support condition. Hence, the algorithm finds total a total eight frequent patterns satisfying user specified constraints.

Total frequent patterns:

<1: 1.97, 2: 1.92, 10: 1.13, 23: 3.5, (23,1): 1.0956, (2,10): 0.8613, (23,2): 1.0919, (23,1,2): 1.0919>

This is how the frequent patterns are generated.

## IV. RESULTS

In this area, we assess our proposed calculation in mining client indicated requirements from questionable Big



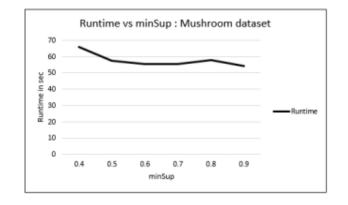
Volume: 05 Issue: 02 | Feb-2018

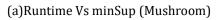
www.irjet.net

information. We utilized diverse benchmark datasets, which incorporate genuine datasets (e.g., mischances, connect4, and mushroom) from the FIMI Repository (http://fimi.ua.ac.be/). For our tests, the created information extend is around 1M exchanges with an normal exchange length of 10 things from an area of 1K things. As the above genuine and engineered datasets initially contained just exact information, we allocated to every thing contained in each exchange an existential likelihood from the range (0,1]. All tests were run utilizing it is possible that (I) a solitary machine with an Intel Core i5 4-center processor (1.73 GHz) and 8 GB of fundamental memory running a 64-bit Windows 10 working framework, (ii) bunch of machines with s=the comparative equipment design as said in (I). All variants of the calculation were executed in the Java programming dialect. The form of Apache Hadoop 2.6.0 was utilized.

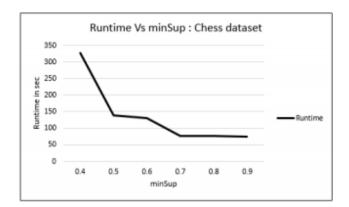
For examination reason, a product module called as 'SPMF Open-Source Data Mining Library' (http://www.philippefournier-viger.com) was utilized. This instrument has an inbuilt usefulness of permitting clients to choose the calculations which they want and after that their programming restores the normal come about in the wake of running that client indicated calculation. Utilizing this stage, a dataset having exact information was stacked into the FP-development calculation and those resultant examples were looked at with the examples produced by the proposed calculation. Additionally, a dataset, which was indeterminate, was run utilizing U-Apriori Algorithm and examples produced were contrasted and the examples produced by the proposed calculation. Resultant examples from both the results were observed to coordinate. Investigations were finished with 100% selectivity.

The advantages turn out to be more clear in Figs. 3(a)- (d). They demonstrate that, when selectivity diminished (i.e., less visit designs fulfill the requirements), runtimes moreover diminished, on the grounds that (I) less matches were returned by the delineate, (ii) less matches were rearranged and arranged by the decrease work, or potentially (iii) less requirement checks were performed. Fig. 3(e) Shows how the utilized calculation is speedier when contrasted with U-Apriori Algorithm acquired from SPMF Open-Source Data Mining Library.

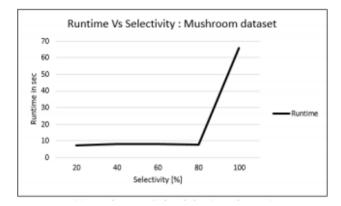


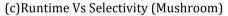


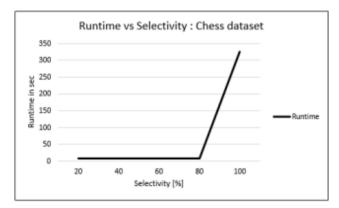
L



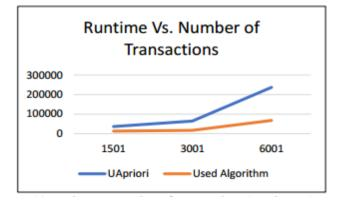
(b)Runtime Vs minSup (Chess)







(d)Runtime Vs Selectivity (Chess)



(e)Runtime Vs Number of Transactions (Mushroom)

Fig. 3. Experimental Results

ISO 9001:2008 Certified Journal

Т



## V. CONCLUSION:

Calculations existing today for the most part concentrate on affiliation examination empowered by mining fascinating examples from exact databases. In any case, there are circumstances in which information are dubious. for which not very many calculations have been made. The Items in every exchange of these probabilistic databases of questionable information are normally connected with existential probabilities communicating the probability of these things to be available in the exchange, influencing the look to space for mining from dubious information significantly bigger than mining from exact information. This issue declines as we begin working with Big information. Moreover, in some genuine applications, clients might be occupied with just a minor segment of this substantial pursuit space. To abstain from squandering heaps of time and space in figuring every single incessant example first and pruning uninteresting ones as a posthandling step, we have actualized a tree-based calculation that (I) enables clients to express their enthusiasm for terms of just hostile to monotone (AM) requirements and (ii) utilizes MapReduce to dig dubious Big information for visit designs that fulfill the client determined limitations. Hence, this calculation restores all and just those examples that are intriguing to the clients.

## ACKNOWLEDGEMENT

We might want thank and offer our profound thanks to our venture manage Prof. Smita Dandge for her direction and bolster We stretch out our thankfulness to every one of our Professors of Computer office from Thakur Polytechnic, for all the guidance we got for our undertakings.

### REFERENCES

[1] Uncertainty Handling and Quality Assessment in Data Mining (Advanced Information and Knowledge Processing) Hardcover – June 26, 2003 by Michalis Vazirgiannis (Author), Dimitrious Gunopulos (Author).

[2] Big Data Management and Processing Kuan-Ching Li, Hai Jiang, Albert Y. Zomaya

[3] C.K.-S. Leung, "Mining uncertain data," WIREs Data Mining and Knowledge Discovery 1(4):316–329, July/Aug. 2011.

[4] S. Madden, "From databases to big data," IEEE Internet Computing, 16(3): 4–6, May–June 2012.

[5] A. Azzini & P. Ceravolo, "Consistent process mining over Big data triple stores," in IEEE Big Data Congress 2013, pp. 54–61.