DESIGN AND FABRICATION OF COCONUT DEHUSKING MACHINE

Amal PV¹, Sibin Sebastian², Abhiram Babu E³, Albin Jose Saibu⁴, Prof. Sony Kuriakose⁵

^{1,2,3,4} B.Tech Student, Dept. of Mechanical Engineering, Mar Athanasius College of Engineering, Kerala, India ⁵Professor,Dept.of Mechanical Engineering, Mar Athanasius College of Engineering, Kerala, India ***

Abstract : Coconut husk is used in coir industry, shell as a fuel, copra as food, coconut water as nutritious liquid. The dehusking of a coconut is regarded as the most time consuming, tiring, and difficult operation to perform and involves much human drudgery. Dehusking with traditional hand tools like machete or a spike depends on the skill of worker and involves training. Nowadays there is shortage of such skilled workers. The mechanized or the power operated machines are developed to eliminate the drawbacks of manual tools. This present work aims to design and develop a semiautomatic coconut dehusking machine with eliminating the above mentioned drawbacks of the existing tools and machines. The machine conceived shall have main parts like dehusking unit mounted on a frame with electric motor as a power source along with speed reducing unit. The dehusking unit shall have a pair of cylindrical rollers with types (cutting pins) on its surface. These rollers will rotate in opposite direction with different speeds so that the tynes will penetrate into the husk and tear it away from the shell. The proper tearing of husk from shell occurs when the coconut offers good mesh with the tynes and it depends on the depth of insertion of nut into rollers and profile of tynes. Also the suitable profile of tynes is required for effective dehusking. These tynes shall be attached to the cylinders with fasteners so that replacement can be easily done.

Key Words: coconut, dehusking , tynes , husk , cylinders

1. INTRODUCTION

This coconut dehusking machine peels off the coconut husk from coconut fruit to obtain dehusked coconut fruit with the help of two rotating rollers having spikes on their periphery. The coconut is placed in between the rollers lengthwise. The rollers are driven at two different speeds with help of gears and powered by electric motor. The rotational speed of two rollers should be different so that the coconut can be turned by means of this differential speed. The spikes penetrate into the coconut husk and further rotation of rollers result in peeling of the husk. The husk which is peeled off are pulled downwards by the rollers. After a 360° rotation of the coconut, the husk will be removed completely and the fruit can be taken out.

1.1 LITERATURE REVIEW

Currently there are different methods for dehusking of coconuts. These methods generally includes, coconut dehusked manually using either a machete or a spike. These methods require skilled labour and are tiring to use. Attempts made so far in the development of dehusking tools have been only partially successful and not effective in replacing manual methods. The reasons quoted for the failure of these tools include unsatisfactory and incomplete dehusking, breakage of the coconut shell while dehusking, spoilage of useful coir, greater effort needed than manual methods, etc

Venkataramanan SA studied about the physical and geometrical aspects of coconut by using universal testing machine results. He published the UTM results of coconut in "Design and Development of Automated Coconut Dehusking and Crown Removal Machine" which was found to be very helpful.

A brief study conducted by H Azmi on the need and importance of coconut dehusking machine in agriculture industries shows the relevance of the fabrication of machine for both small scale and large scale industries.

Journal paper " Design and fabrication of coconut dehusking machine" published by M D Akhir give the design details and overall working performance of an internal combustion powered coconut dehusking machine. It discuss a very powerful machine which has a dehusking rate of 250-300/hour.

1.2 OBJECTIVES

- To design a coconut dehusking machine
- To fabricate the coconut dehusking machine
- To improve number of nuts produced per hour
- To analyze spiked roller unit with the help of ANYSIS software

2. METHODOLOGY

2.1 COMPONENTS AND DESCRIPTION

This project consists of the following components to fulfill the requirements of complete operation of the machine.

- Single phase induction motor
- Spiked roller
- Spur gear
- Frame
- Bearing
- Worm gear

2.2 DESIGN PROCEDURE - CAD

The model of coconut dehusking machine is created by using SOLIDWORKS 2016.

International Research Journal of Engineering and Technology (IRJET)e-INJETVolume: 05 Issue: 04 | Apr-2018www.irjet.netp-

e-ISSN: 2395-0056 p-ISSN: 2395-0072



Fig 1: render image of machine in solidworks 2016



Fig 2: Final Assembly

2.3 COMPONENTS SPECIFICATIONS

Frame		
Height	:	780 mm
Dimensions		: 330 x 360 mm
Material	:	Mild Steel
Worm gear		
Material	:	Cast iron

Speed ratio : 13 : 1				
AC Motor				
Current : 2.5A				
Voltage : 230 V AC				
Output Speed : 60 RPM				
Speed in rotor : 1440 RPM				
Phase : Three Phase				
Spiked Roller				
Inner Diameter : 25 mm				
Outer Diameter : 50 mm				
Type : Mild Steel				
Bearing used				
Bearing number : SKF 6006(deep groove ball bearing)				
Inner race bore : 20mm				
Outside diameter : 45mm				
Width : 12mm				
Spur Gears				
Material:Stainless steel				
Gear G1 Gear G2				
Pitch diameter = 40 mm Pitch diameter = 110 mm				
Number of teeth= 24 Number of teeth = 56				
Plane width = 24mm				
Module = 40/24 = 1.67 mm				
Gear G3 Gear G4				
Pitch diameter = 45 mm Pitch diameter = 110 mm				
Number of teeth = 18 Number of teeth = 56				
Plane width = 24mm				
Module = 2.5 mm				
Gear G5 Gear G6				
Pitch diameter = 110 mm Pitch diameter = 110 mm				
Number of teeth = 36 Number of teeth = 48				
Plane width = 20 mm				
Module = 3.05 mm				
Spike				
Material:Stainless steel				
Diameter=15mm Height=25mm				
Spike height=12.5mm				

3. DESIGN ANALYSIS - ANSYS WORKBENCH

Structural analysis is done through ANSYS WORKBENCH 16.2.

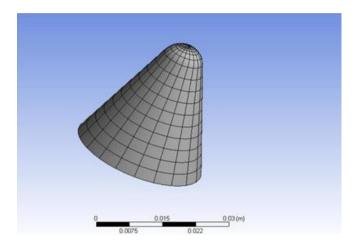
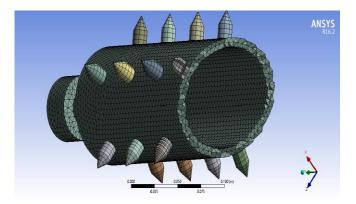


Fig 3: meshing of spike



Ξ	Statistics	
	Nodes	183601
	Elements	95179
	Mesh Metric	None

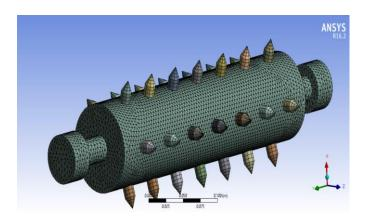


Fig 4:Meshing of roller

BOUNDARY CONDITION

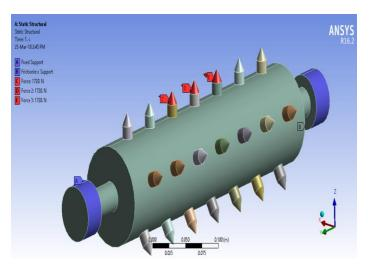
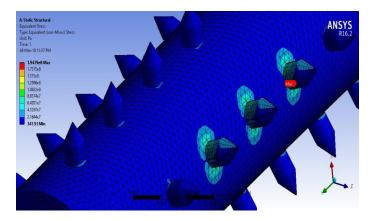



Fig 5: boundary conditions of forces acts on spikes

ANSYS RESULT



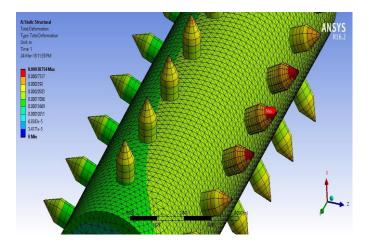
Maximum equivalent stress = 190 MPa




Maximum Equivalent strain = 0.0098



International Research Journal of Engineering and Technology (IRJET)e-ISSN: 2395-0056Volume: 05 Issue: 04 | Apr-2018www.irjet.netp-ISSN: 2395-0072



Total deformation = 0.03mm



Maximum Equivalent stress = 137 MPa

4. FABRICATION

The design was analysed and approved, then we started the fabrication part. The fabrication includes the fabrication of roller with spikes and gears.



Fig 6:roller with spikes

Fig 7:speed reduction unit



Fig 8: Fabricated model

5. CONCLUSION

A low cost coconut dehusking machine has been fabricated. The machine is appeared to be feasible, pollution less, economic. Number of nuts produced per hour depends upon the slack time and speed of roller units. Number of nuts dehuksed per hour is found to be 220 nuts which is above other existing similar machines.

REFERENCES

- 1) Design Databook Volume 2 by Prof. D Linagiah
- Design and performance of a coconut dehusking machine: H. Md Akhir¹, N. Ahmad , A. Taufik, M.JShahmihaizan, A. Aris and B. Saleh
- 3) Design and Fabrication of Single Roller Coconut Dehusking Machine:Dr. A.V.Vanalkar, Piyush B. Raut, Vandana L.Nanwani ,Sabyasachi Sarkar, Dhawal V. Motghare, Rahul R. Dabhade, Shubham K. Wanode.

Volume: 05 Issue: 04 | Apr-2018

IRJET

- 4) Design and Development of Automated Coconut Dehusking and Crown Removal Machine Venkataramanan Sa, Abhinav Ram Bb, Rahul Rc
- Design and Development of a Coconut De-Husking Machine (Machine Component Design)H. Azmia, A.
 B. Sanuddinb, M. Z. Zakimic, M. S. Jamalid, H. Radhwane, A. N. M. Khalilf, A.N. A. Akmalg and A. F. Annuarh.
- 6) Design and Fabrication of Automatic Coconut Dehusking Machine Abishek.Da, Aravind.Sa, Arun Koushika, Karthick.M and Priyadharsini.Sb
- 7) Design And Fabrication Of Coconut De-shelling Machine 1 Mr. Pankaj k. Pande, 2 Prof. Vikrant .D. Dhopte, 3 Dr. C. C. Handa
- 8) Abi Varghese, Jippu Jacob, A Study on the KAU Coconut Husking Tool, 978-1-4799-5202-1/14, IEEE, 2014