Efficient Mining and Scheduling for Emergency case using SVM Classification

V.Eyamini Kowsalya¹, J.Sudha²

¹PG Scholar, Department of Computer Science and engineering, A.V.C College of Engineering, Tamil Nadu ²Associate professor, Department of computer science and engineering, A.V.C College of Engineering, Tamil Nadu. ***

Abstract - *RFID* systems are used to produce data that can be efficient mined through data mining methods for knowledge discovery and obtaining . Therefore, only if an efficient mining technique is used to stored information it can be helpful by using an hospital environment. The RFID data set is taken the entry and exit time of the details of a doctor's record to scheduling the event for particular doctor using associative mining algorithm the event are scheduled in existing system. The RFID data set of a one week record of hospital environment are taken as the training set and the patient symptoms as the test set in analysis path. The particular doctors are assign to the patient, also classifying the doctor information in emergency cases are done using SVM classification. To support the large volumes of input data, this proposed framework is implemented done requesting report is generated to the doctor is done in proposed system.

Key Words: RFID, Data Mining, associative mining, Apriori, Hierarchical clustering ,k-medoids, SVM.

1. INTRODUCTION

In this paper mining of data set are collected through radio frequency identification (RFID) from hospital administration systems. An event schedule is a list of planned activities or things to be done, showing the entering and exiting times of one week record of doctors. An RFID system consists of tags using those tag in and out time, doctors_id, days are typically they linked to an information system [3], [4]. Therefore RFID systems are used to basically produce data that can be mined through data mining methods for knowledge discover and obtaining actionable insights. Data mining is now a days the growing in computer science where the goal is to uncover hidden information typically large and complex heap of thing [8]. There exist a group of data mining methods that can be applied depending on the size and structure of the data that are handled. Data mining can thus be considered as gall which encompasses a collection of coalescunt (interrelated) and interacting tools, including clustering, classification association mining, network analysis, data visualization, as well as others. A significant RFID data from diverse are integrated and cleansed to reduce data redundancy and errors [6]. In real-time information technology has generated and used massive amount of databases and stored large data in various areas. The methods in databases and information technology has given rise to improve to store and using of previous database their calculation are done. Data mining is a process of extracting previously unknown and process able information from massive databases and using it to make

decision mainly in business. It is also called as knowledge discovery process, data mining should be used as exclusive for the discovery stage of the KDD process.

Data mining is the major part of the knowledge discovery process. In this, process it consist of the following steps Data selection, Data cleaning, Data transformation ,Predictive model and Descriptive model are used in it. The data mining and KDD often used apparently intentical because data mining is the main crucial part of knowledge discover process. The term Knowledge Discovery in Databases or KDD for short refers to the big process of finding knowledge in data and also emphasizes that of a high-level application of particular data mining methods. It is the aim of researchers to have knowledge about the databases, machine learning, statistics, artificial intelligence, data visualization and knowledge acquisition for expert systems. The unifying goal of the KDD process is to extract knowledge from data from the context of large data bases. Therefore it can be done by using data mining algorithms to extract and then identify the deemed knowledge, according to the specifications of measures and thresholds using a database along with any required preprocessing and transformations of that database.

2. EXISTING SYSTEM

In many cases, Associative mining algorithm still faces hard challenges in both efficiency and competence, nevertheless efficiency of mining the whole set of sequential patterns has been enhanced considerably. On the one hand, in a large database there could be a huge quantity of sequential patterns. Only a small subset of such patterns often interests a user. By presenting the complete set of sequential patterns the mining result would be tough to understand and hard to employ.

Here an efficient algorithm that generates all significant association rules between items in the database[1].Usually, the sequential pattern mining approaches are either generate-and-test (also known as Apriori) or pattern growth (also known as divide-and-conquer) or vertical format method approach. Processes such as genetic combination, mutation, and natural selection in a design based on the concepts of evolution are used by the optimization techniques. Even efficient algorithms that have been proposed for mining, it can be found that mining large amount of sequential patterns from huge databases is a computationally expensive task. In this work, an effective data mining system that generates the optimum sequential pattern is proposed. The main aim of the exploration is to develop a utility considered RFID data mining technique.

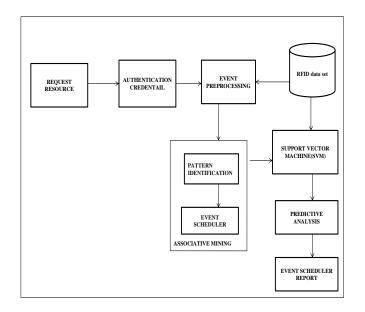


Fig.1.Flow diagram

2.1. RFID Data Preprocessing

In this module the user can enter the resource request about the diseases and these request are send to the authentication credential from the authentication credential using the authentication code only identifies the main system. The main system that consist of RFID data set entry and exit time of one week records of the doctors list that is represented in below Fig.2.

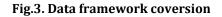
Select the RFID Dataset	C:\Users\Yamini\Desktop\PR0JECT\data-001
RFID TAG Data	Browse Submit Close
<pre>wind out out out out out out out out out out</pre>	
urn.001.01.stc069.1004.0352 urn.001.01.stc069.1004.0352 urn.001.01.stc070.0445.0817	

Fig.2.RFID tag dataset

2.2 .Pattern Identification

Hierarchical clustering algorithm is of two types. Agglomerative Hierarchical clustering algorithm or AGNES (agglomerative nesting) and Divisive Hierarchical clustering algorithm. Hierarchical cluster analysis is a method of cluster analysis which seeks to build a hierarchy of clusters. Agglomerative is a bottom up approach Agglomerative Hierarchical clustering .This algorithm works by grouping the data one by one on the basis of the nearest distance measure of all the pairwise distance between the points. By repeating distance between the point is recalculated but which distance to consider which group that has the same point.

	'Header Text'	'Day'	'Category'	'Tag_ID'	'Entry_Time'	'End_Time'
	um	Sunday	Surgeon	stc001	10:33	02:44
	um	Sunday	Surgeon	stc002	10:39	02:21
	um	Sunday	Surgeon	stc003	11:20	02:46
	um	Sunday	Surgeon	stc004	11:20	02:46
	um	Sunday	Surgeon	stc005	05:44	09:58
	um	Sunday	Surgeon	stc006	05:44	09:58
	um	Sunday	Surgeon	stc007	11:26	03:23
	um	Sunday	Surgeon	stc008	11:26	03:23
	um	Sunday	Surgeon	stc009	11:50	02:35
	um	Sunday	Surgeon	stc010	11:50	02:35
	um	Sunday	Surgeon	stc011	04:32	09:00
	um	Sunday	Surgeon	stc012	04:32	09:00
	um	um Sunday	Surgeon	stc013	10:14	03:25
	um	Sunday	Surgeon	stc014	10:14	03:25
	um	Sunday	Surgeon	stc015	10:38	02:37
	um	Sunday	Surgeon	stc016	10:38	02:37
	um	Sunday	Surgeon	stc017	05:19	09:02
						,



2.3.Data Classsification

Here we use classification as Association rule algorithm is a prominent and a important method for determining relations among variables present in a large databases. Apriori algorithm is a classical algorithm in data mining. It is used for mining frequent data and relevant association rules.

APRIORI ALGORITHM

Apriori algorithm is a classical algorithm in data mining. It is used for mining frequent data and relevant association rules. It is fabricate to operate on a database containing a lot of transactions, for instance, data brought by hospital environment in a doctor. A key concept in Apriori algorithm is the not a subset of the real numbers with real values of the support measure. It assumes that (i)All subsets of a frequent data must be frequent (ii)Similarly, for any infrequent data, all its supersets data must be infrequent too. The Apriori algorithm was the first algorithm used to generate association rules. The pass of the algorithm simply counts of the data occurrences to determine the large 1-data.[2]A subsequent pass, say pass k, consists of two phases. First, the large datasets Lk-1 found in the (k-1)th pass are used to generate the patients datasets Ck, using the apriori-gen function.

- For a k item set to be frequent, each and every one of its items must also be frequent.
- To generate a k-item set: Use a frequent(k-1)item set and extend it with a frequent 1-itemset

General Process of the Apriori algorithm

The entire algorithm can be divided into two steps:

Step 1: Apply minimum items to find all the frequent sets with k items in a database.

Step 2: Use the self-join rule to find the frequent sets with k+1 data with the help of frequent k-datasets. Repeat this process from k=1 to note the where self-join rule is applied. This approach of extending a frequent itemset one at a time is called the "bottom up" approach.

3. PROPOSED SYSTEM

In proposed system implementation of hospital environment filter doctor availability using in and out time. Therefore it can be extended such that it encompasses available data mining algorithms and techniques. Using k-medoids Clustering it they group the availability of doctors within the entry and exit time are filtered and then verify that the doctor available at the present day .also cluster that the doctor by symptoms even by giving the test set event like date and timing the are done only the k-medoids clustering which is the unsupervised learning process. Next process is done by using the Support Vector Machine classification it classify mainly the doctor for emergency case.

Only the admin which consist of the training set (i.e.,) the doctors entry and the exit time and also the patient details .here, we use the patient symptoms as the test set it consisting of the name, ward number and category. In case if the patient have any high blood pressure or any emergency occurs by the symptoms using SVM classification the doctor will be assign to the patient Fig.3.

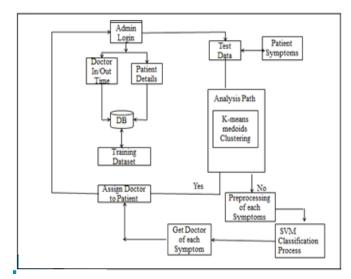


Fig.3.Flow diagram for emergency case

Therefore, doctor will be allotted at the emergency case at that time. Generating a report request will be send to the doctor immediately by the admin.

4. EXPERIMENTAL RESULT

Event scheduler

Age	30			
Symptoms	chest pain			
Date	23/11/2017			
Time	10:00 AM		Schedule	Close

Retrieved results

Heuristics 2, Dr. Ajay Rathod, C 25, Dr. Denney, Card 46, Dr. Hemarth Raj 60, Dr. Kenar, Cardo	- Detection Oustering and loggy	Classification
65, Dr. Mendelson, C 85, Dr. Sanyam Gadi	Cardiology ogy ardiology	
Senvice Provided_you Heuristics Detection R	ur code is vdo985 equest Sert	
	Pettern Module Pettern Module Pettern Module Pettern Module Canact with Pettern Module Canact with Pettern Module Canact with Pettern Module Pettern	Patient Name Anglo Ward Na. 24 Emrgrave Schender Cardinlage Cardinlage Schulzstr

5. CONCLUSION

Thus in this paper efficient mining and scheduling for emergency case in the hospital environment using Support vector machine it generate the report request is send to the doctor through the admin. During the emergency case of in patient using the patient symptoms as the test set doctor available at the time period is allotted using the emergency scheduler request are also generate to the particular doctor. Only by using hierarchical clustering the doctors at time period are allocate in the existing system but here in proposed system using the k-medoids many process the doctors are clustered .Also by using the data mining techniques this emergency scheduler is processed.

REFERENCES

[1] R.Agarwal ,T.Imielinski and A.Swami, "Mining associative Rules between sets of items in large databases" ACM SIGMOD,Rec,Vol22no.2,pp.207-216,1993.7

[2] R. Agarwal and R. Srikant, "Fast algorithms for mining association rules," in Proc. 20th Int. Conf. Very Large Data Bases (VLDB), vol. 1215.Santiago, Chile, 1994, pp. 487.

[3] J. C. Augusto, H. Nakashima, and H. Aghajan, "Ambient intelligence and smart environments A state of the art," in Hand book of Ambient.

[4] W. Chang, D. Zeng, and H. Chen, "A stack-based prospective spatial temporal data analysis approach," Decision. Support Syst., vol 45, no. 4, pp. 697–713, 2008.

[5] J.Han, M.Kamber and J.Pei, "Data Mining :Concepts and Techniques, 3rd ed. Burlington, MA, USA: Morgan Kaufmann,2011.

[6] J.Han, H. Gonzalez, X. Li, and D. Klabjan, "Warehousing and mining massive RFID data sets," in Advanced Data Mining and Applications. Heidelberg, Germany: Springer, 2006, pp. 1–18.–499.

[7] A. Ilic, T. Andersen, and F. Michahelles, "Increasing supply-chain visibility with rule-based RFID data analysis," IEEE Internet Computer. Vol. 13, no. 1, pp. 31–38, Jan./Feb. 2009.

[8] C. K. H. Lee, K. L. Choy, G. T. S. Ho, and K. M. Y. Law, "A RFID based resource allocation system for garment manufacturing," Expert Syst. Appl., vol. 40, no. 2, pp. 784–799, 2013

[9] J. Lyu, Jr., S.-Y. Chang, and T.-L. Chen, "Integrating RFID with quality assurance system—Framework and applications," Expert Syst. Appl., vol. 36, no. 8, pp. 10877–10882, 2009.

[10] E. Masciari, "A framework for outlier mining in RFID data," in Proc. 11th Int. Database Eng. Appl. Symp. (IDEAS), Banff, AB, Canada, 2007, pp. 263–26.

[11] A. Oztekin, F. M. Pajouh, D. Delen, and L. K. Swim, "An RFID network design methodology for asset tracking in healthcare," Decision. Support Syst., vol. 49, no. 1, pp. 100–109, 2010.

[12] T. Sun et al., "An efficient hierarchical clustering method for large datasets with Map-Reduce," in Proc.

Int. Conf. PDCAT, Higashi hiroshima, Japan, 2009, pp. 494-499.

[13] W. Wen, "An intelligent traffic management expert system with RFID technology," Expert Syst. Appl., vol. 37, no. 4, pp. 3024–3035, 2010.