# Machine Learning based Face Recognition System for

# **Virtual Assistant**

Praahas Amin<sup>1</sup>, Prithvi<sup>2</sup>, Roshni Fernandes<sup>3</sup>, Shivaraj S B<sup>4</sup>, Sneha P<sup>5</sup>

<sup>1</sup>Assistant Professor, Dept. of Information Science Engineering, Sahyadri College of Engineering and Management, Karnataka, India

<sup>2,3,4,5</sup>Student, Dept. of Information Science Engineering, Sahyadri College of Engineering and Management, Karnataka, India

\*\*\*\_\_\_\_\_

**Abstract** - This project aims to provide enhanced security by allowing a user to know who is exactly accessing the system using facial recognition. The system allows only authorized users to gain access. Python is a programming language used along with Machine learning techniques and an open source library which is used to design, build and train Machine learning models. Interface mechanism is also provided for unauthorized users to register to gain access with the prior permission from the Admin.

*Key Words*: Machine Learning, Face Recognition, Classification, Face Detection, Feature Extraction.

# **1. INTRODUCTION**

This chapter characterizes the introduction of the project Machine Learning Based Facial Recognition System for Virtual Assistant.

Machine Learning is the core part of Artificial Intelligence. Artificial Intelligence is concerned with the design of machines that possess the abilities concerned with humans. In Machine Learning Based Facial Recognition System for Virtual Assistant project, machine learning techniques are used to detect and recognize faces. Here there are two types of users -authorized user and unauthorized user. During the training process the user stands in front of the camera which takes multiple images of him/her. The captured images undergo a face detection process. This process detects faces in the images. The detected faces undergo preprocessing process which is used to reduce the dataset. The preprocessed images undergo feature extraction process which is used to extract facial characteristics. These facial features are then stored in the system. This entire process is carried out under the supervision of the admin.

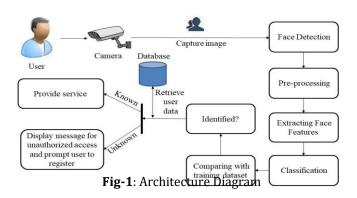
Face detection, preprocessing and feature extraction are the processes that take place in the testing phase. The extracted facial features are then used for classification. The process of classification classifies data into predefined classes. After classification the face is identified as a authorized user or unauthorized user. If it is an authorized user, he/she is given access to the system. The user can then avail the services of the virtual assistant. The virtual assistant provides services like fetching information from Wikipedia. In case of an unauthorized user, he/she is prompted to register with the admin. The register process includes capturing images of the user under the supervision of the admin.

#### **2. PROBLEM STATEMENT**

"Machine Learning Based Face Recognition System for Virtual Assistant" identifies a user(authorized/unauthorized) by using face recognition. Authorized user provides service. Unauthorized user is provided a prompt to register with the admin.

# **3. ARCHITECTURE OF THE PROPOSED MODEL**

Architecture Diagram shows the relationship between different components of a system. The figure shows the architectural diagram of the proposed system.



The proposed system consists of a camera that captures images of a user. These captured images are then sent to the Face Recognition System(FRS) which further does preprocessing, face detection and feature extraction. Classification step is used to identify whether the user is authorized or not. If it is an authorized user, service is provided to it in the form of virtual assistant. Otherwise, the user is prompted to register with the admin.

Volume: 05 Issue: 05 | May-2018

IRIET

www.irjet.net

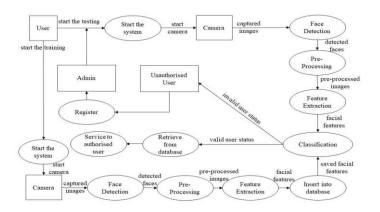


Fig -2: DataFlow Diagram

A dataflow diagram gives a graphical representation of a flow of data through the system. It is used to provide an overview of the system. In the proposed system user and camera acts as external entities. During the training process the camera is used to capture the images. The captured images are the send to face detection process which gives the detected faces a the output. These are further sent to the preprocessing process which reduces the data set. The preprocessed images are sent to the feature extraction process which gives facial features as the output which is then saved in the system. During the testing phase face detection, preprocessing, feature extraction is carried out along with classification process, the classification process is used to detect the user's status. If it a valid user he/she is provided with service in the form of virtual assistant. If it is a invalid user he/she is prompted to register with the admin.

# 4. METHODOLOGY

This section tells about the implementation of the proposed system.

# 4.1. Pseudocode for Recognition

- 1. Capture user image
- 2. Create result folder
- 3. Create result folder if not exist
- 4. Write images to the result folder
- 5. For that image in the folder
- Detect face 6.
- 7. If no face detected
  - a. Delete image
- 8. EndIf
- 9. Append all faceid
- 10. Identify the detected face
- 11. If not identified
  - Request to register a.
  - Call admin.py b.

#### Else 12.



**Impact Factor value: 6.171** 

ISO 9001:2008 Certified Journal

- Connect to database Get username from database
- d. Print recognised username

Get personId

Call va.py e.

a.

b.

c.

- 13. EndIf
- 14. EndFor

# 4.2. Pseudocode for Register

- 1. Input username
- Create four digits random number 2.
- 3. Create person Id
- 4. Print person Id
- Insert value into database 5.
- Create dataset folder 6.
- 7. Capture images
- 8 Write images into dataset folder
- 9. For each image in dataset folder
  - Detect face a.
  - If no face is detected h
    - i. Delete face
  - Else C.
    - i. Add face to person Id
    - ii. Print result
    - iii. Train person groupId
    - iv. If successful
    - Print ("Successfully trained") v.
    - vi. Else
    - vii. Print("Unsuccessful")
- 10. EndFor

# 5. RESULTS AND ANALYSIS

This section tells about the output of our project.

# 5.1. Recognition Accuracy

The underlying graph shows the recognition accuracy. X axis is the number of the images and Y axis is the con dent measure. If the percentage value is 50% or more then faces are correctly recognized.




Fig 3 - Recognition Accuracy

© 2018, IRJET

# 5.2. Recognition Time

This graph shows the recognition time. X axis is the number of the images and Y axis is Time in seconds.

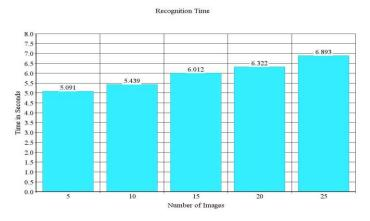


Fig 4 – Recognition Time

# **6. CONCLUSION**

The proposed system ensures that only an authorized user can access the system and avail the services of Virtual Assistant. The benefits include tighter security, ease of access and usage even by a physically handicapped person.

# **7. FUTURE WORK**

For future work, we propose iris recognition which has higher accuracy. We would also want the services of the Virtual Assistant to be provided even in offline mode.

# ACKNOWLEDGEMENT

It is with great satisfaction and euphoria that we are submitting the paper on "Machine Learning based Face Recognition System for Virtual Assistant". We are profoundly indebted to our guide, Mr. Praahas Amin, Assistant Professor, Department of Information Science & Engineering, for innumerable acts of timely advice, encouragement and we sincerely express our gratitude. We also thank him for his constant encouragement and support extended throughout. Finally, yet importantly, we express our heartfelt thanks to our family & friends for their wishes and encouragement throughout our work.

# REFERENCES

- [1] Jiachen Chen and W.Kenneth methods Jenkins, \Facial Recognition with PCA and Machine Learning Methods" in 2017 IEEE and 60th International Midwest Symposium on Circuits Systems (MWSCAS), ISSN (e):1558-3899, pp.973-976, August-2017.
- [2] Tussanai Parthornratt , Natchaphon Burapanonte, Wisarute Gungarueg,\People Identi cation and

Counting System using Raspberry Pi" in 2016 International Con-ference on Electronics, Information, and Communications(ICEIC), ISSN(e):978-1-4673-8016-4, pp. 1-5, January-2016.

- [3] Loredana Stanciu and Florentina Blidariu, \Emotional states recognition by in-terpreting facial features " in2017 E-Health and Bioengineering Conference(EHB), ISSN(e):978-1-5386-0358-1, pp. 273-276, June 2017.
- [4] Ishita Gupta, Varsha Patil, Chaitali Kadam and Shreya Dumbre, \Face detection and recognition using Raspberry Pi" in 2016 IEEE International WIE Conference on Electrical and Computer Engineering(WIECON-ECE), ISSN(e):978-1-5090-3745-2, pp. 83-86, December 2016.
- [5] Khadija Lekdioui, Yassine Ruichek, Rochdi Messoussi, Youness Chaabi and Raja Touahani, \Facial expression recognition using face regions" in 2017 International Conference on Advanced Technologies for Signal and Image Processing(ATSIP), ISSN(e):978-1-5386-0551-6, pp. 1-6, May 2017.
- [6] Leonid Ivanovsky, Vladimir Khryashchev, Anton Lebedev and Igor Kosterin, "Facial expression recognition algorithm based on deep convolutional neural network", 2017 21<sup>st</sup> Conference of Open Innovations Association (FRUCT), ISSN (e):978-952-68653-2-4, pp. 141-147, November 2017.
- [7] Michael Biaha and James Rumbaugh,"Object-Oriented Modeling and Design with UML",Second Edition, Pearson Publication.