# Structural Failure Prediction for Multi-Storey RC Buildings using ANN

Mohd. Changez Khan<sup>1</sup>, Dr. Raghvendra Singh<sup>2</sup>

<sup>1</sup>M.Tech Scholar (Structure), Department of Civil Engineering, UEC Ujjain, India <sup>2</sup>Professor, Department of Civil Engineering, UEC Ujjain, India \*\*\*

Abstract – Structural defect prediction in RC buildings, especially multi-storied buildings has long been an active area of research among structural engineers. While several standards pertaining to different geological conditions are available and are adhered to while structural design, yet it has been seen that due to external factors and noncompliance with exact standards, there exists a chance of building failure. Conventional techniques rely on pre-defined standards, but due to minute details and random nature of values, it is difficult to find regular relations or patterns among them. In this paper, standardized RC building data has been used to train an artificial neural network and subsequently is has been used to test the neural network model for predicting building failure. A total number of fifty RC buildings have been utilized for data mining. As a standard convention, 70% of the data has been used for training and remaining 30% data has been used for testing and validation. It has been found that the designed ANN structure predicts with approximately 97% accuracy which can be attributed to the efficacy of the Bayesian Regularization algorithm used for employing back propagation in the designed ANN structure. It may possible that the present research or proposed methodology using ANN technique may provide a guideline to detect defect or failure prediction in structural RC buildings with high accuracy.

Key Words: Structural failure prediction, artificial neural networks, back propagation, Scaled conjugate gradient, mean square error, accuracy.

# **1. INTRODUCTION**

This Structural failure prediction has always remained a challenging aspect of structural design. The issue becomes even more daunting in case of multi storey RC buildings. With the advancements in structural design, the need for failure needs to prediction of be addressed. Conventionally, statistical methods were used for failure prediction, but with increasing complexities in designs and relevant parameters, predicting failure with high accuracy becomes extremely tedious and difficult. [4] Hence researchers started investigating alternatives for high accuracy prediction.[7] As it turned out, using Artificial Intelligence for such a data mining, analysis and prediction mechanism came forth as a promising technique for the same. The flow of such a data mining and analysis paradigm is shown below in Figure 1.

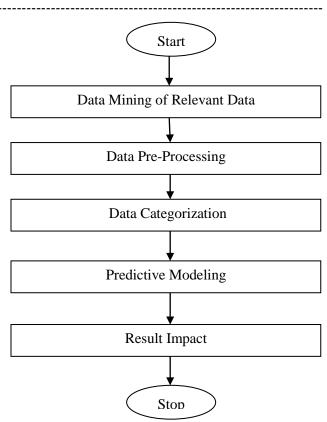


Fig-1. Basic data mining and predictive modeling approach

One of the techniques that are used these days, the use of artificial intelligence to accomplish tasks which are complex but need human intervention. Data mining is an application of knowledge process within which skilled patterns and knowledge is extracted. [3] The extracted information is subsequently used in real time applications for creating decisions. Analyzing enormous amounts of mined data can be daunting for mechanisms depending completely on human intervention. Hence it's is being thought for that such applications can be better handled using artificial intelligence. The practical structure that is used to implement artificial intelligence is called an artificial neural network (ANN). A brief introduction of ANN is discussed in following subsequent section.

## 2. ARTIFICIAL NEURAL NETWORKS

An artificial neural network tries to emulate the human brain which is a natural neural network. Neural networks are gaining immense importance due to the fact that they can be used to implement artificial intelligence. The artificial neural network paradigm is similar to the human

© 2018, IRJET

**Impact Factor value: 6.171** 

Volume: 05 Issue: 05 | May-2018

www.irjet.net

brain in the following ways such as it has a highly nonlinear structure, it can accept data in a parallel manner and it can learn and adapt synonymous with the human brain's nature. [3] The non linear structure augments the fact that the neural network doesn't treat all inputs similarly which is a fundamental attribute of the neural network. This helps in changing or updating the weights of the ANN depending upon the importance of a particular input in its capability of affect the output. Accepting data in parallel helps in parallel processing and high speed of the ANN resembling the nature of the human brain in accepting data in parallel form various body parts. The mathematical counterpart of the biological model for a neural network is presented in the Fig-2.

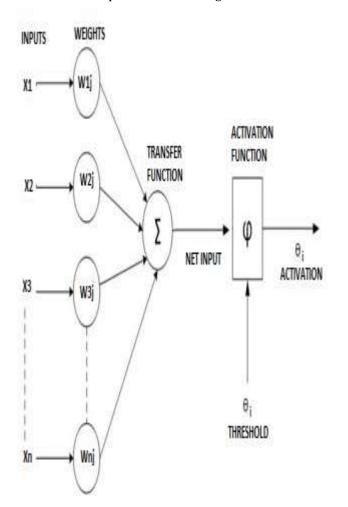


Fig-2 Mathematical counterpart of the biological model for a neural network

The fact that the neural network can accept and process data in parallel ensures high speed of operation of the neural network. The learning and adapting capability of the neural network ensures the fact that data can be processed at a high speed. These three attributes make the artificial neural network perform tasks generally needing human intervention. The output of and ANN can be represented by Equation 1:

$$y = \sum_{i=1}^{n} x_i \cdot w_i + \phi \tag{1}$$

Where,

Y denotes output of the ANN,

X denotes the inputs to the ANN,

w denotes the weights of the ANN and

φ denotes the bias.

The weights keep changing or adapting as the neural network keeps learning or training through the epochs or iterations.

The bias is the additive logic needed to find the relation in the training input data.

# 2.1 Back Propagation in ANN

Back propagation in ANN corresponds to the ANN structures where predictive errors are fed back to the neural network so as to make the ANN learn better and faster. The most important attribute is the ANN is the capability to learn and adapt. It can be thought of a mechanism in which the weights are updated in such a way that errors in predictive classification keep reducing in successive iterations. This resembles the human attribute of improving in successive steps. Back propagation is found to reduce errors much faster than feed forward neural networks.[12]While various types of neural networks can be designed, yet one of the most effective forms of neural networks is the mechanism of back propagation in which the errors of prediction are used to update the weights of the existing neural networks with an aim of reducing the errors in subsequent predictions. From Fig-3, it is clear that after the initiation of training initial values of weights are to be assumed. Then input data is processed in sets. After all sets of input data are processed, then error is calculated.[1] If the error is within tolerant range, then network weights are saved and training is ended. If the error is not in the range of tolerance range, then check for number of epochs. If epochs exceeded maximum value, then show failure massage and end training else retrain network until required results are obtained.

International Research Journal of Engineering and Technology (IRJET)

www.irjet.net

Volume: 05 Issue: 05 | May-2018

IRIET

STARI Initialize weights Sare network Error within YES End of Training 疳 veights tolerance data se MO ND Present next training vector to the network Exceeded Max YES Faihremessage epoch Feel forward of input training vector END Backpropagation of error ND Adjust the weights

Fig-3. Back Propagation in ANN

# **3. PROPOSED SYSTEM**

The proposed system uses the data collected from a survey of 50 Multi-Storeyed RC buildings. The raw data is in the form of layout plans. The layout plan cannot be used to train an ANN since only numeric data is intelligible for ANN. The following raw data used to compute critical parameters or features are given below.

- 1. Number of Columns
- 2. Number of Beams
- 3. Area
- 4. Height of Parapet

Т

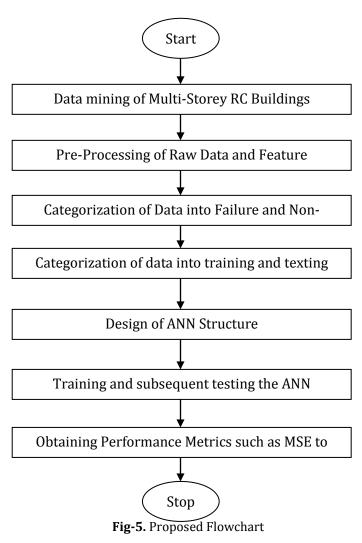
- 6. Thickness of Interior Wall
- 7. Depth of Beam
- 8. Width of Beam
- 9. Breadth of Column
- 10. Width of Column
- 11. Grade of Steel
- 12. Grade of Concrete
- 13. Bearing Capacity of Soil
- 14. Reinforcement Area

The figure below shows a typical plan for obtaining the feature values in this work.

		no provinci
presentation of the second states of the		of 10 Tables of an is loss in
and the party of the party of the second second second	6 DRUI STURIUS	The second second second
- 21年 「デジビリコ」といいアイカス - 3	6 group or the second	Trationer
[14] HA 등록 보고 2 전부 등 6 전 17	C. Table 1. Street and the	Contract Contract of the state
		C
No. Contraction of the second se	10.04 mark	1 Particular Statements
122025576 65766		The state of the s
「「「「」」(「」」(「」」)(「」」)(「」」)(「」」)	10 Million	THE R. LEWIS CO.
a state of the sta	1 1 1 1 1 1 1 1 1 1 1 1 1 1 1 1 1 1 1	The second secon
1. 市场的动力市内市场上, 444-4	「江田 (湖) 広	The summer summer sum
1-0.07-03-000-0-0-0-0-0-0-0-0-0	I TAME TANK BUT	CONTRACTOR OFFICE
이 나는 것은 것은 것을 것 같은 것을 가지 않는 것을 가지 않는 것을 수 있다.		CONTRACTOR AND ADDRESS OF
计输送机 经安排分子 医马马姆 战争	察り目 11.1	No. of Concession, Name of Street, or other
Distant man been been been	a contraction of the second se	THE R REP & AND IN COMM
The second	A DEC ANTERNA	
10 14 14 e	[1] 41. ED. [1] 4-1. Domini-	
134 July 1 17	2 particular and a	it ta
- 9.46	in the last	the second se
· 20-720 077-52	100 million - 20 - 6	1000
Hard Allow Allow Allow Allow	A La	1.45.75
the second se	1.000	1 N B.
		1 MARTIN
1 1 1 1 1 1 1 1 1 1 1 1 1 1 1 1 1 1 1	Terre	10000
风险范围 西南地		100
2 2 2 2 2 2 2 2	manna - Ara	VALUE AND
1 ~ ~ ~ ~ ~ ~ ~ ~ ~ ~ ~ ~ ~ ~ ~ ~ ~ ~ ~	and the party	per contract of the local division of the lo
10 10 L	meral international	Bull and a lot of
1 1 1 1 1 1 E I I I	the of the lot of	Set a conductor
	The second secon	a light a share
	9 (89 (1 100) (80) (80) (80) (1	And and a second
* 21 200 + 1 + 100 h	the state of the state of	110412475
a second s		2010 A 464
10 A 4. 5 A A	1 1 101 2 401 801 801 801 81 41	DESCRIPTION OF LODGE
	1 1 100 1 100 100 000 000 000 000 00 0 100 0 000 00	
	A CONTRACT AND AND AND AND AND AND	79375 52
	A LOUGH A MALE AND AND AND AND	
13 W7 W7 64 64 64 55 55	A COLUMN AND AND AND AND A	-52-
117 Mell 그는 바이 것 같은 것이 것 것 같아요. 1941 -	and the A state of the state of	1.67
1. 多点吗???? "这次这个方法。"	1.100 \$ 40 401 80 80 1	- V
		-
at the Although	ROUTE STRUCT	ALL OF A DUAL AND
* (1 +1 +1 +1 +1 +1 +1 +1 +1 +1 +1 +1 +1 +1	tion M. memory	P
	P NAMES AN ADDR	formi in an
Antota States	Part of the second s	A
	A Row & Marrie and	
1) 点 应该 (CPT)所一 使 (CPT) 在 12 1	3 8 8 8 8 1800 BULL BU	The second second
8	1 W 0 R W1 100 11	
3 B B 1	1 W 1 # 1 W 1	in American
	3 10 10 0 10 10 10 10 10 10 10 10 10 10 1	And and a second second
A 12	3 (m m N 1994) (m) (m)	A NO A
2 2	The second secon	A STATE OF A STATE
THE SALARS LUXICE FLOR		1 1 1 1 1 1 1 1 1
THE DESIGN A LARGE TIME	1.0.0.2 91 90 10	A COLUMN TWO IS NOT
	3.0 0.0 WU WU	LENG

Fig-4. Foundation Layout Plan for First Building

The foundation layout plan for the first building is shown in Fig-4. Similarly the column layout plan and plinth beam framing plans yield the set of feature values used in this study. The methodology adopted in the proposed work is presented in the following flowchart.



The different features can be obtained by inspection from the structure layouts. Also the reinforcement area is computed using the following mathematical Equation 6:

$$A = \frac{\pi}{4}d^2n \qquad (2)$$

Here,

A represents the reinforcement area. D represents the diameter of reinforcement bar. N represents the number of reinforcement bars.

It should be noted that the performance metric for deciding the efficacy of the proposed algorithm is mean square error defined by Equation 3 and Equation 4:

$$mse = \sum_{i=1}^{n} e^2 \quad (3)$$

 $e=y_p-y_a \qquad (4)$ 

#### Here

y<sub>p</sub> represents predicted output;
e represents the error in prediction and
y<sub>a</sub> represents actual output
The mean square error evades the possibility of negative and positive errors getting cancelled out thereby

© 2018, IRJET | Impact Factor value: 6.171 | ISO 9001:2008 Certified Journal |

rendering greater accuracy to the performance of the system.

## 4. RESULTS

The following figure represents the neural network that has 20 neurons in the hidden layer. The proposed system is designed simulation with the help of a tool i.e. Matrix Laboratory (MATLAB 2017a). The choice of the tool has been taken as MATLAB 2017a due to the fact that it has several in built mathematical functions which render convenience in the design, training and texting of the neural network.

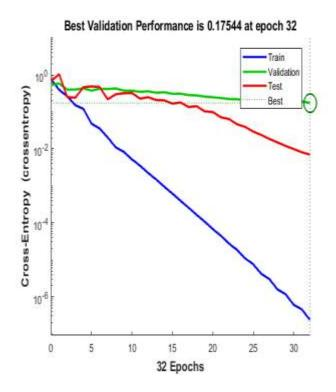


Fig-6. Training states of the proposed system

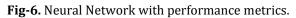
The training states show the reduction of the cross entropy which is the error metric synonymous with mean square error.



Volume: 05 Issue: 05 | May-2018

www.irjet.net

Neural Network		
Hidden	Output	
Linput W + A		Output
Algorithms		
Data Division: Random (divider	rand)	
·····································	Gradient (trainscg)	
Performance: Cross-Entropy (o	a second s	
Calculations: MEX		
Progress		
Epoch: 0	32 iterations	1000
Time:	0:00:00	
Performance: 0.770	2.37e-07	0.00
Gradient: 1.25	8.18e-07	1.00e-06
Validation Checks: 0	0	6
Plots		
Performance	(plotperform)	
Training State	(plottrainstate)	
Error Histogram	(ploterrhist)	
Confusion	(plotconfusion)	
Receiver Operating Characteris	stic (plotroc)	
Π	1 epoch	5
Plot Interval:		



It can be seen that the neural network uses the Scaled Conjugate Gradient (SCG) algorithm for training and has 20 neurons in the hidden layer. Moreover the neural network needs 32 iterations to stop training. The average error is found to be 0.770 thereby rendering an accuracy of 99.3% in feature value prediction.

# **5. CONCLUSION**

In this paper, feature extraction has been performed from raw layout data. In overall, fourteen features have been computed from the data and have been used to train a designed ANN structure based on the Scaled Conjugate Gradient algorithm. It is found that the proposed system attains 99.3% accuracy for feature value prediction. The results can be attributed to the efficacy of the back propagation mechanism of ANNs where in the errors are fed back to the system to obtain plummeting values of errors in every successive iteration.

# REFERENCES

[1] Caglar N, Elmas M, Yaman ZD and Saribiyik M (2008) Neural networks in 3-dimensional dynamic analysis of reinforced concrete buildings. Construction Build Mater 22(5):788–800.

[2] Chen B and Liu W (2010) Mobile agent computing paradigm for building a flexible structural health monitoring sensor network. Comput Aided Civil Infrastructure Engineering 25(7):504–516.

[3] Chen J-F, Do QH and Hsieh H-N (2015) Training artificial neural networks by a hybrid PSO-CS algorithm. Algorithms 8:292–308.

[4] Chatetrjee S, Hore SS, Dey N, Amira S and Balas VA (2016) Particle Swarm Optimization trained neural network for structural failure prediction of multistoried RC buildings, Springer, January 2016

[5] Fayyadh MM and Abdul Razak H (2011) Stiffness reduction index for detection of damage location: analytical study. Int J Phys Sci 6(9):2194–2204.

[6] Han J and Kamber M (2005) Data mining: concepts and techniques, 2nd edition. Morgan and Kaufmann, San Francisco, pp 285–378.

[7] Jiang X and Adeli H (2007) Pseudospectra, MUSIC, and dynamic wavelet neural network for damage detection of high rise buildings. Int J Numer Meth Eng 71(5):606–629

[8] Mc Entire DA (2014) Disaster response and recovery: strategies and tactics for resilience. John Wiley & Sons, Hoboken.

[9] Nanda SJ, Panda G (2014) A survey on nature inspired meta-heuristic algorithms for partitional clustering. Swarm Evolution Computing 16:1–18.

[10] Pierce S, Worden K and Manson G (2006) A novel information-gap technique to assess reliability of neural network-based damage detection. J Sound Vib 293(1–2):96–111.

[11] Stratman B, Mahadevan S, Li C and Biswas G (2011) Identification of critical inspection samples among railroad wheels by similarity-based agglomerative clustering. Integrated Computing Aided Eng 18(3):203– 219.

[12] https://www.ics.uci.edu/pjsadows/notes.pdf



### **BIOGRAPHIES**



"Mohd. Changez Khan currently pursuing his research in the field of Artificial Intelligence based Structural Failure Prediction at UECU, Ujjain. His areas of interest are Structural Design, Reinforced Concrete and Artificial Intelligence.



"Dr. Raghvendra Singh is currently working as a Professor in the Department of Civil Engineering at UECU, Ujjain. He has a vast experience in teaching and research"