Volume: 05 Issue: 06 | June-2018

www.irjet.net

p-ISSN: 2395-0072

NUMERICAL ANALYSIS OF EXTRUDER SCREW & CONTROLLING THE DIAMETER OF PLASTIC WIRE IN EXTRUDER MACHINE

Deepak.R.Salunkhe¹, Prof.V.P.Gaikwad², Utkarsh Patil³

^{1,3}Student , Dept. of Mechanical Engineering, Textile and Engineering institute, ichalkaranji, maharastra, India ²Associate Prof, Dept. of Mechanical Engineering, Textile and Engineering institute,ichalkaranji,maharastra,India ______***_____

Abstract - *Nowadays, due to continuous flexibility and change* in design the extruder machines are more compact. The plastic Extrusion, 3D printing & extrusion is the most demanding sector in the automotive industry. By using the different diameter of the die the extrusion machines produces the different diameter of wires. The waste thermoplastic materials are input material for the extrusion process it either in pallets or granules form. Heater is used to melt the plastic. Barrel screw is used to feed the raw materials. Screw consist of three zones feed, melt, and transition zone. Maximum efficiency depends on the die heater. The temperature of heater is controlled by analog temperature controller. Die used extrudes the filament at the diameter of 1.75mm. Also by using DC-motor diameter of filament reduced. By adding additives to the input material Mechanical and thermal properties can be increasing.

Key Words: Extrusion, Process efficiency, simulation of extruder screw, power consumption, Plastic materials, 3D printing, Recycling process, Plastic filament.

1. INTRODUCTION

Since its discovery, plastic is very important part in modern society. From drink bottles to farming to even clothing, plastic is replace number of traditional materials. Plastic is durable and long-lasting, qualities of plastic which is perfect replacement of different heavy material. In plastic industries the engineer Charles Hancock and his co-workers used the basic principle of plastic extrusion. First screw machine was developed in In 1870s and was commercially production starts in USA. This review is carried out the optimization of extrusion process and low cost 3D extruder machine, which is used to manufactured the objects by poly lactic acid(PLA). Porosity and mechanical strength were analysed, and optimal process parameter were determines to ensure the best performance. This paper include the process of extrusion where granules or pallets used as input and this is melt by the heater. Screw is used to feed the input materials. There is feed, melt, and transition zone of zones in extruder. Maximum efficiency is depends upon die heater.

2. TRANSIENT THERMAL ANALYSIS OF EXTRUDER **SCREW**

The aim of transient thermal analysis of screw is for calculating the total stress, deformation and strain value at 190°C temperature.in extrusion process the temperature goes increasing from 0 to 190°C therefore heat is transfer slowly in hole body of extruder as well as system of component. This analysis gives us temperature distribution and heat flux as well as to find out the behavior of extruder at different temperature.

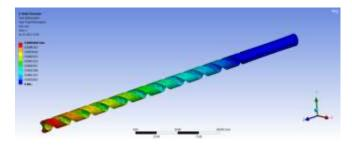


Fig 2.1 total deformation at 180°C

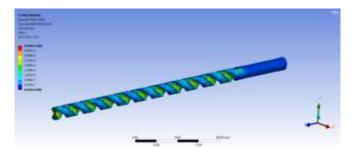


Fig 2.2 total strain value at 180°C

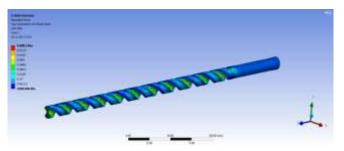


Fig 2.3 total stress value at 180°C

International Research Journal of Engineering and Technology (IRJET)

Table 1-Numerical analysis values

SR NO	total deformation [mm]	total strain [mm/mm]	total stress [N/mm ²]	Temperatu re [°C]
1	0.009596	0.6667	0.6881	180°C

From above table it is clear that all the values are under safe condition because the screw selection is under maximum pressure and maximum flow.at this condition there is no effect of temperature on a screw.

3. COMPONANT USED


by using a screw selection the following components are selected.

Table 2- list of components

Sr No.	List of components
1	Screw
2	Barrel
3	Die
4	Hopper
5	Temperature controller
6	Thermocouple
7	Motor

4. OVERALL ASSEMBLY

Extruder screw is kept inside the barrel. Barrel is mounted on the frame. Barrel is connected to the Motor and Extruder die is kept at the front of the barrel. Heaters are placed around the barrel and the die heater is placed around the die. Three phase AC supply is given for the heaters and single phase DC supply is given for the electric motor. Input plastic is given in the hopper which is attached to the barrel. Analog temperature controller is given to control the temperature of heaters used in the machine. Overall assembly of the machine is shown in the figure 4.1



e-ISSN: 2395-0056

Fig.4.1- Actual prototype of extrusion machine

5. RESULTS

1. Material -High density polyethylene(HDPE)

Power consumptions /hour (Watt)- 265 **Table 3- Observations of HDPE**

Sr.NO	Melting temperature (°C)	Speed(RPM)	Diameter of wire (mm)
1	50	60	0.98
2	60	60	1.20
3	70	60	1.15
4	80	60	1.29
5	90	60	1.22
6	100	60	1.40
7	110	60	1.39
8	120	60	1.40
9	130	60	1.40
10	140	60	1.20

2. Material -Low density polyethylene(LDPE)

Power consumptions /hour (Watt)- 260

Table 4- Observations of LDPE

Sr.NO	Melting temperature (°C)	Speed(RPM)	Diameter of wire (mm)
1	50	60	1
2	60	60	1.20
3	70	60	1.15

International Research Journal of Engineering and Technology (IRJET)

Volume: 05 Issue: 06 | June-2018 www.irjet.net

rjet.net p-ISSN: 2395-0072

e-ISSN: 2395-0056

4	80	60	1.39
5	90	60	1.40
6	100	60	1.38
7	110	60	1.26
8	120	60	1.22
9	130	60	1.22
10	140	60	1.20

3. Material-Poly-lactic acid (PLA)

Power consumptions /hour (Watt) - 265 watt

Table 5- Observations of PLA

Sr.NO	Melting temperature (°C)	Speed(RPM)	Diameter of wire (mm)
1	50	60	1.09
2	60	60	1.20
3	70	60	1.15
4	80	60	1.29
5	90	60	1.38
6	100	60	1.40
7	110	60	1.40
8	120	60	1.39
9	130	60	1.29
10	140	60	1.20

6. CONCLUSIONS

During a operation material having a different type of wire form.




Fig 6.1- HDPE



Fig 6.2. LDPE



Fig 6.3-PLA

- 1. HDPE, LDPE and PLA plastic are the recycled plastic materials. During the extrusion process HDPE and LDPE are having a poor quality wire form which is given in fig.6.1 & 6.2 but we can use these materials directly into different types of die. We can develop different types of objects.
- 2. PLA plastic having good quality wire form which is given in fig.6.3.this wire we can use directly into the 3D printer for making a different types of objects.
- 3. Thus the plastic filament extruder is manufactured as per the design and with low cost. Plastic filament extruder, can be used to make filament from all type of thermoplastic materials except PVC. This machine will be used in small scale production. Produced filament can be used in the Rapid prototyping (FDM) and 3D-printing Machines.

7. REFERENCES

[1] Chamil Abeykoon , Adrian L. Kelly , Elaine C. Brown , Javier Vera-Sorroche , Phil D. Coates ,Eileen Harkin-Jones. Investigation of the process energy demand in polymer extrusion: A brief review and an experimental study.2015

[2]Joaquim de Ciuranaa, Lídia Serenóa, Èlia Vallèsa Selecting process parameters in Rep-Rap additive manufacturing system for PLA scaffolds manufacture.2013

[3]Jefferson Hopewell1, Robert Dvorak2 and Edward Kosior2, Plastics recycling: challenges and opportunities.2017

International Research Journal of Engineering and Technology (IRJET)

[4]Kenta Toriharaa, Tomoaki Kitajimaa, Nozomu Mishimaa Design of a Proper Recycling Process for Small-Sized Ewaste.2016

[5] M. Punčochářa, B. Rujb, P. K. Chatterjeeb. a Development of process for disposal of plastic waste using plasma pyrolysis technology and option for energy recovery.2012

[6] Chamil Abeykoon, Adrian L. kelley. process efficiency in polymer extrusion: correlation between the energy demand and melt stability.

[7] Drury B. The control techniques drives and controls handbook. London-UK: The Institution of Electrical Engineers; 2010.

[8] Dealy JM. Energy conservation in plastics processing: a review. Polym Eng Sci 1982

[9]Crawford book: plastic engineering,1998 pp250-265

BIOGRAPHIE



Deepak Ramchandra Salunkhe BE[Mechanical Engineer, D.K.T.E Ichalkaranji,] M.TECH [Product Design & Development, DKTE Kolhapur Maharashtra] e-ISSN: 2395-0056