

Embedded System for Automatic Door Access using Face Recognition Technique and Cloud Based Services

Saifuddin Sved¹, Mitul Jain², Pritam Dev³, Nazera Ahmed⁴

^{1,2,3,4}Department of Computer Engineering, TCOER, Pune, Savitribai Phule Pune University, Pune, Maharashtra, India

Abstract - In today's digital world, it is important to have safety measures for the property. Security is a significant perspective or feature within the smart home applications in modern times. Home automation is one among the multiple areas where Internet of Things(IoT) technology can be applied. IoT methods helps in collaboration of different devices and ultimately achieving efficient home automation as one application. It also helps in monitoring and accessing things remotely. A typical home automation construction workflow consists of certain stages such as execution and updating of workflow, triggering the workflow and finally making the system interact with the humans as well as other systems. This paper is an attempt to construct a smart security door system for home automation using interdisciplinary approach by applying image processing, implicit human-computer interaction and cloud-based services that ensures less human intervention and more automation.

Kev Words: Home Automation, Access Control, Automatic Door Lock, IoT, Raspberry Pi, OpenCV libraries, Dlib libraries, Security System, Android, **Firebase Services.**

1. INTRODUCTION

1.1 Project Idea

Property protection is a vital feature within the smart home applications. The major part of any door security systems is to distinguish the persons entering through the door correctly. Authentication between human beings can be easily done using face identification mechanism. An efficient and correct home security and entry control to the doors system that is based on face identification is important for wide selection of security application. In the facial recognition approach, a given face is compared with the faces stored in the database in order to identify the person. The purpose is to find a face in the database, which has the highest similarity with the given face. Detection of face in an image is more exigent because of some unstable features such as glasses and beard impacting the detecting effectiveness.

In addition to this, the different kind and angles of lighting generates uneven brightness on the face, which has influence on the detection process. To prevail over the above problems, the existing system used Ada Boost (Adaptive Boosting) algorithm, implemented using HAAR classifiers for face detection, ORB for 3D object recognition and Principal Component Analysis for face recognition implementation.

While these implementations we producing better results than their predecessors, the accuracy was not upto the expectation, and not fast enough to run on cheap camera. required for home security purposes. Machine Learning played an important role in finding a better solution. The analysis of various datasets and information provided in better techniques for implementation of Face Detection and Recognition.

In our proposed model, finding of face is implemented using Histogram of Oriented Gradients (HOG), isolation of facial features using Face Landmark Estimation and facial recognition by implementing a SVM classifier.

Finally, using Android and Cloud Services the whole system is designed as one unit for data storage and real time notification services.

1.2 Motivation

The motivation behind this project are:

- Most doors are controlled by persons with the use of keys and security cards, which required caring and security for itself.
- Replication of key and security card required for allowing multiple user access making the system less secure.
- Password or pattern to open the door were alternatives but in this digital era it would be additional burden to human memory.
- Providing a way for the owner of the house to provide access to multiple users without compromising the security as well as getting updated about the activities.

1.3 Goals and Objectives

- To minimize the shortcoming of existing system and integrate remotely controlled system with cloud-based services.
- Automatic opening and closing of door to authorized person without human intervention.



- Centralized storage of data over the cloud to • overcome disk space issues and data integrity.
- Allow the system to be used around with various mobile platforms.
- Real-time notification to the user using mobile and cloud services platform.
- Lastly, a cost-effective system in order to justify its application in home automation.

2. SYSTEM SPECIFICATION

Sr. No	Parameter	Specification				
Raspberry Pi 3 Model B						
1.	CPU	1.2 GHZ quad-core ARM Cortex A53				
2.	Memory	1 GB LPDDR2-900 SDRAM				
3.	Operating System	RaspbianOS Jessie				
4.	GPU	Broadcom Video Core IV @ 400 MHz				
5.	USB 2.0 Ports	4				
6.	SOC	Broadcom BCM2837(roughly 50% fast than Pi 2)				
7.	Network	10/100 MBPS Ethernet, Wireless LAN, Bluetooth				
8.	Power Source	5V DC				
9.	GPIO	40 pins				
Digital Camera						
10.	Sensor	CMOS				
11.	Megapixel	20				
12.	Frame Rate	30 fps				
13.	Focal Length	3.85 mm				
14.	Connector	USB 2.0				
Servo Motor						
15.	Rated Output	50 W				
16.	Rated Torque	0.16 Nm				
17.	Rated Speed	3000				
18.	Max Speed	5000				

Table - 1: Hardware Specification

Sr. No	Parameter						
Platform							
1. Raspbian Jessie							
2.	Android Nougat and above						
3. Firebase							
Libraries							
4.	OpenCV 3.1.0						
5. Dlib							
6. Face_recognition							

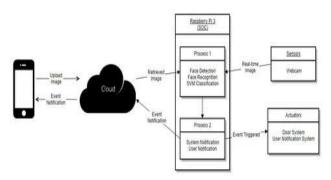
7.	Pyrebase 3.0.27				
8.	Rpi.GPIO				
9.	Schedule 0.2.0				
10.	PyFCM				
11.	Firebase for android SDK 15.0 and above				
12.	Glide v4				

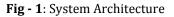
Table - 2: Software Specifications

3. PROPOSED SYSTEM

The proposed model is a system accessible over cloud. It makes use of raspberry pi over microcontrollers providing many advantages and features. The proposed system supports more elasticity, comfort, easily accessible and remotely controllable. The system also attempts to provide every possible benefit of automation, computer vision, cloud computing and embedded systems.

The shown system architecture shows the interconnection and the relationships between the software components and the hardware components which helps in implementing the entire system.





4. IMPLEMENTATION:

- 1. Import necessary libraries and packages
- Set GPIO mode for Raspberry Pi 2.
- 3. Set Output Pin as 7
- 4. Set pulse width modulation Frequency to pin 7
- 5. Initialize variables for video capture using OpenCV libraries
- 6. Initialize arrays for face image locations (face_locations) face and image encodings(face_encodings)
- 7. Initialize frame count <- 0
- 8. If video capture available: Continue

else:

endif

Abort



International Research Journal of Engineering and Technology (IRJET) e-

T Volume: 06 Issue: 06 | June 2018

- 9. while true:
 - a. read captured image frame
 - b. resize the frame of video to 1/4 size for faster face recognition
 - store face location found in frame in array(face_locations)
 - d. store face encoding (from Image Processing: HOG, Face landmark estimation) found in frame in array(face_encodings)
 - e. Repeat step c and d for all the images stored in internal storage for face matching.
 - f. Match the face image found in the frame with all the face encodings of all the images stored in internal storage using SVM Classification.
 - g. Monitor few number for frame to check whether video frame image is stable
 - h. if image is stable:
 - I. scale back the face location frame to normal size
 - II. display the recognized user by surrounding the face with a rectangle
 - III. display the name of the recognized user by fetching from (face_locations) array.
 - IV. Perform tasks for:
 - Responses
 - Notification
 - Door opening and closing operations

else:

continue to monitor the frame for face detection

end if

- end while
- 10. Clean up GPIO
- 11. Clean captured frames

4. RESULTS



Fig - 2: Uploading image to Firebase





	10000 00.000			and the second second	
0	W. Street of Street in	1 m m		1 0000100	9 21
4	0	100 100	101	B 21167	
-	0 m			1.000	10 C
0	0.01-	20 70000	00011-11	1000	
1	0 8:	(11) (11) (11)	10011		
	0 8	in new	44.2.1		10. j
1	0.8			710	
				Sheen	
1				THEFT	
-				Starting of the second second	
4				the local division of	
1					1

Fig - 4: Firebase Storage



Fig - 5: Face Recognition results from different angles

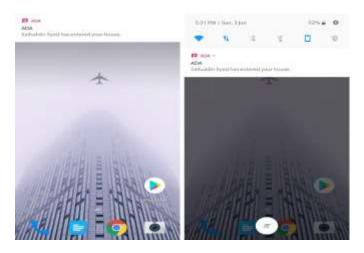


Fig - 6: Mobile Notification



5. CONCLUSIONS

However, face detection is more challenging because of some unstable characteristics, thus it very much possible that there will be many improvements to this current system and rather can also be replaced with better options currently under research (eg. DNA Verification). Also, Convolutional Neutral Networks and Deep Learning approaches can be used for improving the performance of face recognition process.

Moreover, the integration of systems and communication between them can also be synchronized and functioned smoothly by implementing future advancement in cloud computing services.

The system can also be integrated with other home devices and appliances with energy controller enabling Home Automation.

The boon of IoT, Automation and Machine Learning gives this subject many more implementation, modifications and advancement to be taken forward with such future generation technologies.

REFERENCES

- S. Suresh, S. Sakshi, "Home monitoring and security", [1] 978-1-5090-5515-9/16/, IEEE, 2016
- [2] N. Dickey, D. Banks, "Home Automation using Cloud Network and Mobile Devices", 978-1-4673-1375-9/12/, IEEE, 2012
- [3] N. Dalal and B. Triggs, "Histograms of oriented gradients for human detection," IEEE Computer Conference on Computer Vision and Society Pattern Recognition, vol. 1, June 2005, pp. 886-893
- [4] Hteik Htar Lwin, Aung Soe Khaing, Hla Myo Tun, "Automatic Door Access System Using Face Recognition", International Journal of Scientific & Technology Research Volume 4, Issue 06, June 2015.
- Das, S.R., Chita, S., Peterson, N., Shirazi, B.A., Bhadkamkar, M., "Home automation and security for [5] mobile devices," IEEE PERCOM Workshops, pp. 141-146, 2011.
- Harihara Santosh Dadi, Gopala Krishna Mohan Pillutla, [6] Madhavi Latha Makkena, "Face Recognition and Human Tracking Using GMM, HOG and SVM in Surveillance Videos" Ann. Data. Sci. DOI 10.1007/s40745-017-0123-2
- Kobayashi T, Hidaka A, Kurita T (2008) "Selection of [7] histograms of oriented gradients features for pedestrian detection." In: ICONIP. Springer, pp 598–607, 2007
- Ningthoujam Sunita Devi, K. Hemachandran "Face [8] Recognition Using Principal Component Analysis" (IJCSIT) International Journal of Computer Science and Information Technologies, Vol. 5 (5), 2014, 6491-6496

- [9] R. Manjunatha, Dr. R. Nagaraja. "Home Security System and Door Access Control Based on Face Recognition" International Research Journal of Engineering and Technology (IRJET), 2017
- [10] Vahid Kazemi, Josephine Sullivan "One Millisecond Face Alignment with an Ensemble of Regression Trees" The IEEE Conference on Computer Vision and Pattern Recognition (CVPR), 2014.
- [11] Raspberry Pi Libraries and Documentation

http://www.rasberry.org/downloadresources/

[12] OpenCV Libraries and Documentation

https://docs.opencv.org/3.3.1/

[13] Dlib Libraries and Documentations

http://dlib.net/

BIOGRAPHIES



Saifuddin Syed

Bachelor in Computer Engg. Currently working on Full Stack Development using Data Science, having interests in AI and Automation.



Mitul Jain

Bachelor in Computer Engg. Currently working on Digital Marketing Techniques, with an interest in IoT, Data Mining and Machine Learning.



Pritam Dev

Bachelor in Computer Engg. Working on Android Development, interested in Game Design and Development.



Nazera Anjum Ahmed Bachelor in Computer Engg. Currently working on UI and UX.