# **Influence of Tuned Mass Dampers on Vibration Control of Tall buildings**

# V R Sindhu Priya<sup>1</sup>, Dr. Gopisiddappa<sup>2</sup>, Subramanya K G<sup>3</sup>

<sup>1</sup>M.Tech (CADS), PG Student, PES College of Engineering, Mandya, Karnataka, India <sup>2</sup>Professor, Department of Civil Engineering, PES College of Engineering, Mandya, Karnataka, India <sup>3</sup>Assistant Professor, Department of Civil Engineering, Govt. SKSJTI, Bengaluru, Karnataka, India

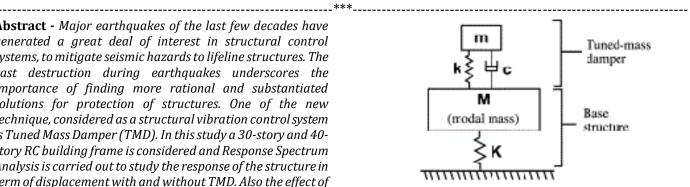
**Abstract -** *Major earthquakes of the last few decades have* generated a great deal of interest in structural control systems, to mitigate seismic hazards to lifeline structures. The vast destruction during earthquakes underscores the importance of finding more rational and substantiated solutions for protection of structures. One of the new technique, considered as a structural vibration control system is Tuned Mass Damper (TMD). In this study a 30-story and 40story RC building frame is considered and Response Spectrum Analysis is carried out to study the response of the structure in term of displacement with and without TMD. Also the effect of TMD on the response of the structure is studied for uniform. non-uniform distribution of mass ratio and variation of damping ratio of damper. From the study it is found that effectiveness of TMD increases with increase in mass ratio. Use of multiple TMD is much more effective than single TMD of same mass ratio for vibration mitigation under earthquake. It is also found that the efficiency of TMD increases for tall buildings.

Key Words: multiple TMD, Response Spectrum Analysis, single TMD, story displacement, Tuned Mass Damper.

## 1. INTRODUCTION

Vibration means the mechanical oscillation about an equilibrium point. The oscillation may be periodic or nonperiodic. Vibration control is essential for machinery, space shuttle, aero plane, ship floating in water. With the modernization of engineering the vibration mitigation technique has found a way to civil engineering and infrastructure field.

With the rapid economic development and advanced technology, civil structures such as high-rise buildings, towers and long span bridges are designed with an additional flexibility, which lead to an increase in their susceptibility to external excitation. Therefore, these flexible structures are susceptible to be exposed to excessive levels of vibration under the actions of a string wind or earthquake. To protect such civil structures from significant damage, the response reduction of civil structures during dynamic loads such as severe earthquakes and strong winds has become an important topic in structural engineering.



e-ISSN: 2395-0056

p-ISSN: 2395-0072

Fig -1: Schematic Diagram of a TMD

A number of methods have been developed to reduce the structural response due to lateral excitations. A Tuned Mass Damper (TMD) is a passive damping system which utilizes a secondary mass attached to a main structure normally through spring and dashpot to reduce the dynamic response of the structure. It is widely used for vibration control in mechanical engineering systems. Now a days TMD theory has been adopted to reduce vibrations of tall buildings and other civil engineering structures. The secondary mass system is designed to have the natural frequency, which is depended on its mass and stiffness, tuned to that of the primary structure. When that particular frequency of the structure gets excited the TMD will resonate out of phase with the structural motion and reduces its response. Then, the excess energy that is built up in the structure can be transferred to a secondary mass and is dissipated by the dashpot due to relative motion between them at a later time. Mass of the secondary system varies from 1-10% of the structural mass. As a particular earthquake contains a large number of frequency content now a days Multiple Tuned Mass Dampers (MTMDs) has been used to control earthquake induced motion of high rise structure where the more than one TMD is tuned to different unfavorable structural frequency.

## 2. TUNED MASS DAMPER

A TMD is an inertial mass attached to the building location with maximum motion (generally near the top), through a properly tuned spring and damping element. Generally viscous and viscoelastic dampers are used. TMDs provide a frequency dependent hysteresis which increases damping in the frame structure attached to it in order to reduce its motion. The robustness is determined by their dynamic characteristics, stroke and the amount of added mass they employ. The additional damping introduced by the TMD is

# International Research Journal of Engineering and Technology (IRJET)

Volume: 05 Issue: 06 | June-2018

www.irjet.net

evaluated in accordance with seismic code IS 1893:2002 under seismic zone V. Analysis is done with the help of ETABS software analysis engine.

e-ISSN: 2395-0056

p-ISSN: 2395-0072

# also dependent on the ratio of the damper mass to the effective mass of the building in a particular mode of vibration. TMDs weight is varied between 0.25% - 1.0% of the building's weight in the fundamental mode (typically around one-third).

The frequency of a TMD is tuned to a particular structural frequency when that frequency is excited the TMD will resonate out of phase with frame motion and reduces its response. Often for better response control multiple-damper configurations (MDCs) which consist of several dampers placed in parallel with distributed natural frequencies around the control tuning frequency is used. For the same total mass, a multiple mass damper can significantly increase the equivalent damping introduced to the system.



Fig -2: Tuned Mass Damper in Taipei 101

#### 3. AIM AND SCOPE OF THE STUDY

## 3.1 Objectives of the present study

The main objective of this dissertation is focused on the behaviour of RC frame building with and without damper during earthquake.

The present work aims at the following objectives:

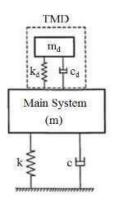
- 1. To perform response spectrum analysis of high rise (G+29 and G+39) building frame with and without damper in ETABS software.
- 2. To determine the effect of Single Tuned Mass Damper (STMD) and Multiple Tuned Mass Damper (MTMD) on the dynamic response of structures under seismic excitations.
- 3. To study the response of the building in term of story displacement.

#### 3.2 Scope of the study

The present work aims at an objective demonstrating the effect of Tuned Mass Damper (TMD) techniques for symmetric high rise structures. The building studied in this section is a 30-storey and 40-storey Reinforced Concrete Special Moment Resisting Space Frames designed for gravity and seismic loads using linear analysis. The structure is

#### 4. METHODOLOGY

One TMD is effective in reducing dynamic response of only a single vibration mode of the structure. Although a structure has many vibration modes in reality, basic properties of TMD can be clearly discussed using a simplified 2-DOF model consisting of the main structure and the TMD system (Fig. 3).



**Fig -3**: 2-DOF modeling of main structure and tuned mass damper system

Let us define the following parameters to be used in the following discussion.

Natural frequency of TMD, 
$$\omega_d = \sqrt{\frac{k_d}{m_d}}$$
 (1)

Damping ratio of TMD, 
$$\xi_d = \frac{c_d}{2m_d \omega_d}$$
 (2)

Natural frequency of main structure, 
$$\omega = \sqrt{\frac{k}{m}}$$
 (3)

Damping ratio of main structure, 
$$\xi = \frac{c}{2m\omega}$$
 (4)

Mass ratio, 
$$\mu = \frac{m_d}{m}$$
 (5)

Frequency (tuning) ratio, 
$$\gamma = \frac{\omega_d}{\omega}$$
 (6)

When  $\xi_d$  = 0, a 2-DOF system shows 2 uncoupled vibration modes and when  $\xi_d$  =  $\infty$  the 2-DOF system becomes a 1-DOF vibration system. Steady-state dynamic response subjected to harmonic excitation can be obtained analytically. It is usually called the resonant curve or dynamic magnification factor (DMF) curve plotted against angular frequency of the harmonic excitation. It is interesting to notice that DMF curves cross two fixed points independent of the damping ratio  $\xi_d$ . Den Hartog defined the optimum TMD by letting the two fixed points the same value and as high as possible in the DMF curve. The physical meaning of this is to obtain flat DMF

www.irjet.net

Volume: 05 Issue: 06 | June-2018 w

curve at resonant frequency, and consequently to suppress the dynamic response of the main structure most effectively. From this definition, the optimum frequency ratio  $\gamma_{opt}$  and the optimum damping ratio  $\xi_{dopt}$  of TMD are obtained by Den Hartog as function of mass ratio  $\mu,$  i.e.

$$\gamma_{\text{opt}} = \frac{1}{1+\mu} \tag{7}$$

$$\xi_{\text{dopt}} = \frac{1}{2} \sqrt{\frac{3\mu/2}{1+3\mu}} \tag{8}$$

$$\Delta \xi_{\text{eq}} = \frac{1}{2} \sqrt{\frac{\mu/2}{1 + \mu/2}} \tag{9}$$

Multiple Tuned Mass Dampers (MTMDs) consist of more than one TMD whose frequencies are distributed around the natural frequency of controlled mode of main structure. The natural frequencies of MTMD are distributed uniformly around their average natural frequency which is the same value of the fundamental natural frequency of the primary structure.

The natural frequency of the jth TMD is expressed as:

$$\omega_{j} = \omega_{T} \left[ 1 + \left( j - \frac{n+1}{2} \right) \right] \frac{\beta}{n-1}$$
 (10)

where, n is the total number of MTMDs and  $\beta$  is the non-dimensional frequency spacing of the MTMD, given as

$$\beta = \frac{\omega_n - \omega_1}{\omega_T}$$
(11)

If  $k_d$  is the constant stiffness of each TMD, then the mass of the  $j^{th}$  TMD is expressed as:

$$m_{\rm dj} = \frac{k_{\rm d}}{\omega_{\rm i}^2} \tag{12}$$

The ratio of the total MTMD mass to the total mass of the main structure is defined as the mass ratio and is expresses as

$$\mu = \frac{\sum_{j=1}^{n} m_{dj}}{m}$$
 (13)

where m denotes the total mass of the primary structure.

The ratio of average frequency of the MTMD to the fundamental frequency of main structure is defined as tuning ratio, expressed as

$$f = \frac{\omega_d}{\omega_d} \tag{14}$$

It is to be noted that as the stiffness and normalized damper force of all the TMD are constant and only mass is  $\frac{1}{2}$ 

varying, the friction force adds up. Thus, the non-dimensional frequency spacing  $\beta$ , controls the distribution of the frequency of the TMD units.

e-ISSN: 2395-0056

p-ISSN: 2395-0072

#### 5. MODELING AND ANALYSIS

#### 5.1 Model Definition

In this study we take a 30-storey and 40-storey RC building with 6 bays in X and Y direction and each bay with 5m spacing in the horizontal direction and also these models have uniform story height of 3m in vertical direction.

The geometrical parameters of the multi-story frame are as follows:

Type of building - SMRF

Number of stories - 30 story and 40 story

Floor height of each story - 3m

Base supports - Fixed

Structural Type - RCC Framed Structure

Grade of concrete - M30

Grade of steel - Fe500

Size of columns - 900mm x 900mm

1200mm x 1200mm

Size of beams - 450mm x 450mm

600mm x 600mm

- 1 kN/m<sup>2</sup>

- Zone V

Depth of slab - 150 mm

Live load - 3 kN/m<sup>2</sup>

Importance factor - 1.5

Floor finish

Seismic zone

Reduction factor - 5

Soil type - 1 (Rock or Hard soil)

Volume: 05 Issue: 06 | June-2018

www.irjet.net

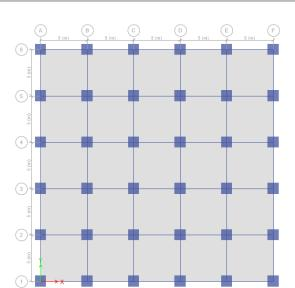
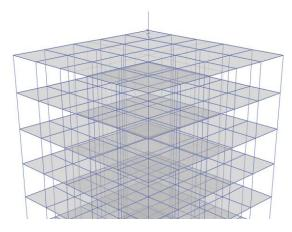


Fig -4: Plan of the model



**Fig -5**: Enlarged view of location of single TMD at the top storey of the RC frame

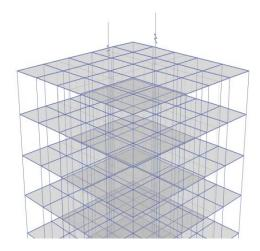


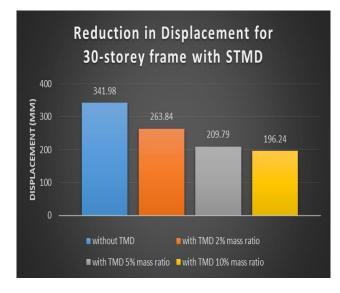
Fig -6: Enlarged view of location of multiple TMD at the top storey of the RC frame

#### 6. RESULTS

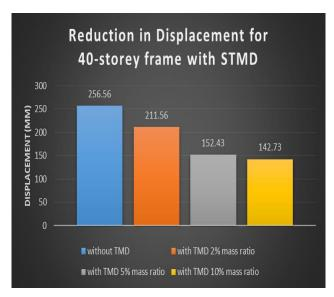
A comparison study is done on the effectiveness of single tuned mass damper for vibration control by response spectrum analysis of the RC building. The response is calculates in term of displacement at the top floor with and without single TMD. The damping ratio of the building as well as damper is taken as 0.05 for every mode. In each case fundamental frequency of the building without TMD is tuned to the frequency of the damper. Different mass ratios of 0.02, 0.05 and 0.1 are taken in analysis.

e-ISSN: 2395-0056

p-ISSN: 2395-0072

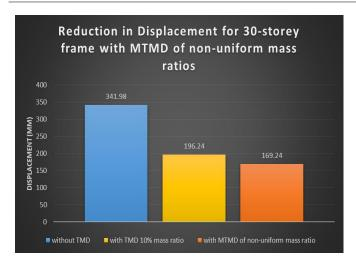


**Chart -1**: Comparison of maximum displacement of structure with & without STMD of varying mass ratios for 30-storey structure

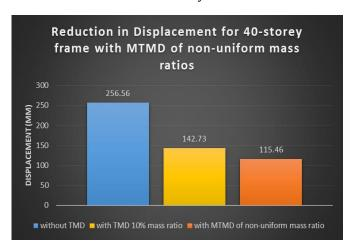


**Chart -2**: Comparison of maximum displacement of structure with & without STMD of varying mass ratios for 40-storey structure


e-ISSN: 2395-0056 p-ISSN: 2395-0072



**Chart -3**: Comparison of maximum displacement of structure with & without MTMD of non-uniform mass ratios for 30-storey structure



**Chart -4**: Comparison of maximum displacement of structure with & without MTMD of non-uniform mass ratios for 40-storev structure



**Chart -5**: Comparison of maximum displacement of structure with & without MTMD of uniform mass ratios for 30-storey structure

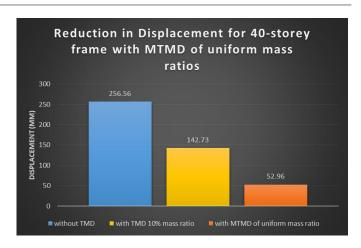


Chart -6: Comparison of maximum displacement of structure with & without MTMD of uniform mass ratios for 40-storev structure

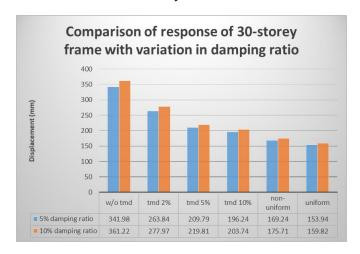
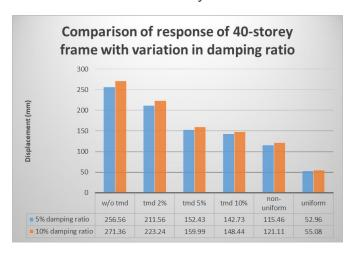


Chart -7: Comparison of maximum displacement of structure with & without TMD with varying damping ratios for 30-storey structure



**Chart -8**: Comparison of maximum displacement of structure with & without TMD with varying damping ratios for 40-storey structure

# International Research Journal of Engineering and Technology (IRJET)

Volume: 05 Issue: 06 | June-2018

www.irjet.net

#### 7. CONCLUSIONS Department of civil and environmental engineering,

On the basis of present study and reviewed literature following conlcusions can be drawn:

- Response of the frame building reduces with the increase in mass ratio of the single TMD.
- The MTMD with non-uniform distribution of mass ratio is more effective than single TMD of same mass ratio.
- The MTMD with uniform distribution of mass ratio is most effective in vibration control in the present study.

The efficiency of TMD slightly increases with the increase in damping ratio.

## **ACKNOWLEDGEMENT**

I express my deepest gratitude to my project guide Dr. Gopisiddappa and my HOD Dr. R. M. Mahalingegowda whose encouragement, guidance and support from the initial level to the final level enabled me to develop an understanding of the subject.

#### REFERENCES

- [1] Agarwal, P., and Shrikhande, M. "Earthquake resistance design of structures", New Delhi, PHI Learning, 2008.
- [2] Han, B., and Li, C. (2008). "Characteristics of linearly distributed parameter-based multiple-tuned mass dampers." Struct. Control Health Monit. Vol. 15, 839-856.
- [3] Han, B., and Li, C. (2006). "Seismic response of controlled structures with active multiple tuned mass damper." Earthquake Engineering and Engineering vibration, Vol. 5(2), 205-213.
- [4] Khan, W., Akhtar, S., and Hussain, A. "Non-linear Time history analysis of tall structure for seismic load using damper", International Journal of Scientific and Research Publications, Volume 4, Issue 4, 2014.
- [5] Li, C., and Qu, W. (2006). "Optimum properties of multiple tuned mass dampers for reduction of translational and torsional response of structures subject to ground acceleration." Engineering Structures, Vol. 28, 472-494.
- [6] Li, H., and Ni, X. (2007). "Optimization of non-uniformly distributed multiple tuned mass damper." Journal of Sound and Vibration, Vol. 308, 80-97.
- [7] Lindh, W. C. (2010). "Dynamic range implications for the effectiveness of semi-active tuned mass damper."

MIT.

e-ISSN: 2395-0056

p-ISSN: 2395-0072

- [8] Mishra, R. (2011). "Application of tuned mass damper for vibration control of frame structures under seismic excitations." Department of Civil Engineering, NIT Rourkela.
- [9] Mohite, A.A., and Patil, G.R. "Earthquake Analysis of Tall Building with Tuned Mass Damper" IOSR Journal of Mechanical and Civil Engineering (IOSR-JMCE) e-ISSN: 2278-1684, p-ISSN: 2320-334X PP 113-122, 2015.
- Murad, M.K., and Lavanyag. (2016) "Dynamic [10] resistance of tall buildings by using tuned mass dampers" International Conference on Current Research in Engineering Science and Technology (ICCREST).
- Wang, J., and Lin, C. (2005). "Seismic performance of [11] multiple tuned mass dampers for soil-irregular building interaction systems." International Journal of Solids and Structures, Vol. 42, 5536-5554.
- Zuo, L. (2009). "Effective and robust vibration [12] control using series multiple tuned-mass dampers." Journal of Vibration and Acoustics, Vol. 131, 031003–11.

#### **AUTHORS**



V. R. Sindhu Priya M.Tech (CADS), PG Student PES College of Engineering, Mandya, Karnataka, India



Dr. Gopisiddappa Professor, Department of Civil Engineering, PES College of Engineering, Mandya, Karnataka, India



Subramanya .K .G Assistant Professor. Department of Civil Engineering, Govt. SKSJTI, Bengaluru, Karnataka, India