**Time Volume: 06 Issue: 01 | Jan 2019** 

## www.irjet.net

e-ISSN: 2395-0056 p-ISSN: 2395-0072

## **R-VOTER**

# Kasturi Shinde<sup>1,</sup> Akshay Sharma<sup>2</sup>, Vinay Shah <sup>3</sup>, Laiba Shaikh<sup>4</sup>, Mitrakshi Patil<sup>5</sup>

<sup>1</sup>Kasturi Shinde: Student, Department of Computer Engineering, Thakur Polytechnic, Maharashtra, India. <sup>2</sup>Akshay Sharma: Student, Department of Computer Engineering, Thakur Polytechnic, Maharashtra, India. <sup>3</sup>Vinay Shah: Student, Department of Computer Engineering, Thakur Polytechnic, Maharashtra, India. <sup>4</sup>Laiba Shaikh: Student, Department of Computer Engineering, Thakur Polytechnic, Maharashtra, India. <sup>5</sup>Mitrakshi Patil: Teacher, Department of Computer Engineering, Thakur Polytechnic, Maharashtra, India. \*\*\*

**Abstract** - An electronic electoral system could be an electoral system within which the election knowledge is recorded, hold on and processed primarily as digital data. There square measure 2 varieties of e-voting: On-line and Offline. On-line, e.g. via net, and offline, by using a voting machine or an electronic polling booth. Authentication of Voters, Security of voting process, Securing voted data are the main challenge of e-voting. This is the rationale why coming up with a secure evoting system is extremely necessary. In several proposals, the security of the system relies mainly on the black box voting machine .But security of knowledge, privacy of the voters and the accuracy of the vote are also need to be taken into whereas building secure e-voting system. In this project the authenticating voters and polling knowledge security aspects for e-voting systems was mentioned. It ensures that voting can't be altered by unauthorized person. The elector authentication in on-line evoting method are often done by formal registration through directors and by getting into just once Arcanum. In Offline evoting process authentication can be done using Fingerprint recognition, sensing which enables the electronic ballot reset for allowing voters to cast their votes. Also the voted knowledge and voters details are often sent to the near information Administration unit during timely manner exploitation GSM *System with cryptography technique.* 

## Keywords - Fingerprint; WI-FI Module; Electronic vote; Arduino Mega;

#### 1. INTRODUCTION

As the modern communications and net, these days area unit virtually accessible electronically, the pc technology users, brings the increasing want for electronic services and their security. Usages of latest technology within the vote method improve the elections in natural. This new technology refers to electronic vote systems wherever the election knowledge is recorded, keep and processed primarily as digital data. In the past, usually, data security was used largely in military and government establishments. But, currently want for this sort of security is growing in everyday usage. In computing, eservices {and information and knowledge and knowledge} security it's necessary to make sure that data, communications or documents (electronic or physical) are enough secure and privacy enabled. Advances in crypto logical techniques permit pretty smart privacy on e-voting systems.

Security is a heart of R-Voter process. Therefore the necessity of designing a secure rvoter system is very important. There are different levels of e-voting security. Therefore serious measures should be taken to stay it out of property right. Also, security should be applied to cover votes from content. There is no measure for acceptable security level, because the level depends on type of the information. An acceptable security level is usually a compromise between usability and strength of security technique. The authenticating voters and polling knowledge security aspects for e-voting systems area unit mentioned here. It ensures that voting can't be altered by unauthorized person. The elector authentication in on-line e-voting method is done by formal registration through directors and by entering OTPCertificate. In Offline evoting method authentication will be mistreatment facial recognition, fingerprint sensing and RFID (smart cards) that permits the electronic ballot reset for permitting voters to forge their votes. Also the voted knowledge and voters details will be sent to the close info Administration unit during a timely manner mistreatment GSM System with cryptography technique.

The criteria square measure Registration through Administrator, Voter identification and verification process is done through GSM with one time password. The second Offline e-voting method includes Facial Recognition; Fingerprint sensing, RFID and Polling data processing using Cryptography Technique with RC4 Algorithm. The final method concludes the analysis of polling knowledge in real time and immediate ensuing system of e-voting system.

### 2. LITERATURE SURVEY:

Rubin R [1]: identifies the new risks brought about by introducing the state-of-theart technology into the election process, which may not be worth taking. The major security risks identified include those at the voting platform - including malicious and delivery

e-ISSN: 2395-0056 p-ISSN: 2395-0072

mechanism and the communications infrastructure – including denial of service Analysis of Electronic Voting System Implemented in Various Countries 16 attack, DNS server attack, etc. The security problem in social engineering and in mistreatment specialised devices are known.

Mr. Rangarajan [2]: the design and production of the electronic voting machine during his tenure at Bharat Electronics Limited, a machine which is currently used in elections throughout India, gazetted "Electronically operated vote the counting machine". His original style was flaunted to the general public in Government Exhibitions command in six cities.

### 3. WHY R-VOTER IS NECESSARY?

An electronic legal system could be a legal system within which the election knowledge is recorded, keep and processed primarily as digital data. R-voter is referred as "electronic voting" and defined as any voting process where an electronic means is used for votes casting and results counting. E-voting is Associate in nursing election system that enables an elector to record their ballots in an exceedingly electrically secured technique. A number of electronic equipment is used like the Arduino mega, fingerprint recognizer, Wi-Fi module ESP8266, LCD supply, and power supply.

### 4. SECURITIES OF E-VOTING SYSTEMS

The main goal of a secure e-voting is to make sure the privacy of the voters and accuracy of the votes. A secure e-voting system area unit satisfies the subsequent necessities, Eligibility: only votes of legitimate electors shall be taken into account; Unreadability: every voter is allowed to cast one vote; Anonymity: votes area unit set secret; Accuracy: cast ballot can't be altered. Therefore, it should not be attainable to delete ballots nor to feature ballots, once the election has been closed; Fairness: partial tabulation is impossible; Vote and go: once a voter has casted their vote, no further action prior to the end of the election; Public verifiability: anyone should be able to readily check the validity of the whole voting process.

## 5. ISSUES OF PRESENT VOTING SYTEM

There are many studies on mistreatment pc technologies to improve elections these studies caution against the risks of moving too quickly to adopt electronic legal system, because of the software engineering challenges, corporate executive threats, network vulnerabilities, and the challenges of auditing. Accuracy: It's impracticable for a vote to be altered eliminated the invalid vote can not be counted from the finally tally .Democracy: It permits only eligible voters to vote and, it ensures that eligible voters vote just once. Privacy: Neither authority nor anyone else will link any ballot to the elector verifiability: severally verification of that everyone votes are counted properly. Resistance: No electoral entity (any server

participating in the election) or group of entities, running the election can work in a conspiracy to introduce votes or to prevent voters from voting. Availability: The system works properly as long because the poll stands and any elector will have access to that from the start to the top of the poll. Resume Ability: The system permits any elector to interrupt the ballot method to resume it or restart it whereas the poll stands

The existing elections were tired ancient manner, using ballot, ink and tallying the votes later. But the planned system prevents the election from being correct. Problems encountered throughout the standard elections area unit as follows:

- It needs human participation, in tallying the votes that makes the elections time consuming and prone to human error.
- The elector finds the event boring ensuing to a little variety of voters.
- Deceitful election mechanism.
- Constant disbursement funds for the elections employees are provided

So, the planned electronic legal system must be addressed with these issues. User will first place his/her finger on fingerprint module. Using fingerprint module user fingerprint info sends to Arduino microcontroller.

### 6. WORKING OF R-VOTER:

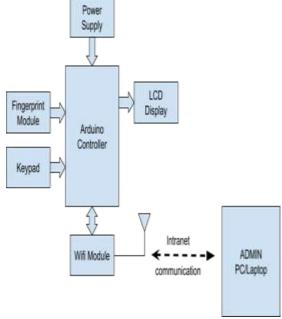


Fig.1. Working of R-Voter

© 2019, IRJET | Impact Factor value: 7.211 | ISO 9001:2008 Certified Journal | Page 1472

www.irjet.net

e-ISSN: 2395-0056 p-ISSN: 2395-0072

- Where data will be match with previously store database. If user fingerprint match then user will be authorized person to vote.
- Using keypad user can select the party for vote. On the LCD display parties for voting will be displayed. User will select proper party for voting.
- After user's vote that signal send to pc side with the help of Wi-Fi module and same person or user cannot vote for second time.
- System has specific time after that voting time will get off and PC side will show voting result.

### 7. HARDWARE:

### 7.1. Fingerprint Recognition



Fig.2. Fingerprint Sensor

Fingerprint recognition or fingerprint authentication refers to the machine-controlled technique of confirmative a match between 2 human fingerprints. Fingerprints are one in every of several styles of bioscience used to determine people and verify their identity. A fingerprint appearance at the patterns found on a tip. There are a range of approaches to fingerprint verification. Some emulate the traditional police method of matching pattern; others use straight minutiae matching devices and still others are a bit more unique, including things like moiré fringe patterns and ultrasonic. A larger style of fingerprint devices is out there than for the other biometric. Fingerprint verification could also be a decent alternative for in e-voting systems, where you can give users adequate explanation and training, and where the system operates in a controlled environment. It is not shocking that the digital computer access application space looks to be primarily based virtually exclusively on fingerprints, thanks to the comparatively low price, small size, and simple integration of fingerprint authentication devices that are going to be enforced is shown in Fig.1.

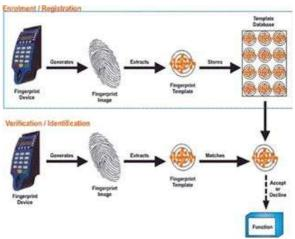


Fig.3. Working of Fingerprint

## 7.2. Arduino mega:



Fig.4. Arduino type-mega

Arduino may be a tool for creating computers that may sense and management additional of the physical world than your microcomputer. Its associate degree opensource physical computing platform supported a straightforward microcontroller board, and a development environment for writing software for the board.

Arduino will be used to develop interactive objects, taking inputs from a variety of switches or sensors, and controlling a variety of lights, motors, and other physical outputs. Arduino comes will be complete, or they will communicate with software package running on your laptop (e.g. Flash, Processing, Max MSP.) The boards will be assembled by hand or purchased preassembled; the open-source IDE will be downloaded for complimentary.

The Arduino Mega 2560 may be a microcontroller board supported the ATmega2560. It has fifty four digital input/output pins (of that fifteen will be used as PWM outputs), sixteen analog inputs, 4 UARTs (hardware serial ports), a 16 MHz crystal oscillator, a USB connection, an influence jack, an ICSP header, and a

www.irjet.net

e-ISSN: 2395-0056 p-ISSN: 2395-0072

reset button. It contains everything needed to support the microcontroller; simply connect it to a computer with a USB cable or power it with an AC-to-DC adapter or battery to get started.

## 7.3. LCD Display:

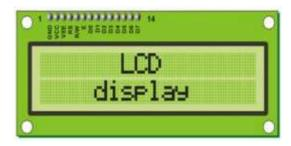


Fig 5. LCD display

LCD (Liquid Crystal Display) screen is associate degree electronic show module and notices a good vary of applications. A 16x2 { LCD liquid crystal show LCD digital display alphanumeric display} display is incredibly basic module and is incredibly ordinarily employed in varied devices and circuits. These modules are most popular over seven phases and different multi segment LEDs. The reasons being: LCDs are economical; simply programmable; haven't any limitation of displaying special & even custom characters (unlike in seven segments), animations and so on.

To establish a decent communication between human world and machine world, display units play an important role. And so they're a vital a part of embedded systems. Display units massive or little, work on the same basic principle. Besides advanced show units like graphic displays and 3D displays, one must know working with simple displays like 16x1 and 16x2 units. The sixteenx1 show unit can have 16 characters and are in one line. The 16x2 LCD will have 32 characters in total 16in 1st line and another 16 in 2nd line. Here one should perceive that in every character there are 5x10=50 pixels therefore to show one character all fifty pixels should work along. But we'd like to not worry that as a result of there's another controller (HD44780) within the show unit that will the work of dominant the pixels.

Unlike traditional development boards interfacing a digital display to an ARDUINO is kind of simple. Here we have a tendency to don't have to be compelled to worry regarding information causation and receiving. We simply need to outline the pin numbers and it'll be able to show information on digital display. Unlike normal development boards interfacing a LCD to an ARDUINO is quite easy. Here we have a tendency to don't need to worry regarding knowledge causation and receiving. We simply need to outline the pin numbers and it'll be able to show knowledge.

#### 7.4. Wi-Fi Module:

Most people decision ESP8266 as a WLAN module, however it's truly a microcontroller.

ESP8266 is the name of the microcontroller developed by Espresso if Systems which is a company base out of shanghai. This microcontroller has the flexibility to perform WLAN connected activities therefore its wide used as a WLAN module. This chip was initial time seen in August 2014, in ESP-01 version module, made by AI Thinker, a third-party manufacturer. This little module permits the MCU to attach to WLAN network and make straightforward TCP/IP connections.

The ESP8266 may be a terribly user friendly and low value device to produce web property to.

It may also fetch information from web victimization API's therefore your project may access any data that's accessible within the web, thus making it smarter. Another exciting feature of this module is that it is programmed using the Arduino IDE that makes it plenty additional user friendly. However this version of the module has solely two GPIO pins (you will hack it to use up to 4) therefore you've got to use it beside another microcontroller like Arduino, else you can onto the more standalone ESP-12 or ESP-32 versions. So if you're trying to find a module to urge started with IOT or to produce web property to your project then this module is that the right selection for you your projects. The module will work each as an Access purpose (can produce hotspot) and as a station (can connect with Wi-Fi), hence it can easily fetch data and upload it to the web creating web of Things as simple as attainable.




Fig 6. Wi-Fi module

**Volume: 06 Issue: 01 | Jan 2019** 

www.irjet.net

8. FUTURE SCOPE:

In future, security of FP-EVM can still be enhanced if fingerprint data can be stored and accessed from central server, Biometric System Based Electronic Voting Machine Using arduino Microcontroller. Voting ballot unit is separately placed from control unit and photo anddetails of the voter be displayed on PC. In future for more secure we can implement image processing. Using image processing we can detect face.

### 9. **CONCLUSION:**

Our project enables secured voting and reduces man power efficiently. In this system we are introduce some new concepts and that is implementing by ARDUINO controller. Due vast development of Aadhar card system it are often more improved by the addition of Iris recognition system for additional secured polling.

#### 10. REFERENCE:

- 1) Vishal Vilas Natu. Smart-Voting using Biometric International Journal of Emerging Technology and Advanced Engineering, 2018.
- Virendra Kumar Yadav, Saumya Batham, Mradul Jain, Shivani Sharma, "An Approach to Electronic Voting System using UIDAI", International Conference on Electronics and Communication Systems 2018.
- 3) Rubin R: identifies the new risks brought about by introducing the state-of-theart technology into the election process, which may not be worth taking
- 4) Mr. Rangarajan: the design and production of the electronic voting machine during his tenure at Bharat Electronics Limited,
- 5) Narendra Singh Pal, Abhishek Singh, Depanshu Malik, Pankaj Kumar, Hari Singh,
- 6) Devesh Verma, "RFID BASED BIOMETRIC ELECTRONIC VOTING MACHINE", International Journal of Scientific Research and Management Studies (IJSRMS), Volume 2 Issue 12, pg: 452-458, 2015.
- 7) Virendra Kumar Yadav, Saumya Batham, Mradul Jain, Shivani Sharma, "An Approach to Electronic Voting System using UIDAI", International Conference on Electronics and Communication Systems 2014.

8) Amanpreet kaur, Yashkalyani, Singh Kushagra Harila, Rahul madhesiya, "Microcontroller Based Voice Activated Mobile Controlled Electronic Voting Machine," International Journal of Advanced Research in Computer and Communication Engineering Vol. 2,Issue 3, March 2013,

e-ISSN: 2395-0056

p-ISSN: 2395-0072

9) Alaguvel.R and Gnanavel.G," Offline and Online E Voting System with Embedded Security for Real Time," International Journal of Engineering Research (ISSN: 2319-6890).