Experimental Investigation on Strength and Durability Properties of Steel and Glass Fibres with M30 Grade Concrete using Waste Paper Sludge

Pulapaka Durga Bhavani¹, P Hanuma²

Abstract - Paper mill sludge is a major economic and environmental problem for the paper and board industry. The material is a by-product of the de-inking and re-pulping of paper. In functional terms, paper sludge consists of cellulose fibers, fillers such as calcium carbonate and china clay and residual chemicals bound up with water. This work examines the possibility of using waste paper sludge ash to produce a low cost concrete by blending various ratios of cement with paper sludge ash and to reduce disposal and pollution problems due to waste paper sludge ash. The innovative use of waste paper sludge ash in concrete as a supplementary cementitious material was tested as an alternative to fibre reinforced concrete. In this study waste paper sludge ash was partially replaced from 5%, 10%, 15% in cement to get optimum point and from this optimum point addition of glass fibres with different proportions i.e from 0.1%, 0.2%, 0.3%, 0.4% and also steel fibres with different proportions i.e from 0.5%, 1%, 1.5%, 2% are used in concrete for M_{30} mix and tested for its compressive strength, splitting tensile strength and flexural strength up to 28 days of strength and compared with conventional concrete. Durability tests are also conducted for these mixes with 5% of H_2So_4 and HCl. Test results indicate that use of waste paper sludge ash in concrete has improved the performance of concrete in strength aspect.

Key Words: Compressive strength, Durability, split tensile strength, Flexural strength, Durability, Waste Paper Sludge Ash, M₃₀ Concrete

1. INTRODUCTION

In order to make concrete industry sustainable, the use of waste materials in place of natural resources is one of the best approaches. Paper mill sludge is a major economic and environmental problem for the paper and board industry In order to make concrete industry sustainable, the use of waste materials in place of natural resources is one of the best approaches. Paper mill sludge is a major economic and environmental problem for the paper and board industry. An enormous quantity of waste paper sludge is generated all around the world. In India, 0.7% of total urban waste generated comprises of paper sludge. Paper mill sludge is a major economic and environmental problem for the paper and board industry. The material is a by-product of the de-inking and re-pulping of paper. In functional terms, paper sludge consists of cellulose fibres, fillers such as calcium carbonate and china clay and residual chemicals bound up with water.

The moisture content is typically up to 40%. The material is viscous, sticky and hard to dry and can vary in viscosity and lumpiness. It has an energy content that makes it a useful candidate as an alternative fuel for the manufacture of Portland cement. In plain concrete structural cracks develop even before loading, due to drying shrinkage or other causes of volume change. The width of these initial cracks is few microns, but their other dimensions may be of higher magnitude.

2. MATERIAL PROPERTIES

Concrete is a composition of three raw materials. Cement, Fine aggregate and Coarse aggregate. These three raw materials play an important role in manufacturing of concrete. By varying the properties and amount of these materials, the properties of concrete will changes.

2.1 Cement:

The cement should be stored under dry conditions and for as short duration as possible. Cement is the main ingredient in manufacturing of concrete. The characteristics of concrete will be greatly affected by changing the Cement content. The Cement used in this project is Ordinary Portland Cement of 53 grade confirming to IS 12269 – 1987. The specific gravity of the cement is 3.12

Table 1: Physical Properties of Cement

S NO	Property	Results
1	Normal consistency	33%
2	Initial Setting Time	35minutes
	Final Setting Time	350minutes
3	Fineness of Cement	1%
4	specific gravity	3.12

2.2 Fine Aggregate:

It is the aggregate most of which passes 4.75 mm IS sieve and contains only so much coarser as is permitted by

e-ISSN: 2395-0056

IRJET Volume: 06 Issue: 12 | Dec 2019

www.irjet.net

p-ISSN: 2395-0072

specification. Fine aggregates conforming to grading zone III with particles greater than 2.36 mm and smaller than 150 mm removed are suitable.

Table 2:	Physical	Properties	s of Fine	aggregate
Tuble 1	I my sicul	i i opei de.	JOIIME	uppi cputt

S NO	Property	Results
1	specific gravity	2.6
2	Fineness modulus	2.75
4	Grading Zone	III

2.3 Coarse Aggregate:

It is the aggregate most of which is retained on 4.75 mm IS sieve and contains only so much finer material as is permitted by specification. According to size coarse aggregate is described as graded aggregate of its nominal size i.e. 40 mm, 20 mm, 16 mm and 12.5 mm etc. Locally available crushed stones conforming to graded aggregate of nominal size 20 mm and 10mm as per IS: 383 – 1970. Specific gravity of coarse aggregate is 2.65

2.4 Waste paper sludge ash:

Waste Paper Sludge ash is a waste material formed during paper manufacturing process by wooden pulp in a paper mill along with certain ingredients. It imposes a major economic and environmental crisis in Paper and board industry. The recycling and disposal are the main routes for paper sludge which are put on land-spreading as agricultural fertiliser, incineration in Combined Heat Power (CHP) plants in the paper mill, producing paper sludge ash, or disposal to landfill. Specific gravity of WPSA is 2.7



Fig-1: Waste Paper Sludge Ash

2.5 Water:

Water used in the mixing is to be Fresh potable water free from acid and organic substances was used for mixing and curing concrete. Salt water is not to be used. Potable water is fit for use mixing water as well as for curing of beams.

2.6 Fibres:

Fibre or fibre is a natural or synthetic substance that is significantly longer than it is wide. Fibres are often used in the manufacture of other materials.

2.6.1 Steel Fibres:

Fibre is a small piece of reinforcing material possessing certain characteristics properties. They can be circular or flat. The fiber is often described by a convenient parameter called "aspect ratio". The aspect ratio of the fiber is the ratio of its length to its diameter.

Table 3: Specifications of steel fibres

Fibre Type	Fibre Length	Fibre Diameter	Aspect Ratio
Hooked End	30mm	0.5mm	60



Fig-2: Steel Fibres

2.6.2 Glass Fibres:

It is material made from extremely fine fibres of glass Fibre glass is a lightweight, extremely strong, and robust material. The glass fibre type used here is E glass with 50mm fibre length and 0.1mm diameter. The aspect ratio of the glass fibre is 500.



Fig-3: Glass Fibres

3. EXPERIMENTAL PROGRAMME

The experimental investigation consists of casting and testing of 12 sets along with control mix. Each set comprises of 12 cubes, 6 cylinders and 6 beams for determining compressive, tensile and flexural strengths respectively. By taking different percentage of Waste paper sludge ash, along with steel & Glass fibres individually as a

p-ISSN: 2395-0072

partial replacement of cement will be replaced accordingly with the different percentages by weight of ash and different percentages by weight of steel fibre and Glass fibre.

Cube specimen dimension is of 15 cm x 15 cm x 15 cm, cylinder specimen dimension is 15 cm x 30 cm and beam specimen is 50 cm x 10 cm x 10 cm.

4. MIX DESIGN

Mix Design is done as per Indian standards .Mix Design is the process of selecting suitable ingredients of concrete and determining their relative quantities for producing concrete of certain minimum properties as strength, durability and consistency etc., as economically as possible. Mix design done for M₃₀ grade concrete. The mix design was calculated by using IS: 10262:2009. The mix design obtained is 1:1.36:2.82 with a water/cement ratio of 0.40

5. CASTING OF SPECIMENS

After completing the mix proportioning of materials concreting is done to represent the characteristics. Three types of concrete specimens are prepared in respective moulds in casting procedure. The types of specimens are Cubes, Beams and Cylinders.



Fig-4: Specimens

6. TESTS AND RESULTS

The well cured specimens in curing tank are tested for Compressive strength, split tensile strength and Flexural Strength. By taking out the specimens from the curing tank, the specimens were exposed to sun light for surface drying. After the drying process, the specimens are processed for testing. The specimens are tested for 7 days, 28 days and 90 days strengths.

- Compressive strength
- Split tensile strength
- Flexural strength

Compressive strength:

Compressive strength of concrete is calculated by casting 150mm x 150mm x 150mm cubes. The test results are presented here for the Compressive strength of 7 days and 28 days of testing.



Fig-5: Testing Cube in CTM

The mix proportions with partial replacement of OPC with 0%, 5%, 10% and 15% of WPSA are calculated.

Table 4: Compressive strength for different WPSA optimum percentages

S.NO	% of	Compressive	Strength (MPa)
	WPSA	7 days	28 days
1	0	25.38	38.5
2	5	26.84	40.11
3	10	28.52	41.26
4	15	27.54	39.89

Table 5: Compressive strength for steel fibre

			Compressi	ve strength
S.NO	WPSA %	% of Steel Fibre	7days (N/mm²)	28 days (N/mm²)
1	0	0	25.38	38.5
2	10	0.5	28.67	41.41
3	10	1	30.81	43.41
4	10	1.5	29.16	40.85
5	10	2	27.81	39.01

IRJET Volume: 06 Issue: 12 | Dec 2019

www.irjet.net

p-ISSN: 2395-0072

S.No	WPSA	% of	Compressiv	e Strength
	%	Glass Fibre	7 days (N/mm²)	28 days (N/mm²)
1	0	0	25.38	38.5
2	10	0.1	27.12	39.88
3	10	0.2	28.22	41.76
4	10	0.3	30.34	43.23
5	10	0.4	28.81	42.11

Table 6: Compressive strength for glass fibre

Flexural Test:

Flexural test was performed on beams by placing them on universal find out the flexural strength. After testing the concrete (flexural strength) for M_{30} grade concrete separately for replacement of slag, glass & steel fiber by cement respectively finally combined percentage of ash & steel fiber mix, slag & glass fiber mix in which maximum strength is obtained was used to get optimized strength.

Table 7: Flexural test for different WPSA optimum percentages

S.NO	WPSA	Flexural Test		
	%	7 days (N/mm²)	28 days (N/mm²)	
1	0	3.91	4.8	
2	5	4.05	5.25	
3	10	4.38	6.04	
4	15	4.12	5.62	

Table 8: Flexural test for steel fibre

S.NO	WPSA	% of Steel	Flexur	al Test
	%	Fibre	7 days (N/mm²)	28 days (N/mm²)
1	0	0	3.91	4.8
2	10	0.5	4.25	5.48
3	10	1	4.72	6.30
4	10	1.5	4.35	5.6
5	10	2	4.07	5.20

Table 9: Flexural test for glass fibre
--

S.NO	WPSA	% Of Glass	Flexur	al Test
	%	fibre	7days	28days
			(N/mm²)	(N/mm²)
1	0	0	3.91	4.8
2	10	0.1	4.05	5.35
3	10	0.2	4.25	5.60
4	10	0.3	4.40	6.05
5	10	0.4	4.10	5.80

Split tensile test:

Split tensile was performed on cylinders 150mm dia. and 300mm height on compression testing machine. The failure load was recorded to find out split tensile strength. After testing the concrete (split tensile strength) for M_{30} grade concrete separately for replacement of slag, glass & steel fiber by cement respectively finally combined percentage of slag & steel fiber mix, slag & glass fiber mix in which maximum strength is obtained was used to get optimized strength.

Table 10: Split Tensile Strength test for differentWPSA optimum percentages

S.NO	WPSA	Split tensile Test		
	%	7 days (N/mm ²)	28 days (N/mm ²)	
1	0	2.72	3.50	
2	5	2.98	3.95	
3	10	3.15	4.30	
4	15	2.80	4.05	

Table 11: Split Tensile test for steel fibre

S.NO	WPSA	% of	Split T	ensile Test
	%	Steel Fibre	7 days	28 days
			(N/mm²)	(N/mm²)
1	0	0	2.72	3.50
2	10	0.5	3.05	4.25
3	10	1	3.25	4.85
4	10	1.5	3.15	4.40
5	10	2	2.92	4.05

Table 12: Split Tensile test for Glass fibre

S.NO	WPSA	% of glass	Split Tensile Test	
	%	fibre	7days (N/mm²)	28 days (N/mm²)
1	0	0	2.72	3.50

L

ISO 9001:2008 Certified Journal

Page 215

International Research Journal of Engineering and Technology (IRJET)

IRJET Volume: 06 Issue: 12 | Dec 2019

www.irjet.net

p-ISSN: 2395-0072

2	10	0.1	2.91	3.95
3	10	0.2	3.15	4.15
4	10	0.3	3.56	4.50
5	10	0.4	3.25	4.40

7. DURABILITY STUDIES

The Acid resistance of concrete Hydro Chloric acid (HCL), Sulphuric Acid (H_2SO_4) is selected. The concentrations of acids in water are taken as 5%. The standard specifications for this study are IS 516-1959 and ASTM C666-1997.

Table 13: Summary of brief details for durability study

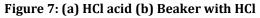
Acids used	HCL, H ₂ SO ₄	
Concentrations for trails	5% in water	
Number of days of testing	7 days, 28 and 60 days	



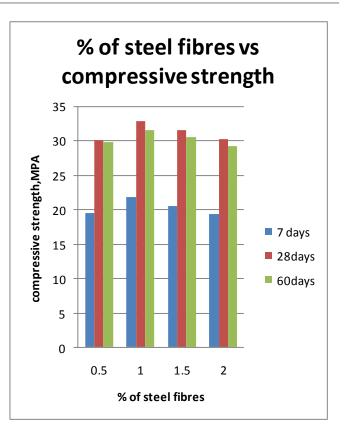
Figure 6: (a) Sulphuric acid

(b) Beaker with H₂SO₄

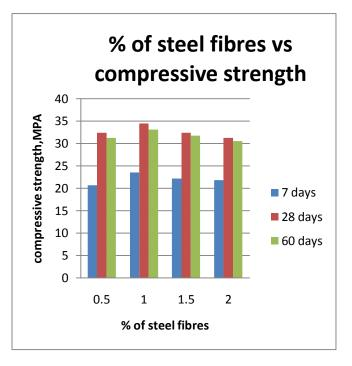




Durability studies of compressive strength of concrete effected with 5% of HCl and H_2SO_4 acid is studied at 10% replacement of WPSA along with different percentages of steel and glass fibres.



Graph 1: Compressive Strength of5% H₂SO₄ cured WPSA cubes after 7, 28 & 60 days

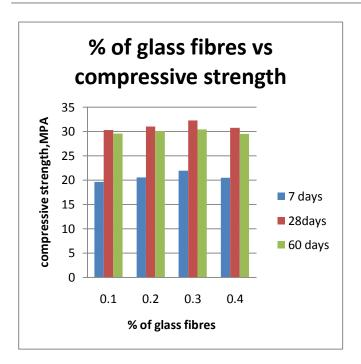


Graph 2: Compressive Strength of 5% HCl cured steel fibre cubes after 7, 28 & 60 days

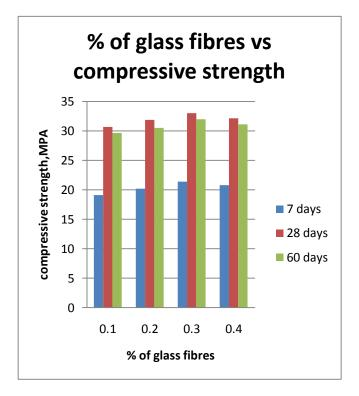
IRJET Volume: 06 Issue: 12 | Dec 2019

www.irjet.net

p-ISSN: 2395-0072



Graph 3: Compressive Strength of 5% H₂SO₄ cured glass fibre cubes after 7, 28 & 60 days



Graph 4: Compressive Strength for HCL cured glass fibre cubes after 7, 28 & 60 days

8. CONCLUSIONS

Based on the analysis of experimental results and discussion there upon the following conclusions can be drawn:

- By replacing waste paper sludge ash to the concrete, the optimum is obtained at 10% and increase in compressive strength.
- By replacing waste paper sludge ash to the concrete, the optimum is obtained at 10% and increase in split tensile strength.
- By replacing waste paper sludge ash to the concrete, the optimum is obtained at 10% and increase in flexural strength.
- By adding glass fibres, the optimum is obtained at 0.3% and the increase in compressive strength, split tensile strength and flexural strength.
- By adding steel fibres, the optimum is obtained at 1% and the increase in compressive strength, split tensile strength and flexural strength.
- Glass fibres shown better results than steel fibres in durability results.

SCOPE FOR FUTURE WORK

- 1. Non-destructive tests can also be useful for on-site testing
- 2. Combination of GGBS with different other admixture can be carried out.
- 3. Some tests relating to durability aspects such as water permeability, resistance to penetration of chloride ions, corrosion of steel reinforcement etc. need investigation.

9. REFERENCES

[1]. Sajad Ahmad, M.Iqbal Malik, Muzaffar Bashir Wani and Rafiq Ahmad, "Study on concrete involving use of Waste paper sludge ash as partial replacement of cement", IOSRJEN, Vol.3, Issue 11, Nov.2013.

[2]. **Prof. Jayeshkumar Pitroda, Dr.L.B.Zala and Dr.F.S.Umrigar**, "Innovative use of paper industry waste (hypo sludge) in design mix concrete", IJAET, Vol.4, Issue1, Mar.2013.

[3]. Abdullah shahbaz khan, Ram panth, Gagan Krishna P.R. and Suresh G.Patil, "Structural performance of concrete by partial replacement of cement with hypo sludge (paper waste)", IJETE, Vol. 1, Issue 7, Aug 2014.

[4]. Avinash Gornale, S Ibrahim Quadri, Mehmoodquadri, Syed Md Akramali and Syed Sham Suddin Hussaini "Strength Aspects of Glass Fiber Reinforced Concrete", IJSER, Volume 3, Issue, (July 2012).

[5].**D. Neeraja**, "Experimental Investigations on Strength Characteristics of Steel Fiber Reinforced Concrete", IJSER Volume 2, Issue 07, (February 2013).

IRJET Volume: 06 Issue: 12 | Dec 2019

p-ISSN: 2395-0072

[6]. **A. Sumathiand K. Saravana Raja Mohan** "Study on the Strength and Durability Characteristics of High Strength Concrete with Steel Fibers" IJCR.volume.08 (2015).

[7]. **Milind and V. Mohod**, "*Performance of Steel Fiber Reinforced Concrete*", Volume.1, Issue 12(December 2012).

[8]. **A.M.Shende, A.M. Pande and M. Gulfam pathan** *"Experimental study on steel fiber reinforced concrete for M-40 grade"*, IRJES 4, issue2, (February-2013volume).

[9]. **Mamta B. Rajgor and Jayeshkumar Pitroda**, "A Study on Paper Industry Waste: Opportunity for Development of Low Cost Concrete in Indian Contest", pp. 90-92, 2013.

[10].Valeria Corinaldesi, Gabriele Fava, Maria Letizia Ruello, "Paper Mill Ash as Supplementary Cementitious Material", vol.23,pp 772-776,2011.