IRIET

# EXPERIMENTAL INSPECTION ON BLACK COTTON SOIL STABILIZATION **BY USING SISAL FIBRE AND COPPER SLAG**

# Arulsurya M<sup>1</sup>, Dhanasri A<sup>2</sup>, HARIHARAN. S<sup>3</sup>

<sup>1</sup>PG Student, Department of Civil Engineering, Bannari Amman Institute of Technology, Sathyamangalam, Erode District, Tamilnadu, India.

<sup>2</sup>PG Student, Department of Civil Engineering, Nandha Engineering College, Erode - Perundurai, Main Road, Vaikkaalmedu, Erode, Tamil Nadu, India.

<sup>3</sup>Department of Civil Engineering, Angel College of Engineering and Technology, Angel Nagar, Dharapuram Rd, P.K, Palayam, Tirupur, Tamil Nadu, India.

\*\*\*

Abstract - Soil plays an important role in foundation of any structure. So the foundation provided should be stronger to withstand the load of whole structure. The presence of soil in the area of construction should be stable and strong for a better foundation. An expansive soil always creates problem more on lightly loaded structure than moderately loaded structure. In order to get rid of it, the soil is stabilized by adding sisal fiber and copper slag. So that, the strength of the soil will increase and the settlement rate will decrease. Copper slag with 1% to 4% as a constant is mixed with four different proportions of sisal fiber as 0.5,1,1.5 and 2%. The detailed observation of swelling and shrinkage behavior of clayey soil is assessed in a consecutive manner. In this direction, an experimental investigation of proctor compaction test, unconfined compressive test and direct shear was undertaken by adding sisal fiber and copper slag.

Key Words: soil stabilized, sisal fiber, Copper slag, direct shear, unconfined compressive test, proctor compaction test

# **1. INTRODUCTION**

As a consequence of their inherent characteristics including low strength, high compressibility and a high potential for swelling and shrinkage, expansive soils are often characterized as unsuitable constriction material for civil engineering applications (Nalbantoglu, 2006). The main aim of stabilization is cost reduction and to efficiently use the locally available material. Therefore, such soils often require prior modification to satisfy design criteria application.Stabilization of expansive soils can be achieved through two approaches, i.e. chemical and mechanical techniques. Chemical techniques mainly involve the addition of chemical binders to the soil, there by amending the soil fabric into a coherent matrix of restricted have and induced. The mechanical approach makes use of compaction with the aid of reinforcement. Common reinforcement includes fibre of synthetic (e.g. Sisal fibre) and natural (e.g. Coir and palm) origin or other fibre like materials such as plastic waste strips and shredded tires. Within these stabilizations synthetic sisal fibre are used, because it possesses high tensile strength. Among the stabilization techniques, varies proportion of materials are added for this research, particularly based on the aspect ratio. And the theme of

project is to stabilize the soil by adding the copper slag and sisal fibre. This process is done to improve engineering properties of the poor ground particles of expansive soil. In many cases, the top layers of most soil constitute large amount of organic matters. However, in well drained soils organic matter may extend to a depth of 1.5 m (Sherwood, 1993). Soil organic matters react with hydration product e.g. calcium hydroxide (Ca(OH)2) resulting into low pH value. The resulting low pH value may retard the 10 hydration process and affect the hardening of stabilized soils making it difficult or impossible to compact. he use of calcium-based stabilizer in sulphate-rich soils causes the stabilized sulphate rich soil in the presence of excess moisture to react and form calcium sulpho aluminate (ettringite) and or thamausite, the product which occupy a greater volume than the combined volume of reactants. However, excess water to one initially present during the time of mixing may be required to dissolve sulphate in order to allow the reaction to proceed (Little and Nair, 2009; Sherwood, 1993).

# 2. MATERIAL

# 2.1Soil

In this paper, the soil sample were collected from unstabilised region in the zone of Reddypalayam, Erode District. The obtained soil region is unsuitable for the construction. Based on the Studies, the soil was obtained at the depth of 1.5m below the ground level. And this has been further allowed to determine Engineering index properties of the soil sample.



Fig -1: soil sample

# e-ISSN: 2395-0056 p-ISSN: 2395-0072

# 2.2COPPER SLAG

Copper slag is granulated cohesion less sandy sized material with the appearance of dark black color. During the extraction of Copper by melting Process, Copper Slag is obtained. This Slag is obtained by Quenching the Molten Metal in Water that produces Angular Granules of the Copper Slag. It is Composed of Oxides of Silicon and Iron. It can be used as a partial replaceable material to the Soil (Ali Behnood et. al, 2015). By the Sieve analysis test, the copper slag comes under Silty Sand classification. It exposes the clear representation on the additional friction to the soil particles.



Fig -2: Copper Slag

#### **2.3SISAL FIBRE**

Sisal fibre is fully biodegradable, green composites were fabricated with soy protein resin modified with gelatin. Sisal fibre. Modified soy protein resins, and composites were characterized for their mechanical and thermal properties.it is highly renewable resource of energy. Its fibre is too tough for textiles and fabrics. It is not suitable for a smooth wall finish and also not recommended forwet areas. The fine texture of sisal takes dyes easily and offers the largest range of dyed colours of all natural fibres. Zero pesticides or chemical fertilisers used in sisal agriculture.it is used in automotive friction parts (brakes, clutches), where it imparts green strength to performs, and for enhancing texture in coating Application.



Fig -3:Sisal fibre

S.NO	Properties	Value   2.56	
01.	Specific Gravity		
02.	Soil Classification	Highly cohesive (CH)	
03.	Plastic Limit (%)	26	
04.	Liquid Limit (%)	75	
05.	OMD (%)	17	
06.	MDD (kN/ m <sup>3</sup> )	1.50	
07.	MBD (kN/ m <sup>3</sup> )	1.71	
08.	Shear Strength (kN/ m <sup>2</sup> )	1.88	
09.	Cohesion (kN/ m <sup>2</sup> )	6	
10.	Angle of Internal Friction (Deg)	5	
11.	Permeability (mm/Sec)	0.000109	
11.	Free Swell Index (%)	50	

#### Table -2: Physical Properties of Copper Slag

S.NO	PHYSICAL PROPERTIES	VALUES Irregular	
01.	Particle Size		
02.	Appearance	Black & Glassy	
03.	Specific Gravity	2.99	
04.	Bulk Density	45%	
05.	Fineness Modulus	2.08 g/cc	
06.	Angle of Friction	3.86	
07.	Water Adsorption	0.4%	
08.	Moisture Content	0.1%	

#### Table -3: Physical Properties of Sisal Fibre

Property of fibre	Value	
Colour	White	
Average Diameter (mm)	0.25	
Average Tensile Strength (N/mm2)	407.4	
Density(g/cc)	1.47	
Unit Weight (kg/m3)	964	
Specific Gravity	0.964	

#### **3. RESULT AND DISCUSSION**

#### **3.1NANOPARTICLE ANALYSIS**

It is an analytical technique used for the element analysis of a sample. It relies on an interaction of some source of x-ray excitation and a sample. Its characterization capabilities are due in large part to the fundamental principle that each element has a unique atomic structure allowing a unique set of peaks on its electromagnetic emission spectrum to stimulate the emission of characteristic X-rays from a specimen, a high- energy beam of charged particles such as electrons is focused into the sample being studied. And for this test, the results are also been concluded.



International Research Journal of Engineering and Technology (IRJET) e-ISSN: 2395-0056

Volume: 06 Issue: 12 | Dec 2019

www.irjet.net




Fig-4:SEM Image for soil at 1µm




Fig-5:SEM Image for soil at 5µm

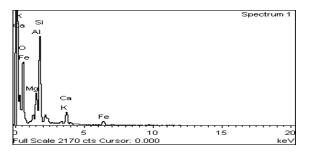


Fig-6: EDAX Image for soil

3.2 Particle Size Distribution Curve for Unstabilized Soil Sample.

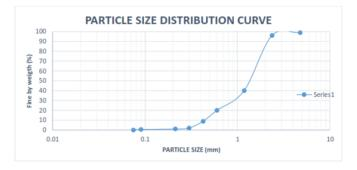
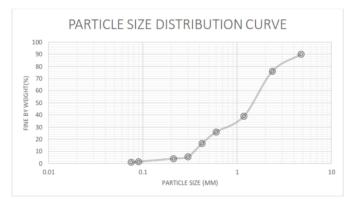


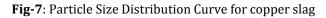
Fig-6: Particle Size Distribution Curve for Unstabilized Soil Sample.

From the sieve analysis result for the unstabilized soil it has been concluded that the taken soil sample is of highly cohesive soil (CH) as per the soil classification.

# **3.3Hydrometer Result for Normal Soil**

On taking the soil sample retained from the pan and doing hydrometer analysis it is found that the clay content present in the sample is about 35%.





# 3.4 Mix Proportions for Stabilization

Based on these studies, the materials are contributed as per the terms of aspect ratio depending upon their Geometrical properties. The length of Polypropylene fibre is maintain in yield of effective stabilization with corresponding the field conditions, the proportions range is adopted with appropriate aspect ratio of Polypropylene as constant of 1% to 4% by varying the proportions of Copper Slag as 1%, 2%, 3% and 4% (i.e., 0.5%S.F+1%C.S :1%S.F+4%C.S : 1.5%S.F+4%C.S: 2%S.F+4%C.S).Within these consideration, there were 16 mix proportion ratio are been evaluated. For every varying aspect ratio, OMC & the Proctor test is done to determine the maximum density to achieve further laboratory test. For this density range, unconfined compression test, Direct Shear Test, Swelling Test are also achieved. Hence, based on the studies, the effect of soil with Non-Destructive additives has been investigated.

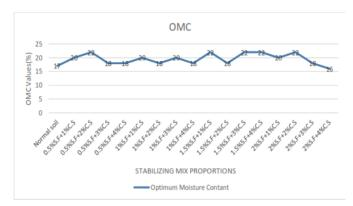


Fig-8: Specific Gravity for Normal Soil+ Mix Proportionate



# International Research Journal of Engineering and Technology (IRJET) e-I

**T** Volume: 06 Issue: 12 | Dec 2019

www.irjet.net

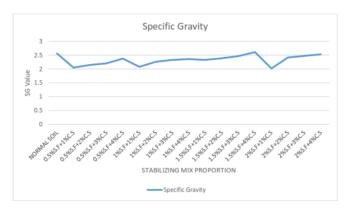
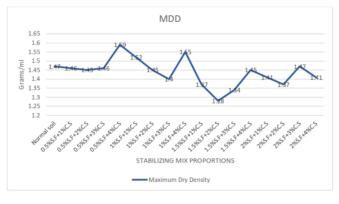


Fig-9:OMC for Normal Soil+ Mix Proportionate



**Fig-11:**MDD for Normal Soil+ Mix Proportionate

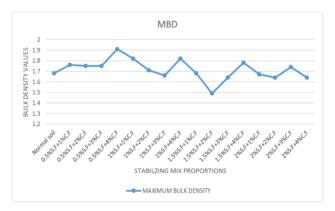
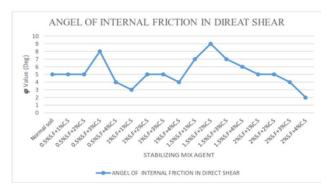
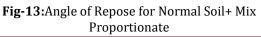


Fig-12: MBD for Normal Soil + Mix Proportionate





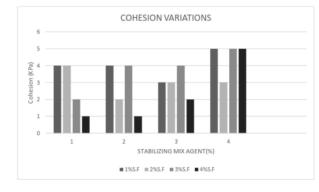


Fig-14:Cohesion Variation for Mix Proportionate

# 3.5 Specific Gravity for Normal Soil+ Mix

The test result for specific gravity for the mix proportion shows that MIX 12 (1.5%S.F+4%C.S) has the highest specific gravity of 2.61 than that of the normal soil.

# **3.6Free Swell Test**

Table -4: Free Swell Test

S.NO	Mix Proportionate	Volume Increased in Water,(Vw) [cm <sup>3</sup> ]	Volume Increased in Kerosene,(V <sub>k</sub> ) [cm <sup>3</sup> ]	Swell Index (%)
01.	Normal Soil	12	8	50
02.	Mix - 06	10	7	42.85

The swelling index of the normal soil has been decreasing from normal soil to the mix proportions of the soil.

# CONCLUSIONS

- From the result of the work it was possible to determine the strength of sisal fiber reinforcement with an mineral admixture to achieve a specific possibility in stabilization.
- A series of direct shear tests were applied to black cotton soil treated with various percentage of sisal fiber to copper slag ratio.
- The percentages of slag added to the soil were 1%, 2% and 3%, and 4% the results showed good potential for the application by increasing the shear friction angel from 2° up to 9° whenever the angel of internal friction ranges high the magnitude of load intensity between the each particles gets higher.
- The corresponding maximum dry density from proctor test was found to be increased from 1.28 g/cu.cm to 1.59 g/cu.cm. clearly stated that the formation of soil matrix after treatment of copper slag with sisal fiber for 0.5: 4 % ratio gives optimum result by increasing load carrying capacity compared to untreated soil and MDD result is



directly proportional to settlement against normal load is fair proved from Unconfined compression strength test resulted 15.505 n/sq.cm for fair combination.

- Other than strength characteristics consistency parameters results give firm report against the untreated soil by resulting decreased in plasticity index from 44% to 30% was found, free swell index was decreased from 104% to 66%.
- The EDAX results shows the peak value count for ca- representWollastonite. Wollastonite is an industrial mineral comprised chemically of calcium, silicon and oxygen.
- Its molecular formula is CaSiO3 and its theoretical composition consists of 48.28% CaO and 51.72% SiO2. Portland cement consists essentially of compounds of lime contains calcium oxide, CaO mixed with silica silicon dioxide, SiO2 and alumina aluminum oxide, Al2O3. From the result of EDAX it is clearly stated that sisal fiber capable to react and give binding action after complete reaction in soils also helps to fill the minor pores and strength the soil mass.

#### REFERENCES

- [1] Correia. A. S., P. J. Venda Oliveira, and D. G. Custódio, (2015) 'Effect of polypropylene fibres on the compressive and tensile strength of a soft soil, artificially stabilised with binders', Geotext. Geomembranes, Vol.43, No.2, pp. 97–106.
- [2] Ahmed and K. Ugai, (2011) 'Environmental effects on durability of soil stabilized with recycled gypsum', Cold Reg. Sci. Technol., Vol.66, No. 2–3, pp. 84–92.
- [3] Ahmed (2015) 'Compressive strength and microstructure of soft clay soil stabilized with recycled bassanite', Appl. Clay Sci., Vol.104, pp. 27–35.
- [4] Swaidani, I. Hammoud, and A. Meziab, (2016) 'Effect of adding natural pozzolana on geotechnical properties of lime-stabilized clayey soil', J. Rock Mech. Geotech. Eng., Vol. 8, No. 5, pp. 714–725.
- [5] Behnood, M. Modiri Gharehveran, F. Gozali Asland M. Ameri,(2015) 'Effects of copper slag and recycled concrete aggregate on the properties of CIR mixes with bitumen emulsion, rice husk ash, Portland cement and fly ash', Constr. Build. Mater., Vol. 96, pp. 172–180.
- [6] Jarosikova, V. Ettler, M. Mihaljevic, B. Kríbek, and B. Mapani, (2017) 'The pH-dependent leaching behaviour of slags from various stages of a copper smelting process: Environmental implications', J. Environ. Manage., Vol. 187, pp. 178–186.
- [7] Jarosikova, V. Ettler, M. Mihaljevic, A. Culka, (2018)'Characterization and pH-dependent

environmental stability of arsenic trioxide-containing copper smelter flue dust', J. Environ. Manage., Vol. 209, pp. 71–80.

- [8] Modarres and Y. M. Nosoudy, (2015) 'Clay stabilization using coal waste and lime - Technical and environmental impacts', Appl. Clay Sci., Vol. 116–117, pp. 281–288.
- [9] Pekrioglu Balkis, (2017) 'The effects of waste marble dust and polypropylene fibre contents on mechanical properties of gypsum stabilized earthen', Constr. Build. Mater., Vol. 134, pp. 556–562.
- [10] Soltani, A. Deng, and A. Taheri, (2018) 'Swellcompression characteristics of a fibre-reinforced expansive soil', Geotext. Geomembranes, Vol. 46, No. 2, pp. 183–189.
- [11] Lekha. M, S. Goutham, and A. U. R. Shankar, (2015) 'Evaluation of lateritic soil stabilized with Arecanut coir for low volume pavements', Transp. Geotech., Vol. 2, pp. 20–29.
- [12] Oyegbile. O, and B. A. Oyegbile, (2017) 'Applications of geosynthetic membranes in soil stabilization and coastal defence structures', Int. J. Sustain. Built Environ., April.
- [13] Taallah and A. Guettala, (2016) 'The mechanical and physical properties of compressed earth block stabilized with lime and filled with untreated and alkali-treated date palm fibres', Constr. Build. Mater., Vol. 104, pp. 52– 62.
- [14] Ulrikh. V., and M. D. Butakova, (2016) 'Soil-cement of Normal Hardening on the Basis of the Argillaceous Raw Material and Copper Ore Processing of Waste in Ecogeology and Construction', Procedia Eng., Vol. 150, pp. 1510–1515.
- [15] Wang, S. J. Fonte, S. J. Parikh, J. Six, and K. M. Scow, (2017) 'Biochar additions can enhance soil structure and the physical stabilization of C in aggregates', Geoderma, Vol. 303, No. March, pp. 110–117.
- [16] Zhang. D.B., Y. Zhang, and T. Cheng, (2018) 'Measurement of grass root reinforcement for copper slag mixed soil using improved shear test apparatus and calculating formulas', Measurement, Vol. 118, No. January, pp. 14–22.
- [17] IS: 2720 (part 2): 1973 Methods of test for soil determination of water content
- [18] IS: 2720 (part 3/SEC-1): 1980 Methods of test for soil determination of specific gravity.
- [19] IS: 2720 (part 4): 1985 Methods of test for soil determination of grain size analysis

www.irjet.net



[20] IS: 2720 (part – 5) Methods of test for soil determination of Atterberg limits of soil.

- [21] IS: 2720 (part 7): 1985 Methods of test for soil determination of water content dry density relation using light compaction.
- [22] IS: 2720 (part 10): 1991 Methods of test for soil determination of unconfined compression test.
- [23] IS: 2720 (part 13): 1986 Methods of test for soils Laboratory determination of direct shear.
- [24] IS: 2720 (part 17): 1986 Methods of test for soils Laboratory determination of permeability.
- [25] IS: 2720 (part 40): 1977 Methods of test for soils Laboratory determination of free swell index.

#### BIOGRAPHIES



Arulsurya M, 2<sup>nd</sup>year PG student, Department of civil Engineering, Bannari Amman Institute of technology, Sathyamangalam, Erode District, Tamil nadu, India.



Dhanasri A, 1<sup>st</sup>year PG student, Department of civil Engineering,Nandha Engineering College,Erode - Perundurai, Main Road, Vaikkaalmedu, Erode, Tamil Nadu,india.



HARIHARAN.S,UG student(2015-2019) Department of civil Engineering, Angel College Of Engineering And Technology, angel nagar, dharapuram rd, p.k, palayam, Tirupur,Tamil nadu,india.