Intern

A CASE STUDY ANALYSIS THROUGH THE IMPLEMENTATION OF VALUE ENGINEERING

Pratik Mahajan¹, Manohar Chamarthi², Vaibhav Bangar³, Prof. Shital Patel⁴

^{1,2,3}B.E. Student,Dept. of Mechanical Engineering, Bharati Vidyapeeth College of Engineering, Kharghar, Navi Mumbai, India

⁴Professor, Dept. of Mechanical Engineering, Bharati Vidyapeeth College of Engineering, Kharghar, Navi Mumbai, India ***

Abstract – This paper presents the basic fundamental of Value Engineering and its different phases that can be implemented in any product to optimize its value. A case study is discussed of a bath fitting product in which the material of the product is changed according to the value engineering methodology. The material is chosen such that the cost is reduced without affecting the value of the product and its design. To find the best possible alternative from the choices we have incorporated a tool named as Decision Matrix. Decision Matrix gives the most appropriate result and is even easy to use. Hence the cost is reduced as a result of the analysis.

Key Words: Value Engineering (VE), Various phases of VE, Analysis Worksheet, Decision Matrix

1. INTRODUCTION:

Value Engineering (VE), which is originated from the US military industry in the early 60 of this century, has been extensively applied in construction industry nowadays. Foo, T.H.(2002) and Chong, S.N.(2002) has given some useful frameworks on the application of VE.^[1] However, in India, VE is mostly associated to any alternative design with the intention of cost cutting exercise for a project, which is merely one of the initial intentions of the VE. This paper outlines the basic frameworks of Value Engineering and presents a case study showing the merits of VE in a Bath Fittings Manufacturing Industry.

1.1 DEFINITION OF VALUE ENGINEERING:

Value Engineering is the systematic application of recognized techniques by multi-disciplined team(s) that identifies the function of a product or service; establishes a worth for that function; generates alternatives through the use of creative thinking; and provides the needed functions, reliably, at the lowest overall cost.

Value Engineering may be defined in other ways, as long as the definition contains the following three basic precepts:

- **1.** An organized review to improve value by using multi-disciplined teams of specialists knowing various aspects of the problem being studied.
- **2.** A function oriented approach to identify the essential functions of the system, product, or

service being studied, and the cost associated with those functions.

3. Creative thinking using recognized techniques to explore alternative ways of performing the functions at a lower cost, or to otherwise improve the design.

1.2 WHAT VALUE ENGINEERING ISN'T:

Value Engineering is not just "good engineering." It is not a suggestion program and it is not routine project or plan review. It is not typical cost reduction in that it doesn't "cheapen" the product or service, nor does it "cut corners." Value Engineering simply answers the question "what else will accomplish the purpose of the product, service, or process we are studying?" It stands to reason that any technique so useful should be applied to every product, and at each stage of the normal day-to-day development of a highway product. This is not the case. The practice of VE entails a certain amount of expense, that must be justified by potential cost savings. Accordingly there must be a recognized need for change and a distinct opportunity for financial benefit to warrant the added cost of a VE effort.

2. ROADBLOCKS TO COST EFFECTIVES:

The practice of VE doesn't imply that there may be intentional "gold plating," conscious neglect of responsibility, or unjustifiable error or oversight by the design team. VE simply recognizes that social, psychological, and economic conditions exist that may inhibit good value.

The following are some of the more common reasons for poor value:

- **1.** Lack of information, usually caused by a shortage of time. Too many decisions are based on feelings rather than facts.
- **2.** Wrong beliefs, insensitivity to public needs or unfortunate experience with products or processes used in unrelated prior applications.
- **3.** Habitual thinking, rigid application of standards, customs, and tradition without consideration of changing function, technology, and value.



International Research Journal of Engineering and Technology (IRJET)

e-ISSN: 2395-0056 p-ISSN: 2395-0072

T Volume: 06 Issue: 04 | Apr 2019

www.irjet.net

- **4.** Risk of personal loss, the ease and safety experienced in adherence to established procedures and policy.
- 5. Reluctance to seek advice, failure to admit ignorance of certain specialized aspects of project development.
- **6.** Negative attitudes, failure to recognize creativity or innovativeness.
- **7.** Over specifying, costs increase as close tolerances and finer finishes are specified. Many of these are unnecessary.
- **8.** Poor human relations, lack of good communication, misunderstanding, jealousy, and normal friction between people are usually a source of unnecessary cost. In complex projects, requiring the talents of many people, costs may sometimes be duplicated and redundant functions may be provided.^[2]

Cooper and Slagmulder, in their book, comprehensively discussed the interaction between the target costing method and value engineering. They elaborately present the Survival Zone for a product that consists of three characters:

- 1. Price,
- 2. Functionality,
- 3. Quality.

They discussed how these three factors ineract with each other and provide the Zone for the operations of the firm. This Survival Zone is presented in Figure 1. The interaction of price and functionality was, also, discussed by them. Here, an attempt has been made to incorporate the third method (QFD) in this set. It is believed that a mathematical model is the proper tool for this incorporation and its feasible region precisely demonstrates the Survival Zone, which was described in.

3. FIVE PHASES OF VE PROCESS DURING DESIGN PHASE:

Information Phase -

During this phase, the VE team gathers as much information as possible about the program requirements, project design, background, constraints, and estimated/projected costs. The team performs functional analysis of systems and subsystems to identify high cost areas. The project designer provides additional design data and participates in the initial VE team conference

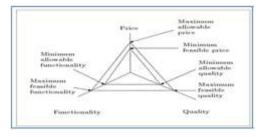


Figure 1. The survival zone for a product source

Speculative/Creative Phase - The team uses a group interaction process to identify alternative ideas for accomplishing the function of a system or subsystem.

Evaluation/Analytical Phase - The ideas generated during the speculative/creative phase are screened and evaluated by the team. The ideas showing the greatest potential for cost savings and project improvement are selected for further study.

Development/Recommendation Phase - The team researches the selected ideas and prepares descriptions, sketches, and life cycle cost estimates to support the VE proposal (VEP) recommendations.

Report Phase - The team presents the VEP's to the Government during an oral presentation at the conclusion of the workshop. Shortly after the completion of the VE workshop, a preliminary

VE report encompassing the entire VE effort is prepared by the VE team leader and submitted to the Government.

4. MEASURES TAKEN (POST STUDY):

The preliminary VE report addresses any and all pertinent data or information that resulted from the study. Information typically will include, but is not limited to, an executive summary, a list of items or process examined, alternatives, functional and life cycle cost analyses, VEP's and supporting information such as a description of the difference between existing and proposed design, advantages, and disadvantages; a list and analysis of design criteria or specifications that must be changed if the VEP's are accepted by the Government; and the cost and schedule impact of the VEP's if implemented by the Government. After the preliminary VE report is discussed with the project designer and the Government decisions are made, the VE team will prepare a final VE report to indicate those proposals that are accepted. In ARS, the decision to accept or reject VEP's is with the Research Program Representatives after consultation with the Engineering Project Manager and Contracting Officer for the project.

5. ACCESS TO SUCCESS:

There are many keys to the success of a VA program and it is wise to consider these issues before commencing the project, as errors in the project plan are difficult to correct,



without causing frustration, once the VA project has started. One of the most important initial steps in developing the VA process is to create a formal team of individuals to conduct the exercise. These individuals must be drawn from different parts of the business that affect the costs associated with design, manufacturing, supply and other relevant functions. In addition, the team must be focused on a product or product family in order to begin the exercise. Further key success factors include:

- a) Gain approval of senior management to conduct a Value Analysis exercise. Senior management support, endorsement and mandate for the VA project provide legitimacy and importance to the project within the business. This approval process also removes many of the obstacles that can prevent progress from being made by the team.
- b) Enlist a senior manager as a champion of the project to report back directly to the board of directors and also to act as the program leader.
- c) Once a program team has been developed it is important to select an operational leader to coordinate the efforts, monitor progress and to support the project champion. This leader will remain with the VA team throughout the life of the project and will be the central linking pin between the team and the senior management champion.
- d) Establish the reporting procedure for the team and the timing of the project. This project plan needs to be formal and displayed as a means of controlling and evaluating achievements against time.
- e) Present the VA concept and objectives of the team to all the middle and senior managers in the business.

6. CASE STUDY:

In this paper we have discussed a Bath Fitting product named CONC. FLUSH VALVE manufactured in LIDER (www.lider.co.in). LIDER is making a wide range of products conforming to international standards. It is the first company in India to be ISO 9001:2000 certified for designing and manufacturing of taps.

Value Engineering is applied to the Conc. Flush Valve. The steps used for this purpose are as follows :-

- **1.** Functional Analysis Worksheet is prepared for the different parts of the product.
- 2. Functional Evaluation is done of each part
- **3.** Creativity Worksheet

- **4.** Selection of alternative is done through Decision Matrix
- 5. Finding And Recommendation
- **6.** Conclusion

1. Functional AnalysisWorksheet

Product: Conc. Flush Valve

Qty	Part Name /Descr.	Function		Part		Assembly	
		Verb	Noun	Basic	Sec.	Basic	Sec.
1	Conc. Flush	Holds	Assembly	Х			
	Valve(1.25 ") Body						
	I	Facilitat es	Transfer		Х		
		Provide	Strength		Х		
1	Push Button	Indicate	Working		Х		
	I	Locate	Piston Rod		Х		
		Turn	p Cock Cup	Х			
		Facilitat es	Tightening		Х		
		Provide	Grip		Х		
1	Sleeve	Provide	Cover	Х			
		Prevent	Movement		Х		
		Improve	Appearanc e		Х		
1	Stop Cock Cup	Hold	Piston rod		Х		
	I	Provide	Locking		Х		
		Secure	Tightness		Х		
		Control	Direction		Х		
		Provide	Flushing	Х		X	
1	CFV Piston Base/Uppe r Nut	Provide	Sealing	Х			
	1	Prevent	Transfer		Х	1	
		Support	Piston Rod		Х		

ISO 9001:2008 Certified Journal | Page 2474



International Research Journal of Engineering and Technology (IRJET) e-ISSN: 2395-00

📅 Volume: 06 Issue: 04 | Apr 2019

www.irjet.net

		Locate	Piston Body		Х	
1	CFV Spring	Provide	Tension	Х		
		Retrieve	Piston		Х	
		Facilitat e	Locking		Х	
1	Bockey Washer	Secure	Tightness	Х		

Table 1: Functional Analysis Worksheet

2. Functional Evaluation:

Product: Conc. Flush Valve

Basic Function: Provide Flushing

Key Letter	Part	Function	Wt	% Cost
A	Conc. Flush Valve(1.25") Body	Holds Assembly	14	60.96
В	Push Button	Turn Stop Cock Cup	10	16.04
С	Sleeve	Provide Cover	13	11.76
D	Stop Cock Cup	Provide Flushing	12	03.20
Е	CFV Piston Base/Upper Nut	Provide Sealing	4	06.84
F	CFV Spring	Provide Tension	2	01.10
G	Bockey Washer	Secure Tightness	0	0.10

3. Cre.ativity Worksheet

Function: Turn Stop Cock Cup (Push Button)

- I. Change the material to Aluminium
- II. Change the material to Aluminium alloy.
- III. Change the material to Plastic.
- IV. Change the material to Polypropylene.
- V. Make it through Forging.

VI. Make the design simpler.

VII. Make it in wood.

VIII. Make threads on the inner side.

Sr No	Function	Creative Ideas and	Est. Cost (Rs)
		Development	
1	Turn Stop Cock Cup	Use Alluminium Alloy	40
		Use Plastic	20
		Use Polypropylene	22

4. Decision Matrix

Function: Turn Stop CockCup

Objectives are:-

 $B_{1+}=Cost$

B₂= Reliability

B₃= Performance

Weightage of each objective are:-

	B2	B3
B_1	B ₁ =2	B ₃ =1
	B ₂	B ₂

B ₁	2
B ₂	1
B ₃	1
Total(P ₁)	4

Using $w_i = B_i/P_1$ we get $w_1=0.5$, $w_2=0.25$, $w_3=0.25$

Alternatives are:-

C₁= Use Zamak (Aluminium Alloy)

C₂= Use Plastic

C₃= Use Polypropylene

e-ISSN: 2395-0056 p-ISSN: 2395-0072



International Research Journal of Engineering and Technology (IRJET) e-ISS

Volume: 06 Issue: 04 | Apr 2019

www.irjet.net

e-ISSN: 2395-0056 p-ISSN: 2395-0072

Objectives	B 1	B ₂	B ₃	
Weightage	0.5	0.25	0.25	Value
C1	⁸⁴ 42	⁸⁶ 21.5	⁸⁵ 21.25	84.75
C ₂	⁹⁰ 45	⁷³ 18.25	⁷¹ 17.75	81
C ₃	88 44	⁷⁷ 19.25	⁷³ 18.25	81.5

Alternative C_1 has the maximum value of 84.75

Cost Improvement Recommendation

Product:- Conc. Flush Valve

Quantity / year = 8000

Potential saving / year = Rs. 2,80,000/-

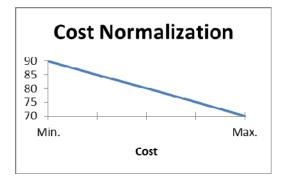


Figure 2: Cost Normalization

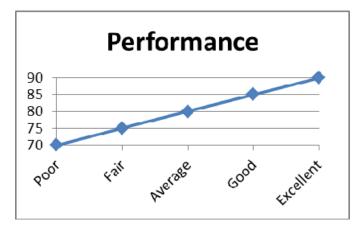


Figure 3: performance

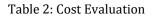
5. Finding And Recommendation:

Push Button is a manufactured item. At present it is made from brass. The material is costly and hence the cost of the part made out from it is also costly.

It is recommended that the Push Button should be made in the factory without changing the design of it through pressure die casting process. The proposed Push Button is to be made from Zamak (an aluminium alloy) which is cheaper than brass and with the use of PDC (pressure die casting) process, the excessive cost of machining is also eliminated.

Calculation of saving:

Item	Material cost (Rs.)	Machining cost(Rs)	Plating cost (Rs.)	Total cost (Rs.)
Push Button (Brass)	62	8	5	75
Push	27	8	5	40
Part Eliminated	-	-	-	-
Difference /part	35	0	0	35



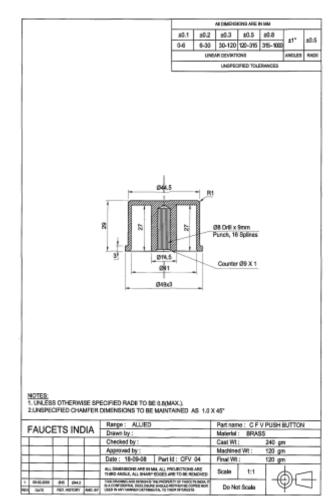


Figure 4: Design of Push Button

International Research Journal of Engineering and Technology (IRJET)e-ISVolume: 06 Issue: 04 | Apr 2019www.irjet.netp-IS

6. Conclusion:

IRIET

The total saving which can be incurred per annum by the implementation of above recommendation is Rs.2,80,000/-.

7. CONCLUSION & FUTURE SCOPE:-

The Value Engineering process and procedures are generally well defined and well-understood at most levels, including senior management. VE is recognized as an effective way to improve the performance of a project and/or reduce unnecessary capital and operating costs. The quality (qualifications and experience) of the team leader and specialists is a key ingredient to the success of the VE program. It is more effective and influential on the performance, quality, and cost of a project when done relatively early in the project schedule.

In the Case Study discussed above we have seen how the VE is used for the cost reduction without the change in the product design & its value. A proper decision matrix is prepared for choosing the appropriate alternative from the feasible choices available.

In Future we can make the changes in the design so that the Value of the product can even be enhanced. Various other Industrial Engineering tools can be even made use in further improvement.

REFERENCES:

- [1] Application of Value Engineering to Geotechnical Design for a Factory Structures on Soft Alluvial Flood Plain
- [2] Value Engineering Manual, West Virginia Department Of Transportation Division Of Highways Engineering Division
- [3] Cooper, R. and Slagmulder, R., Target Costing and Value Engineering.
- [4] F. Jariri & S.H. Zegordi Quality Function Deployment, Value Engineering and Target Costing, an Integrated Framework
- [5] Policies and Procedures, United States Department of Agriculture Research, Education, and Economics.