

Electricity Generation by using Waste Heat

Prof. Tabish Shah¹, Akshay S. Patil², Manoj S. Bidgar³, Rupesh B. Shelake⁴, Pratik R. Shinde⁵

¹Professor, ²UG Student, ³UG Student, ⁴UG Student, ⁵UG Student Electrical Engineering Department Sandip Institute of Engineering & Management, Nashik, Maharashtra, India ***

Abstract - A thermoelectric generator (TEG), also called a Seebeck generator, is a solid state device that converts heat (temperature differences) directly into electrical energy through a phenomenon called the Seebeck effect (a form of thermoelectric effect). Thermoelectric generators function like heat engines, but are less bulky and have no moving parts. However, TEGs are typically more expensive and less efficient.

Thermoelectric generators could be used in power plants in order to convert waste heat into additional electrical power and in automobiles as automotive thermoelectric generators (ATGs) to increase fuel efficiency. Another application is radioisotope thermoelectric generators which are used in space probes, which has the same mechanism but use radioisotopes to generate the required heat Peltier.

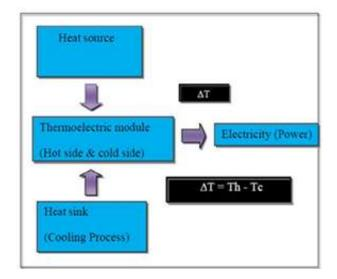
Key Words: Thermoelectric Generator, Heat Engine, Solid State Device etc.

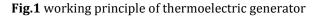
I. INTR.ODUCTION

As the dawn breaks, every day we come across some new technology or development in the field of science. The scope of this wide spectrum in which humans are encouraged to find a better substitute for the older technologies has made so many advancements to make dayto-day life easy. One such major point of focus today is to replace the electricity with the non-conventional energy resource-harvesting methods. In the same way, heat can be a good source to produce power from it. The principle of Seeback effect can be used for such applications. A German physicist - Thomas Seebeack, first described it as long ago in 1820. Two metals with a common contact point, where the potential developed due to the temperature difference in the other two ends of metals, is all about Seeback effect. Peltier module also follows the same principle. We have used TEC-12706 in our experimentations to know ways to optimize the use of a Peltier module. This paper shows that heat harvested from different heat sources generate different amount of voltages and overall power. Experimentations also showed that using different ways to extract heat from the other side of the module made output voltage to vary accordingly.

These days the demand of electricity is rising tremendously with the growing industries and household electrical appliances. To fulfil these daily requirements

different energy sources like coal, water, wind and solar energy are employed at a very high cost. From all these sources, energy is extracted and utilized but the demand for power is still at large. Even though the world is fast changing and developing there are still many villages and far flung areas where electricity is not reached and still a demand. From some the power generation method after harvesting energy, heat is simply wasted as by product into the environment. If such heat can be converted even in a small mill watt range, it can be reuse in domestic low power lighting and in running low power consumption electronic products. According to thermodynamics law of energy also known as law of conservation of energy, energy cannot be created nor destroy but can be transformed from one form to another. Thermoelectric device which work with the principle of Seebeck effect converts temperature gradient between the two junctions into voltage and vice versa can be utilize to harness electricity from heat. The basic generation of electric power from thermocouple is as both the junction is maintained at different temperature gradient i.e one side is heated with a heat source and the other side is attached with heat sink. The output voltage is directly proportional to the temperature difference between the two sides of the module. As the direct output of the device is normally low, it is further amplified with a Darlington pair transistors circuit.







II. PROBLEM STATEMENT

Some developing countries and most populated industrialized countries (India china Mongolia Korea) etc. have average of 3 to 10 hours of daily power-cuts because the increase in demand of consumer utilization electricity exceeds so that the production of electrical energy is lesser then the consumer demand. And also shortage of fossil fuel and coal i.e. about 60% of electricity is generated from fossil fuels. (Oil and gas) are imported from Arabian countries. So that pollution also may occur due to the combustion of this fossil fuel. And also the generating the power from these conventional sources may lead to harmful environment and pollute the nature. In the new generation they are depending upon the rechargeable batteries or diesel /petrol engine etc. when there is no power and at the time of load shedding. The use of generator is common in industrial and commercial sector. This ultimately increases the shortage of power and more cost.

THERMOELECTRIC OPERATING MODES

1. COOLING MODE

Alternating P and N type TE elements are wired electrically in series, and thermally in parallel. As the current passes through semiconductor elements, Peltier cooling lowers the temperature of the TEG cold side.

2. HEATING MODE

Reverse the polarity of the current. The previously hot side starts to cool and the cooler side now acts as the hot surface.

3. POWER GENERATION MODE

When a temperature difference is imposed across the device by adding an external heat source, the heat passing through the device is converted to electrical power. As the heat travels, power through the device is created. As the temperature difference increases, power output also increases system description and methodology.

III. BLOCK DIAGRAM

This section gives the brief description of each component used in designing the waste heat to generate electricity By using this thermoelectric power generation (TEPG) TEC12706 devices shown Whenever heating of one surface (waste heat example refrigerator outer surface heat, laptop heat, ion box heat, solar radiation heat ,even human body heat) is also an input of thermo electric generator. When heat is applied one side there will be a continuous electron or holes will flow continuously based on the temperature of heat. If the temperature is increases the voltage is also increases vice versa in such a way that the other side of thermoelectric generator is cold because heat transform is uniform then only electron will flow and voltage is developed at the output side of the thermoelectric generator.

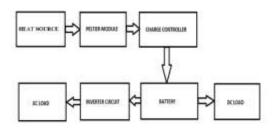


Fig.2 Block Diagram

Seebeck Effect Jon seebeck invented the new designed circuit consisting of two (cold and hot side) different thermal conducting materials, whose connections based on the different temperatures. In case of a Peltier cooler module the Seebeck voltage can be determined by 1. VS = α (Th -Tc)(1)

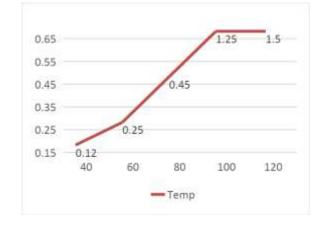
Where (Th-Tc) is the temp difference between heat applied and cold side of TEG.

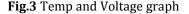
TEG components:-

- 1. Thermoelectric internal elements
- 2. Thermoelectric covering
- 3. Thermal withstanding

OBSERVATION TABLE

Sr.No	Temperature	Time	Voltage
1	60	1	0.25
2	80	2	0.45
3	100	3	1.25
4	120	4.5	1.5









REGULATOR IC LM 317:-LM 317 is a popular adjustable positive linear voltage regulator. which is regulate voltage below reference. If voltage is going to high that case we connect LM317.

Battery:- The +12 volt lead acid rechargeable battery is used for storing the electric charge as it has low current discharge capability, which is further used to drive the load.

LM339 voltage comparator:- LM339 buffer IC is comparing reference value and overvoltage value and prevent from over discharge of battery.

Relay:- Relay is electromagnetic devise which is used to isolate two circuit electrically and connected them magnetically.

MOSFET:- In the MOSFET we transfer thus ac into dc but mosfet get pulse is enter from PWM IC sg3524n from this we can convert dc supply into pure ac supply.

PWM (Inverting) IC:- The SG3524 where design for swiching regulator either polarity ,transformer coupled, dc to dc convertor.

ADVANTAGES

- 1. Environmental friendly
- 2. Recycles wasted heat energy.

3. Scalability, meaning that the device can be applied to any size heat source from a water heater to a manufacturer equipment.

4. Reliable source of energy.

5. Lower energy production cost

APPLICATIONS

- 1. Industrial waste heat recovery
- 2. Heat recovery from IC engine
- 3. DC voltage generation
- 4. Waste heat utilization and removal

REGULATOR IC LM 317

LM 317 is a popular adjustable positive linear voltage regulator. Which is regulate voltage below reference. If voltage is going to high that case we connect LM317.

Regulator IC is adjusted to 14.2 V in project. Because it through 12 V battery we charge. Without heat sink ambient temperature at 50 degree so we can use heat sink through which heat is dissipate in atmosphere.

RELAY

If battery of 12V is start to deep discharge below 8V in that case for preventing thus we can use transistor and comparator. By getting value from comparator relay is trip and cut out supply. Relay is electromagnetic devise which is used to isolate two circuits electrically and connect them magnetically.

Specification :- 7A/250V

MOSFET

MOSFET IRFZ44N is used.

After battery charged thus dc supply we required to convert into pure AC.

In the MOSFET we transfer thus AC into DC but MOSFET get pulse is enter from PWM IC sg3524n from this we can convert DC supply into pure AC supply. And after that we provide thus ac to step up transformer.

IV. DESCRIPTION OF EXPERIMENTS

In this project we are doing some modification for generation of electricity with help of thermoelectric generator which connected to heated side of boiler. the generated electricity stored in battery in between rectifier is connected to convert AC in DC stored its electricity used accordingly. In this project Seeback effect used when we give heat source to Peltier module it can generate electricity this electricity is variable in form so we can used capacitor so capacitor charge linearly after some time voltage generated is large so we used LM 317 voltage regulator it is set to 14.4 value so after this it pass this voltage and stored in battery. If we required AC supply we used MOSFET circuit it convert DC to AC. To get pulse to MOSFET is provided by PWM IC .if battery is deeply discharge we used relay and comparator. Comparator compares the value and given the signal to relay and relay disconnect circuit.

V. CONCLUSION

The temperature difference between the surfaces of Peltier module produces voltage and an arrangement can be designed for it. The arrangement provides heating and cooling to the opposite sides of Peltier module. Waste heat, woods or candle fumes can be used as the heating source and chilled water, ice or nitrous oxide can be used as the cooling source. It works on the principle of Seebeck effect according to which temperature difference between two dissimilar semiconductors produces. The generated voltages are proportional to the number of Peltier modules and the temperature difference between the surfaces. Later generated voltages are stabilized with the help of a buckboost converter. It can be used in remote areas, domestic areas and in industrial area.

VI. REFERENCES

1. S. Musorov, D. S. Chertikhina, S. N. Torgaev, T. G. Evtushenko, O. A. Kozhemyak, Control System for Peltier Element Air Dryer-2014, International Conference on Mechanical Engineering, Automation and Control Systems (MEACS), I Tomsk Polytechnic University, 978-1-4799-6221-1/14/\$31.00 ©2014 IEEE.

2. Allwin Jose, Alan D'souza, Sarvesh Dandekar, Jitesh Karamchandani, Pavan Kulkarni, Air Conditioner using Peltier Module, 2015 International Conference on Technologies for Sustainable Development (ICTSD-2015), 978-1-4799- 8187-8/15/\$31.00 ©2015 IEEE.

3. Takafumi Hatano, Mingcong Deng, and Shin Wakitani, A Cooling and Heat-retention System Actuated by Peltier Device Considering Fan-motor Control, 2014 IEEE International Conference on Automation Science and Engineering (CASE) Taipei, Taiwan, August 18-22, 2014, 978-1-4799-5283-0/14/\$31.00 ©2014 IEEE

4. Saket Kumar, Ashutosh Gupta, Gaurav Yadav, Hemender Pal Singh, Peltier Module for Refrigeration and Heating using Embedded System, 2015 International Conference on Recent Developments in Control, Automation and Power Engineering (RDCAPE), 78-1-4799-7247-0/15/\$31.00 ©2015 IEEE

5. Niculina Bădălan (Drăghici), Paul Svasta, Peltier Elements vs. Heat Sink in Cooling of High Power LEDs- 38th Int. Spring Seminar on Electronics Technology, 978-1-4799-8860-0/15/\$31.00 ©2015

6. Thermoelectric generator. (2017, March 14). Retrieved March 20, 2017, from https://en.wikipedia.org/wiki/Thermoelectric_genertor.

7. Oscar Angeles Fragoso, Fernando Adán Serrano Orosco, Jesús Audelo González and Georgiy Logvinov, Linear Theory of the Thermoelectric Cooling Based on the Peltier Effect- 2nd International Conference on Electrical and Electronics Engineering (ICEEE) and XI Conference on Electrical Engineering (CIE 2005) - - IEEE Catalog Number: 05EX1097 ISBN: 0-7803-9230-2/05/\$20.00 ©2005 IEEE.