

Effect and Optimization of Rheology Control Agent of Non-Damaging

Drilling Fluid

Ashna Jose¹, S M Sharful Islam², Boggavarapu Manideep³, Mr. Karthik M G⁴, Arjun Ramesh⁵, Dr. Kalpajit Hazarika⁶

^{1,2}Student & Dept. of Petroleum Engineering, Presidency University, Bangalore, India ⁶Assistant Professor, Dept. of Petroleum Engineering, Presidency University, Bangalore, India ***

Abstract - Drilling mud is one of the most important things in Oil and Gas well drilling operation. The most important is to decompose that used drilling mud. Conventional drilling mud is non-biodegradable in nature and harms the environment. In this study some specific biopolymers such as XC-polymer (XCP), pregelatinized starch (PGS) has been used to make in laboratory called Non-Damaging Drilling Fluid (NDDF) which is biodegradable, environment friendly. XC-polymer generally used as a viscosifier which controls the viscosity of the mud. Pregelatinized starch (PGS) is used as fluid loss control agent. Calcium Carbonate is used as weighing and bridging material. Biocide is used to prevent the bacterial action in the drilling mud. A rigorous study has been performed on the mud properties and found their excellent role in respective purpose in the Reservoir Drilling Fluid (RDF).

Key Words: Environment friendly, XC-polymer, PGS, NDDF, RDF

1. INTRODUCTION

Drilling fluid is an essential element of drilling operation, which is used to provide hydrostatic head, to carry out drill cuttings, to cooldown the drill bit and to act as a lubricant. There are several different types drilling fluid based on their composition and use. But the key factor which should be in mind before selection of drilling fluid is cost and its effect on environment.

The complex drilling fluid represents 15-18% of the total cost (about \$1 million) of petroleum well drilling. (1). Our aim should be utilizing that huge amount on such types of drilling mud which is a cost efficient, environment friendly and can be decompose easily.

The non-damaging drilling fluid (NDDF) is a clay and barite free polymer mud system mostly used in a pay zone section to avoid formation damage and to keep pay zone or reservoir intact. (2)

The NDDF consist of water as a base fluid, calcium carbonate ($CaCO_3$) (specific gravity of 2.7-2.8) as weighing and bridging material instead of barite (specific gravity of 4.2-4.7). The purpose of using $CaCO_3$ in NDDF is to form a low permeable filter cake on the well bore walls and thereby minimizing the invasion of filtrate and solid to the formation. The external filter cake minimizes fluid loss and solid invasion to the formation. (3)

Sodium hydroxide is used as pH controlling agent, the ideal pH of drilling fluid should be range between 8-12. Pre-gelatinized starch is used as a fluid loss control agent, it is used to minimizing the volume of fluid loss that slips into the formation. The higher the fluid loss, the thicker formation of the mud cake and as a result drill pipe will get stuck. (4)

Xanthan gum is used as a viscosifier in NDDF. It provides viscosity, solid suspending and fluid loss control. NDDF along with biocide will improve the stability of the drilling fluid, it helps to maintain the pH of the drilling fluid and keep its basic nature. If drilling fluid turns acidic (pH<7), it can cause corrosion in the drill pipe and damage the drill pipe, the replacement of drill pipe can add extra cost to the drilling operation.

2. EXPERIMENTAL PROCEDURE

2.1. Materials Used

In this project Xanthan Gum is used as biopolymer, Sodium Hydroxide is used as pH controlling agent, Calcium Carbonate is used as Weighing and bridging material, Corn Starch is used as Fluid loss control agent and Formaldehyde is used as biocide. The chemical formula and properties of the chemicals used are tabulated in table 2.1.



Sl. No	Name of the Chemical	Chemical formula	Properties
1	Xanthan Gum	C ₃₅ H ₄₉ O ₂₉ (monomer)	 Biodegradable Control properties such as plastic viscosity yield point and gel strength Very good shear thinning and suspension characteristics
2	Sodium Hydroxide	NaOH	Increase the pH of drilling fluidBiodegradable
3	Calcium Carbonate	CaCO ₃	 Bridge the pore throat on the formation surface Biodegradable
4	Corn Starch	$(C_6H_{10}O_5)_n$	 Environmental friendly and non-toxic Control the fluid loss of the drilling mud
5	Formaldehyde	CH ₂ O	Anti-bacterialSlow down the decomposition of mud

Table 2.1: Properties of Chemicals Used

2.2 Plan of work

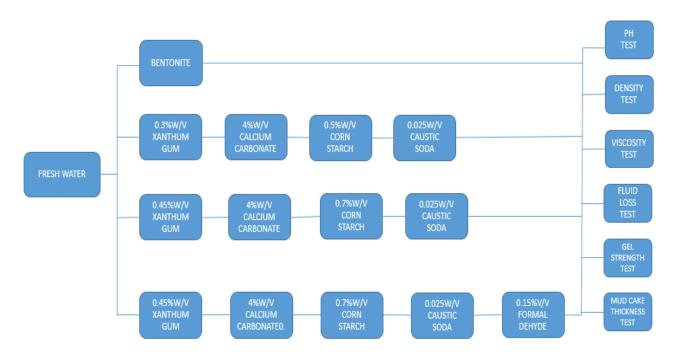


Fig 2.1: Methodology Flow Chart

The aim of our experiment is to study the changes in different rheological properties with respect to time and change in composition of chemicals used. We prepared four different types of muds, one conventional drilling mud and three non-damaging drilling muds. Then we find different rheological properties of these drilling muds using different equipment in drilling fluids and cement lab for within a span of 15 days (only once for conventional drilling mud). Within the span of 15 days we took the readings of different rheological properties seven times so that we can find how the values varies in time.

2.3 Mud Preparation

We used Remi Stirrer for the mixing of the drilling mud. Four drilling fluid samples are prepared for this study. Sample 1 is the conventional drilling fluid, where only bentonite is used. Other three samples are NDDF, where different environment friendly

chemicals are used in different concentration as shown in table 2.2. In sample 4 formaldehyde is used as biocide to reduce the degradation of biopolymer.

2.4 Instrumentation

For this experiment we used five equipments, they are remi stirrer, pH meter, mud balance, hand crank viscometer and LPLT filter press. Remi stirrer is used to mix all the additives together evenly. pH meter measures pH of the mud and mud balance measures its density. Properties like plastic viscosity, apparent viscosity, yield point and gel strength can be measured using hand crank viscometer. LPLT filter press is used to determine the fluid loss and mud cake thickness of the drilling fluid.

	Composit	Composition						
Components	Mud 1	Mud 2	Mud 3	Mud 4				
Fresh water (liters)	1.5	5	5	5				
Xanthan gum (grams)	-	15	22.5	22.5				
Calcium carbonate (grams)	-	200	200	200				
Corn starch (grams)	-	25	35	35				
Sodium hydroxide (grams)	-	1.3	1.3	1.3				
Formaldehyde (ml)	-	-	-	7.5				
Bentonite (grams)	30	-	-	-				

3. RESULTS AND DISCUSSION

3.1 pH

We can see that the pH of the mud 2 and mud 3 tends to decrease with the increase in time, but pH of mud 4 is almost constant. The optimum range of pH for drilling fluid is 8-12. From the above figure (Fig 3.1) we can observe that the drilling muds without formaldehyde (biocide) is falling below this range. So, these two drilling muds are not that efficient in the case of pH. The mud which contain biocide (mud 4) is having optimum pH.

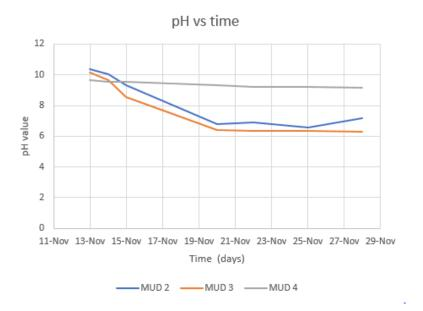


Chart 3.1: Relationship between pH Value and Time for 3 Different Muds

	e-155iv:	2393	-0050
]	p-ISSN:	2395	-0072

	рН	рН								
Date	Mud 2	Mud 3	Mud 4							
13/11	10.38	10.13	9.63							
14/11	10.04	9.64	9.56							
15/11	9.32	8.56	9.48							
20/11	6.91	6.38	9.32							
22/11	6.78	6.34	9.2							
25/11	6.58	6.25	9.23							
28/11	6.34	6.19	9.17							

Table 3.1: pH Readings for NDDFs

3.2 Fluid Loss and Mud Cake Thickness

Table 3.2: LPLT	Filter Press	Readings	for NDDFs
	I IIICI I I COO	Reduings	IOI NDDIS

	Sample	e 2		Sample	e 3		Sample 4		
Date	15 min (ml)	30 min (ml)	Mud cake (inch)	15 min (ml)	30 min (ml)	Mud cake(inch)	15 min (ml)	30 min (ml)	Mud cake (inch)
13/11	94	125	5/32	41	60	4/32	44	62.2	4/32
14/11	98	135	4/32	43	62.5	3/32	42	64.6	4/32
15/11	90	118	4/32	25	37	3/32	40	61.6	4/32
20/11	27	44.2	3/32	16.2	26.1	2/32	42	61.2	4/32
22/11	21.8	31.6	3/32	12.4	23.1	2/32	49	60.4	4/32
25/11	13.8	22	2/32	15	22.6	1/32	42	59.9	4/32
28/11	10.3	21.1	2/32-	15.6	25.4	1/32	37	58	4/32

From chart 3.21 fluid loss for mud 2 is very high in the first days because the quantity of fluid loss control agent (corn flour) is less in this mud. For mud 3 the fluid loss is maximum in first days and eventually decreasing. The mud which contain formaldehyde is having almost constant reading. The increase showing in the graph may be because of experimental error.

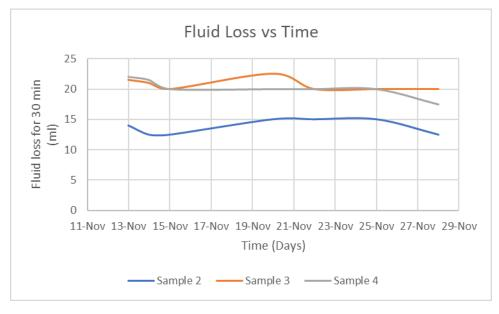


Chart 3.21: Relationship between Fluid Loss and Time for 3 Different Muds



International Research Journal of Engineering and Technology (IRJET)e-ISSN: 2395-0056Volume: 07 Issue: 11 | Nov 2020www.irjet.netp-ISSN: 2395-0072

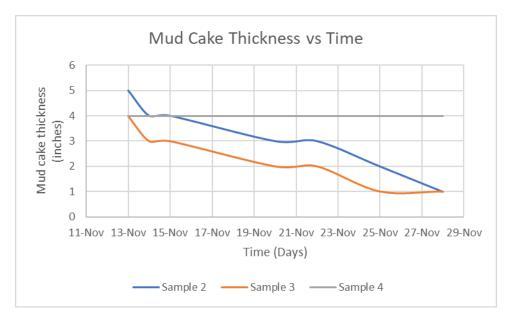


Chart 3.22: Relationship between Mud Cake Thickness and Time for 3 Different Muds

Chart 3.22 is showing the change in mud cake thickness with time. Mud cake thickness for mud 2 and mud 3 are decreasing with time. The increase in mud cake thickness of mud 2 might be instrumental error. The mud containing formaldehyde (mud 4) is not showing any change in mud cake thickness within our experimental span.

3.3 Viscosity, Yield Point and Gel Strength

We are using Xanthan gum as viscosifier in our drilling fluids. Viscosity is more for mud 3 than mud 2 because, we are using 0.45% of xanthan gum for mud 3; while 0.3% for mud 2. Formaldehyde doesn't have any influence on viscosity (chart 3.31). So, mud 3 and mud 4 doesn't have any major difference in the readings.

	600	300	PV	AV	ҮР	Gel strength	
Date	RPM	RPM	(cP)	(cP)	(lb/100sq.ft)	Initial	Final
13/11	46	37	8	23	29	45	50
14/11	44	36	8	22	28	44	47
15/11	43	34	7	21.5	27	39	41
20/11	42	34	8	21	26	37	39
22/11	40	33	7	20	26	35	37
25/11	39	31	8	19.5	23	33	35
28/11	38	31	7	19	24	35	39

	600	300	PV	AV	ҮР	Gel strengt	h
Date	RPM	RPM	(cP)	(cP)	(lb/100sq.ft)	Initial	Final
13/11	30	25	5	15	20	28	30
14/11	28	24	4	14	20	27	30
15/11	27	24	5	13.5	19	25	27
20/11	25	22	3	12.5	19	25	25
22/11	24	21	3	12	18	23	25
25/11	22	20	2	11	18	22	23
28/11	21	19	2	10.5	17	21	24

Table 3.31: Viscometer Readings for Sample 2

 Table 3.32: Viscometer Readings for Sample 3

	600	300	PV	AV	ҮР	Gel stren	gth
Date	RPM	RPM	(cP)	(cP)	(lb/100sq.ft)	Initial	Final
13/11	45	38	7	22.5	31	50	51
14/11	43	36	7	21.5	29	48	50
15/11	42	35	7	21	28	45	45
20/11	40	34	6	20	28	39	41
22/11	39	33	6	19.5	27	39	40
25/11	38	32	6	19	26	36	38
28/11	36	30	6	18	24	33	36

Table 3.33: Viscometer Readings for Sample 4

Formaldehyde is not influencing the value of yield point. Amount of xanthan gum used is the main cause of deviation in the values (chart 3.32).

Chart 3.33 shows that gel strength of the three muds are following almost similar pattern. Gel is not affected by the use of biocide (formaldehyde).

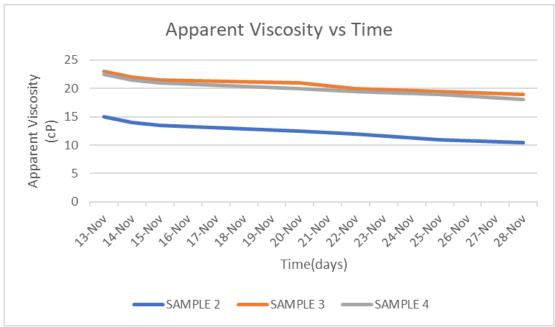


Chart 3.31: Relationship between Apparent Viscosity and Time for 3 Different Muds

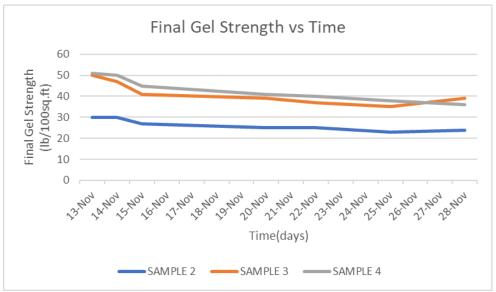


Chart 3.32: Relationship between Final Gel Strength and Time for 3 Different Muds

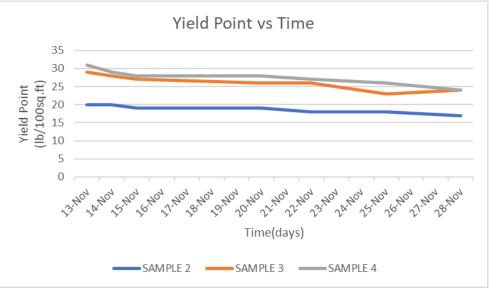


Chart 3.33: Relationship between Yield Point and Time for 3 Different Muds

3.4 Specific Gravity

Specific Gravity of the mud 4 is not showing any change with time. So that it is confirmed that the formaldehyde has some effect in specific gravity (figure 3.7). For mud 2 and mud 3 specific gravity is varying with time.

	Sample	Sample 2				Sample 3				Sample 4			
Date	Sp gr	ppg	Lb/ft ³	Psi/ft	Sp gr	ppg	Lb/ft ³	Psi/ft	Sp gr	Ppg	Lb/ft³	Psi/ft	
13/11	1.04	8.6	64	450	1.04	8.7	65	450	1.03	8.6	64	450	
14/11	1.03	8.6	64	450	1.03	8.6	64	450	1.03	8.6	64	450	
15/11	1.02	8.5	64	440	1.03	8.6	64	450	1.03	8.6	64	450	
20/11	1.03	8.6	64	440	1.03	8.6	64	440	1.04	8.6	65	450	
22/11	1.02	8.5	64	440	1.02	8.5	64	440	1.04	8.7	65	450	
25/11	1.03	8.6	64	440	1.03	8.6	64	440	1.03	8.6	64	440	
28/11	1.02	8.5	64	440	1.02	8.5	64	440	1.03	8.6	64	440	

Table 3.4: Density Readings for NDDFs



4. CONCLUSION

Non-Damaging Drilling Fluid (NDDF) is a clay and barite free environmental friendly polymer mud. We can dispose this mud anywhere because the components of this mud are degradable and environmental friendly. According to our study it is clear that the NDDF is giving almost same or better rheological properties as the conventional drilling fluid. So, we can get the all the properties of conventional drilling mud by varying the composition of components of non-damaging drilling fluid. We can use biocides like formaldehyde to limit the bacterial action on the mud, so that the deviation in rheological properties will be reduced. The NDDF with biocide can be used for a large span of time, while conventional drilling fluids can use only once because its components will decompose faster. According to our studies we can say that the non-damaging drilling fluids are efficient, environmental friendly, cost effective and easily decomposable. Use of this mud can save our earth from a huge pollution.

ACKNOWLEDGEMENT:

We would like to thank Dr. Kalpajit Hazarika, Assistant Professor, Department of Petroleum Engineering, Presidency University, Bangalore, for his constant guidance and motivation, we also thank him for providing tremendous resource and references about the current Scenario in oil and gas field. We are also grateful to all the faculties and staffs of Petroleum Department.

Nomenclature

AV Apparent Viscosity LPLT Low Pressure Low Temperature LWD Logging While Drilling NDDF Non-Damaging Drilling Fluid OBM Oil Based Mud PAC Polyanionic Cellulose PGS Pregelatinized Starch PV Plastic Viscosity RDF Reservoir Drilling Fluid WBM Water Based Mud XCP XC-Polymer YP Yield Point

REFERENCES

- 1. Bikoor S.O. Fattah K.A. (2013) The Influence of XC-Polymer on Drilling Fluid Filter Cake Properties and Formation Damage, Journal of Petroleum & Environmental Biotechnology, 4(5)
- Gogoi S.B. Talukdar P. (2015) A study on the Role of Pre-Gelatinized Starch (PGS) in the Non-Damaging Drilling Fluid (NDDF) for the Tipam Salt of Geleki Oil Field of Upper Assam Basin, International Journal of Applied Sciences and Biotechnology, 3(2):291-300
- 3. Kalita S. Talukdar P. Pandey A. Dutta U. & Singh R. (2018) Effectiveness of different Starches as Drilling Fluid Additives in Non-Damaging Drilling Fluid, International Journal of Applied Engineering Research, 13:12469-12474
- 4. Khodja M. Canselier J.P. Faiza B. Karim F. Cohaut N. & Benmounah A. (2010) Shale problems in Water-Based Drilling Fluid Optimization in the Hassi Messaoud Algerian Oil Fields, Applied Clay Science, 1:2-11
- 5. Talukdar P. (2017) Use of Reservoir and Environment Friendly Bio-Polymers in the Reservoir Drilling Fluid of Upper Assam Basin, International Journal of ChemTech Research, 10(7):169-180
- 6. Talukdar P. Gogoi S.B (2015) Effect and Optimization of Bactericide to control Biodegradation in Non-Damaging Drilling Fluid (NDDF), International Journal of Recent Scientific Research, 6(10):6788-6794
- Talukdar p. Gogoi S.B. (2015) Effective role of XC-Polymer in the Non-Damaging Drilling Fluid (NDDF) for Tipam Sand of Geleki Oilfield of Upper Assam Basin, International Journal of Research in Engineering and Applied Science, 5(5): 16-33
- 8. N.A Ghazal. N.H Alias. T.A.T mohd. Adeib S.I (2015) Potential of Corn Starch as Fluid Loss Control Agent, Applied Mechanics and Material, 682-687

- 9. Talukdar P. Gogoi S.B (2015) Use of Calcium Carbonate as Bridging and Weighting agent in the Non-Damaging Drilling Fluid for some oilfields of Upper Assam Basin, International Journal of Current Research, 7(8):18965-18980
- 10. Wang W.Z. Yang J.Z. Liu Y. & Ma Y.Q. (2008) The Effect of PH value of Drilling Fluids on Mud Additives, Journal of **Energy Resource Technology**
- 11. Anuh C.Y. Igwilo K.C. Anane P.A.L. Daramola O, Omokote O. (2017) Environmentally Friendly Fluid Loss Control Agent in Water- based mud for oil and gas drilling operation, ISSN 0973-4562, 12(8): 1520-1523
- 12. Sandra C. Martin B. Guarneri A (2002) Non -Damaging Drilling Fluids, US6495493 B1