# ANALYSIS AND DESIGN OF MULTI-STOREY BUILDING WITH SHEAR WALL AT DIFFERENT LOCATIONS

# Nunna Madhava Rao<sup>1</sup>, V.SIVA NAGENDRA BABU<sup>2</sup>

M. Tech Scholar<sup>1</sup>, Asst Professor<sup>2</sup>, Department of Civil Engineering, ST. Mary's Group of Institutions Guntur, Andhra

#### Pradesh, India

\_\_\_\_\_\*\*\*\_\_\_\_\_

**Abstract:** Shear divider frameworks are among the most well-known parallel burden opposing frameworks utilized in elevated structures. Shear dividers are commonly introduced along both the length and width of a structure. Shear dividers are like upward situated wide pillars that convey quake stacks down to the establishment. A shear divider is an unbending vertical stomach in building development that moves sidelong powers from outside dividers, floors, and rooftops to the ground establishment toward a path corresponding to their planes. Wind, tremor, and lopsided settlement loads, joined with the heaviness of the design and tenants, make incredible bending (torsional) powers. These powers are adequately amazing to in a real sense tear (shear) a structure separated. Building up a casing by appending or embedding an inflexible divider inside it keeps up with the state of the casing and forestalls pivot at the joints. Shear dividers are particularly significant in tall structures that experience sidelong wind and seismic powers. There is a bounty of writing accessible to help you in planning and investigating shear dividers. Nonetheless, the choice with regards to where to put a shear divider in a multi-story building is seldom examined in the writing. There are various programming bundles accessible to find and plan the shear divider in a design, including ETABS, SAP, STAAD PRO, and others. The primary objective of this paper is to observe an answer for the shear divider area in a multi-story building utilizing Etabs nonlinear for a built up substantial structure.

# Keyword's : Nonlinear Analysis, Lateral forces, torsional

#### Introduction

Shear dividers are upward parts of a flat power obstruction framework. Shear dividers are built to moderate the impacts of parallel burden on a construction. In private development, shear dividers are straight outside dividers that ordinarily structure a case that gives all of the parallel help for the structure. Shear dividers have the strength and firmness to withstand flat powers when they are appropriately planned and constructed.

An inflexible vertical stomach fit for moving sidelong powers from outside dividers, floors, and rooftops to the ground establishment toward a path corresponding to their planes in building development. Supported substantial dividers and vertical brackets are two models. Wind, quake, and lopsided settlement loads, joined with the heaviness of the construction and tenants, make amazing curving (twist) powers. Shear dividers have turned into a significant part of midand skyscraper private structures in the course of the most recent twenty years. These dividers are set in building plans as a component of a tremor safe structure configuration to decrease parallel relocations under quake loads. Thus, shear-divider outline structures are gotten.

Shear divider structures are ordinarily standard in arrangement and rise. Notwithstanding, lower floors in certain structures are utilized for business purposes, and the structures have bigger arrangement aspects on those floors. Sometimes, higher floor levels have difficulties. Shear divider structures are regularly utilized for private purposes and can house somewhere in the range of 100 and 500 individuals.

#### 1.1 Objective

Shear dividers are intended to withstand not just gravity/vertical burdens (because of self-weight and other living/moving burdens), yet in addition tremor/wind horizontal burdens. The dividers are fundamentally incorporated with the rooftops/floors (stomachs) and other sidelong dividers that stumble into at right points, furnishing the structure structures with three-dimensional soundness.

Structures with shear dividers are more steady. Since their supporting region (complete cross-sectional space of all shear dividers) corresponding to add up to building plans region is nearly more noteworthy, rather than RCC outlined designs. Dividers should withstand the inspire powers brought about by the breeze's draw. Shear powers that attempt to push the dividers over should be opposed by the dividers. The breeze's parallel power, which attempts to push the dividers in and pull them away from the structure, should be opposed by the dividers.

Shear dividers rush to assemble, and in a nation like India, where asylum is basic, shear dividers can be underlying a brief timeframe. They are likewise worked with a serious level of accuracy when contrasted with customary block structures. Thus, the essential objective of shear dividers is to build a protected, tall, and tastefully satisfying construction.

# 2. Literature Review

Shear divider framework improvement for development has progressed significantly lately. Shear divider frameworks were at first evolved to lessen harm brought about by seismic tremors, work necessities, increment developing fortitude, abbreviate development time, decrease cost, and work on personal satisfaction.

U.H. Varyani depicted shear walled structures exposed to flat loads. In his plan, he considers that "built up concrete outlined structures are sufficient for opposing both vertical and flat loads following up on shear dividers of a structure." This is the second version of "Plan of Structures" distributed in 2002. He portrayed the shear divider inflexibility, torsional unbending nature, and shear focus of a structure exhaustively.

S.K. Duggal, who has a distinct fascination with structures, given a definite portrayal of built up substantial structures in his book "Earth tremor safe plan of constructions," depicting shear dividers as "a divider in a structure that opposes horizontal burdens starting from wind or quakes." He considered flexural strength in the divider to be the prevailing power in figuring out which construction configuration to use in tall shear dividers. He meticulously described the different kinds of shear dividers and their heap bearing limits as per code prerequisites.

Mr A.P. Jadhav, Associate Professor at Rajarambapu Institute of Technology in Rajaramnagar, Islampur, has given a point by point report on the structure turn out utilized for shear divider development.

Mr.A.P.Jadhav underscored the significance of speed in development just as the requirement for seismic tremor safe designs for better life maintainability.

A report on the impacts of openings in shear dividers on primary seismic reaction by sharminriza chowdhary, branch of structural designing dhake-1208, Bangladesh, basically centered around the plan of shear dividers with openings on seismic reaction utilizing E-Tabs; i.e expanded three-dimensional investigations of structures. This report clarifies exhaustively how ETABS can be utilized to adequately configuration shear dividers.

# 3. Shear Walls

Vertical parts of a flat power obstruction framework are shear dividers. Shear dividers are built to alleviate the impacts of sidelong burden on a construction. In private development, shear dividers are straight outside dividers that normally structure a container that gives all of the horizontal help for the structure. Shear dividers have the strength and solidness to withstand flat powers when they are appropriately planned and fabricated.

In building development, an unbending vertical stomach fit for moving sidelong powers from outside dividers, floors, and rooftops to the ground establishment toward a path corresponding to their planes. Two models are built up substantial dividers and vertical supports. At the point when wind, quake, and lopsided settlement loads join with the heaviness of the design and tenants, amazing bending (twist) powers are made. These powers can in a real sense tear (shear) a structure separated. Building up an edge by connecting or setting an inflexible divider inside it keeps the casing's shape and forestalls revolution at the joints. Shear dividers are especially significant in elevated structures that are dependent upon parallel breeze and seismic powers. IRJET Volume: 08 Issue: 12 | Dec 2021

#### .3.1 Purpose of Constructing Shear Walls

Shear dividers are intended to withstand not just gravity/vertical burdens (because of self-weight and other living/moving burdens), yet in addition quake/wind sidelong loads. The dividers are basically incorporated with the rooftops/floors (stomachs) and other sidelong dividers that stumble into at right points, giving the structure structures three-dimensional soundness.

Shear dividers make structures more steady. Since, in contrast with RCC outlined designs, their supporting region (absolute cross-sectional space of all shear dividers) according to add up to building plans region is nearly more noteworthy.

The elevate powers brought about by the breeze's force should be consumed by the dividers. Shear powers that endeavor to push the dividers over should be met with obstruction from the dividers. The horizontal power of the breeze should be opposed by the dividers, which attempt to push the dividers in and pull them away from the structure. Since the individuals are concretized utilizing formwork, shear dividers rush to develop. Since shear dividers give such an undeniable degree of accuracy, they don't need any extra putting or wrapping up.

# 4. Design of Shear Walls

#### 4.1 Materials and Properties:

Type of frame: Special RC moment resisting frame fixed at the base<sup>II</sup>

#### Seismic zone: II

Number of storey: Thirteen

- Floor height: 3.0 m
- Depth of Slab: 150 mm
- Size of beam: (200 × 600) mm
- Size of column : (450 × 450) mm
- Spacing between frames: 5 m along x and 5m along y- directions
- Live load on floor: 2 KN/m2
- Floor finish: 1.5 KN/m2
- Wall load: 10 KN/m

- Materials: M 30 concrete, Fe 500 steel Material
- Thickness of wall: 200 mm
- Thickness of shear wall: 200mm
- Density of concrete: 25 KN/m<sup>3</sup>
- Density of infill: 20 KN/m<sup>3</sup>
- Type of soil: Hard
- Response spectra: As per IS 1893(Part-1):2002
  - Damping of structure: 3 percent.

#### 5. Design of Shear Wall Building Using E-Tabs




Figure 1. Plan in etabs

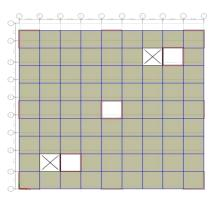


Figure 2. Beams and shear walls




Figure 3. Slabs after they are assigned

# e-ISSN: 2395-0056 p-ISSN: 2395-0072

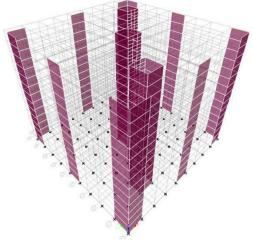


Figure 4. View after it is assigned

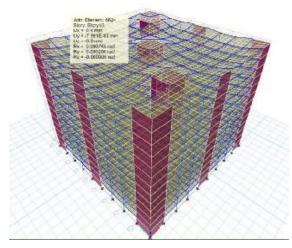


Figure 5. Deflection diagram

# 5.1. Storey Displacement

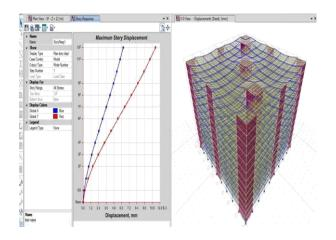
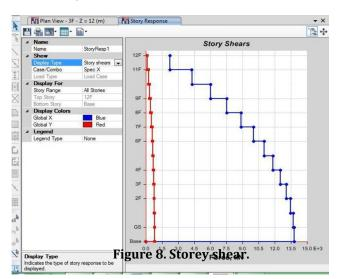


Figure 6. Storey displacement.

5.2. Storey shear



# 5.3 Lateral forces

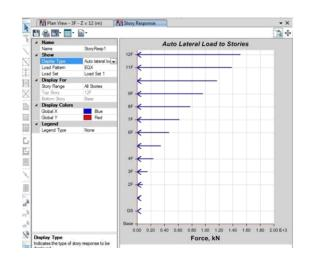
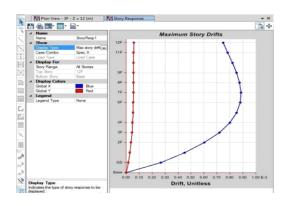
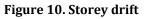


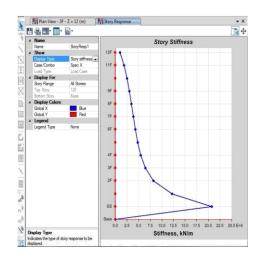
Figure 9. Lateral forces.

# 5.5 Storey story





#### 5.5 storey stiffness



#### Figure 11. Storey stiffness

8 8	8	8	8	8	8	8	8	8
			1					
			1					
			1					
-			i					
			1					
			1					
			i					
			1					·"
			1					

Elevation View - A Pier Longitudinal Reinforcing Areas (mm²) (IS 456:2000)

Figure 12. Designing reinforcement

area.

# 6. Conclusion

Thus shear walls are one of the most effective building elements in resisting lateral forces during earthquake. By constructing shear walls damages due to effect of lateral forces due to earthquake and high winds can be minimized. Shear walls construction will provide larger stiffness to the buildings there by reducing the damage to structure and its contents. Not only has its strength, in order to accommodate huge number of population in a small area tall structured with shear walls are considered to be most useful. Hence for a developing nation like India shear wall construction is considered to be a back bone for construction industry.

#### Reference

- IS CODE 456:2016
- IS CODE 1893:2002
- IS CODE 10262:2000