

VIDEO STREAM ANALYSIS IN CLOUDS FRAMEWORK FOR HIGH-PERFORMANCE VIDEO ANALYSIS USING VIDEO SYNCHRONIZATION **ANALYSIS ALGORITHM**

A.Anto Lourdu Xavier Raj¹, A.Mario Macrina²

¹B.E, Department of Computer Science, Sona College of Technology, Salem, India. ²B.Tech, Department of Information Technology, Sona College of Technology, Salem, India. ***

Abstract - The latest developments in computer vision and neural networks are doing more surveillance video searches and rather automated algorithms than human analysis. This happens in parallel, with advanced computing on the edges where the video is analyzed to include edge devices and clustered into video sources that are hierarchically close to each other. Video analysis systems have been introduced to extract useful information from these data. However, these systems are expensive and require human supervision, and time-consuming. The probability of extracting inaccurate information is also high due to human involvement. To solve these problems, propose a high-performance video analysis platform based on cloud computing. The platform minimizes human intervention, reduces time calculations, and enables a large number of processing of video streams. At the same time, it delivers high data transmission performance by processing a large number of video streams to reduce data transmission while optimizing the occupancy of GPU resources in the cloud. The proposed video processing platform is to evaluate the video synchronization analysis algorithm (VSAA) in three stages. The first evaluation was done with Jumping to evaluate the extensibility of the platform. This evaluation involves distributing the captured video stream and effectively using the resources available in the cloud. The second evaluation is performed on a node in the personal cloud. Not only looking for processing and bandwidth but also the limits of actual experimental measurements, not just sparse footage. The algorithm requires clear explanation and knowledge experimentation to determine load information by providing a balance between the edge and the cloud.

Key Words: unbounded variation, Video Synchronization Analysis Algorithm (VSAA), continuous functions, dimension fractal, Infinite Length of variation.

1.INTRODUCTION

With the rapid development of video applications on social networks, how to support various terminal devices such as personal computers, smartphones, and tablet PCs is an important issue for video content service providers. Due to the non-uniformity of the terminal device such as different processor power, screen resolution, etc., the video will need to be adapted to different terminals of the video player but

will be transcoded. Converting video formats (resolution, bitrate, etc.) is video Transcoding. This is a computationally intensive task. Not only that, it's an important technology for content distribution networks, but it's also widely used in cloud download services. In recent years, with the fast improvement of informal community video applications and ongoing video on the Internet, conventional video transcoding on a solitary machine cannot, at this point meet the productivity prerequisites of huge scope video transcoding assignments. Accordingly, researchers and enterprises have proposed different equal video transcoding strategies that need the advantages of circulated bunches to diminish transcoding time and improve transcoding productivity. Of these, the most generally utilized Hadoopbased circulated equal video transcoding technique planning decrease. In any case, these strategies have the accompanying shortcomings. Most importantly, conventional video transcoding using maps reduces the need to store video on Hadoop's HDFS, and video read and write operations read and write disks and network I/O. This incurs additional overhead. Secondly, the reduced mapping does not support the original watering video, so need to change the mapping file input format class to reduce HDFS, which will expand the intricacy of framework improvement video Read and write files. Additionally, current equal video transcoding strategies tackle the work issue of the solitary equal transcoding technique. Nonetheless, these techniques don't take the issue of booking transcoding errands to record. This paper proposes an information-driven equal video transcoding answer for CDNs and mists. In the first place, it figures the position of all-known motion pictures throughout some stretch of time by breaking down Spark's weblog information in a memory registering climate.

According to the popularity ranking of the movie, Hadoop, the subsequent scheduled video transcoding work. With reduced parallel video transcoding using maps, store video records in a common document framework to lessen the overhead of reading and writing desks in the map and reduce network work. Video splits are calculated without actually spitting out and using FF MPEG for record keyframes. This method of pushing maps can reduce the computing tasks of video files and significantly improve parallel conversion efficiency. Information-driven equal video transcoding is being sent in a private cloud.



Registering, stockpiling, and organization assets are overseen through the cloud stack. As demonstrated in Figure 1, the framework comprises a shady bunch, a common document framework, and a web application worker. Overcast groups incorporate segments like flashes, Hadoop map decrease, and HDFS. Sparkles are utilized for enormous scope web log information examination and mining, and relief map equal video transcoding. Organization log information records and transcoding setup documents are put away in HDFS. The common record framework is utilized for transcoding to store unique recordings. The web application server is responsible for scheduling parallel video transcoding tasks. Based on the results of the weblog analysis, access the video with a large number of users within a certain period of time during the transcoding and priority period of the web application server. The data in this article comes from the CDN server weblog file. The document is around 50 GB in size and contains more than 1.3 million records. Weblog documents record the conduct of interpersonal organization video applications that clients access throughout some stretch of time. As far as information design, weblog documents are ordinary semiorganized information. Request investigation of weblog records should think about computational productivity yet in addition information quality. By and by, information quality issues, for example, absent and mistaken field esteems are regular in weblog information. In this way, are utilizing a conveyed sparkle group in the cloud to intelligently dissect weblog documents and perform information investigation and examination.

2. Literature Survey

Cost and Processing Costs and Network Speeds, Data Privacy Speeds, and Network Sharing of Data between Multiple Cameras: Architectural choices that affect video analytics applications include several system-wide requirements.[1] Sparkle is a quick and generally disseminated registering framework for enormous scope information handling. Sparkle uses a model of a non-cyclic chart on every specialist hub in a memory-stored group for the yield of each equal activity.[2] As processors become smaller, more powerful, and cheaper compared to Hadoop's map reduction, sensor applications for networks work at the edge (capture device) or central host (using the "edge cloud"). [3] There is a problem with where to run it. Edge (including one or more) network systems and cloud or dedicated hosts. In addition to power and processor costs, there are bandwidth considerations. [4] The signal processed at the edge can reduce the bandwidth by a single device, and if there are thousands or millions of devices that can be used for the application, this bandwidth is a lot. Saves on the cost of processing power that can be balanced across devices. [5][6] This investigation investigates the preparing data transfer capacity compromises of video examination applications anxious cloud camera organizations. Attention is on programming design, more explicit video investigation

programming calculation engineering. Describes the physical components of the Edge Cloud network architecture. [7] Have investigated a complete system, in which the components of the network and host hardware systems generally deal with the trade-offs in the distribution of algorithmic components. [8]

Video analysis provides a relatively large data survey because video data is often larger than the application used to capture many, fewer data points, such as temperature and air quality. [9]

In this article, the quantitative and experimental analysis focuses on second place. These requirements affect how hosts on the edge network are most efficiently routed. The reason for this article is to recognize the prerequisites of the technique, control the area of the viable strategy, and give quantitative proof of its activity [10] [11]. Practically speaking, the decision and position of calculation modules are application subordinate. Some video investigation undertakings are possibly edges if more succinct highlights are conveyed to the host for higher data transmission compacted video handling. The easiest model is movement identification, where just double signals are utilized for movement transmission. [12] Here the cycle is isolated, for instance, on the off chance that it is resolved to move to the edge, brief active attributes are shipped off the host to perform abnormality recognition on them. Some of the time nothing is done at the edge where the face and tag acknowledgment (aside from pressure) is done to the focal information base. [13] In some cases, low-transfer speed movement recognition is utilized as a trigger to send hightransmission capacity packed video during a movement cycle. This study is a prime example and does not believe in providing all network video analysis techniques, architectures, or applying comprehensive therapies. Instead, chose to use a common video analysis application as such a monitoring and traffic monitoring method, and to determine its processing and bandwidth requirements.

In elaborating on these warnings, research believes that the selected task is widely used. A review of trade-off practices helps with the tasks of a similarly designed video analytics architecture and the benefits of a common example of cloud balance. A clever augmentation to other plan errands. [14] The commitments of this paper are as per the following. [16] Can measure their fleeting and spatial qualities and how flags from public cameras can essentially diminish the heap of inadequate certifiable video investigation applications (swarms, Traffic, buildings) was analyzed. For the selected "general" video analysis method, determined that their processing and bandwidth analyzed the relative contributions and (upper limit) of the experimental actual video explain how these results help position the algorithm. [15] In this section, Help is a common the method used in video analysis to understand and explain processing and bandwidth requirements and how these cans help. Choose a



method and its experiment, and a set of methods in measuring these requirements. A conventional gadget used to diminish video transmission from public cameras is a movement sensor. At the point when an unexpected expansion in heat from an article, for example, a human or creature is available, the sensor triggers inactive infrared movement. If the reflected signal in the scene changes from motion, the sensor triggers active ultrasonic motion. [16] These essential sensors don't give advanced video movement examination and can likewise trigger the flexibility of various movement qualities and higher goal spatial districts.

Video work examination techniques are normally applied to the extraction of moving items to a static foundation, a scene in an understanding public space that starts with alleged foundation deduction. Statistical pixel (Px) modeling techniques typically use a combination of Gaussian techniques to determine the state of multiple models that represent the intensity of background pixels. [17] The optical flow method detects motion as a local shift in pixel intensity over time. The optical flow method avoids the frequent occurrence of noisy foreground areas. However, they are relatively time-consuming and movements cannot be measured in the flat intensity range to spend search time for the best match. [18] This can be reduced by extracting the edge of the first space and determining the translation frame and motion edge of the trailing edge. When the closer view pixel is found, the movement attributes are resolved, and there are generally two different ways to do this: direction following and movement streaming. For orbit tracking, segmentation is performed on the first individual discrete object, the path of which is followed by a normal filter or particle filter method over time. [19] For intricate and swarmed scenes, the movement stream method can be adopted for poor segmentation or fewer obstacles to discontinuous trajectories. For example, it can be said that the lanes of a road have a high density of specific directions, average velocities, and movements, in contrast to movement flow countermeasure group dynamics, discrete vehicle, and person tracking. [20] Statistics for these groups typically meet the requirements of the application, and if so, they can avoid mistake inclined and tedious division and follow.

3. Material and Methods

Video transfers from these cameras should be broke down to remove helpful data for object recognition and article characterization. Target location from these video transfers is one of the vital applications in video examination and is the beginning stage for other complex video investigation applications. Video examination is an asset escalated measure that numerous PC networks require, information asset handle picture calculation transmission and capacity camera utilities to shield and stream from a great many arrangements to help law authorization offices.

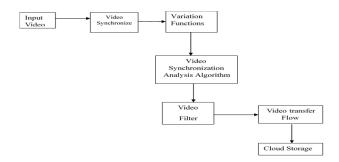


Figure 1 Video Synchronization Analysis Algorithm (VSAA) Proposed Diagram

The rapid increase in the availability of high-quality and inexpensive camcorders has recently been observed. This has prompted the inescapable utilization of these cameras for security and reconnaissance purposes. As per different requirements, surveys of recorded video transfers are investigated by the administrator. Manual investigation of recorded video transfers is a costly undertaking not just is it tedious, it likewise requires staff, office working environments, and a lot of assets. A human administrator will lose thickness from the video screen after just 20 minutes. It isn't reasonable to go through the recording recorded in a restricted time circumstance.

3.1 Video Synchronization

This segment traces the proposed system, its various parts, and their associations. The proposed system gives an adaptable and robotized answer for client mediation and video transfer examination with insignificant inertness. It likewise gives video transfer catch, saves, and search capacities. This framework analyzes and processes video streams efficiently and reduces processing delays by using an installation server in the cloud. It automatically identifies and enables users through the process of finding objects and events of interest. The video stream captured in the laboratory building reported in this article and stored on the road from a cluster of cameras. The video transfer is then moved to distributed storage for additional investigation and preparation. The framework design of the video examination structure shows the video transfer investigation measure introduced to isolate register hubs. will discuss the components of the structure and investigate the remainder of the video transfer in this segment.

3.2 Video Synchronization Analysis Algorithm (VSAA)

The structure centers on setting up an adaptable and incredible distributed computing stage for the computerized examination of thousands of recordings that have been spilled with high recognition and characterization exactness. Administrators utilizing this structure indicate logical standards and video span transfers for examination. The defined parameters of the analysis conditions are used to detect objects of interest detected (face, car, truck, or truck) and classified objects based on size/color. The recorded video stream is then automatically decoded and obtained from cloud resource analysis and cloud storage. The operator will be notified after the video analysis is complete and the analysis results can be accessed from the cloud storage.

3.3 Video Transfer Flow

There are a total of 6 million cameras. Camera-based traffic monitoring and speed limit enforcement have increased slightly over. In traditional video analysis methods, video streams from surveillance cameras are either observed live or recorded on a bank or PC for additional preparation. The framework is installed on a cloud computing server and uses a GPU to reduce latency in the video analytics process. This cloud-based arrangement gives the capacity to investigate transfers for video-on-request and ongoing observing and occasion examination. The structure has a two-contextual analysis rating. The principal case is for vehicle discovery and grouping from a recorded video transfer, and the second is for face identification from a video transfer.

4. RESULT AND DISCUSSION

In real life, operators may be busy looking for interests, especially when resources are scarce and relatively fast needs to be seen, live broadcasts and recorded video content, and the situation gets worse. To conquer these difficulties, propose a cloud-based video transfer examination structure for object identification and characterization. If think it will be beneficial, it may mean that as a result of the strategy, 91% of people know that they do not know the importance of this strategic decision.

Table 1	Accuracy	of Filter	Video
---------	----------	-----------	-------

Number			
of Data %	SRA in %	FDTA in %	VSAA in %
20	38	51	67
40	49	63	74
75	57	67	86
100	61	76	91

Т

L

We have chosen these contextual investigations for a wide scope of uses in the field of video examination. The following are the fundamental commitments of this article: First, can rapidly dissect a large number of saved recorded video transfers and assemble a versatile and incredible cloud arrangement.

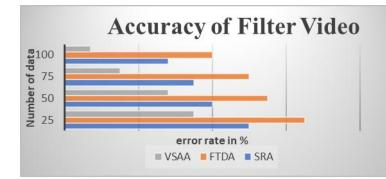
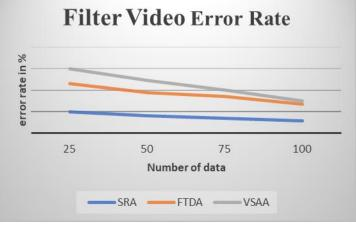


Figure 2 Filter Video Accuracy

Therefore, processing cloud video streams offer largescale, high-precision computing speed and efficiency for realworld video analytics systems, and have the potential to become an active field of study. The algorithm proposed in Figure 2 resembles the trajectory of the proposed algorithm (SRA) Fast Static Data Algorithm (FTDA) system. The Video Synchronization Analysis Algorithm (VSAA) contains 3 of the first 3 joint variables. Orbital planning can be established after exercise. As can see in the picture, the traditional method of orbit planning, orbit planning.

4.2 Filter Video Error Rate

This simple, start with the results of the conference paper with dynamic filtering and trigonometric (especially sine) related trajectory generators, acceleration or jerk curve velocities. These results are summarized. The main advantage is that sinusoidal filters reduce residual vibration, as movement constraints can be better and smoother met by using rectangles.





ISO 9001:2008 Certified Journal

Advances in video catch, stockpiling, and figuring innovations have perceived that associations and people can be secured by the presentation of mechanized observation frameworks. With the presentation of video reconnaissance frameworks, it has been doing great since the most recent twenty years. These frameworks use object identification, object acknowledgment, object following, and movement forecast calculations. Figure 3 Similar Recommended Algorithm (SRA) The Fast Static Data Algorithm (FDA) is designed to minimize existing technology by designing additional sensors and modifying the control scheme based on residual vibration. Proposed System Orbit Video Synchronization Analysis Algorithm (VSAA). Amplitude and pulse sequence shaping moves the input point to represent the proper delay.

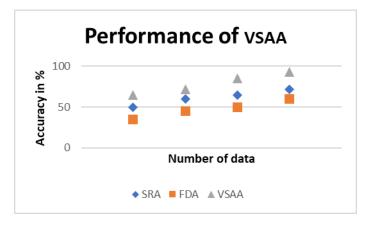
Table 2 Filter	Video	Error	Rate
-----------------------	-------	-------	------

Number of Data	SRA	FDA	VSAA
%	in %	in %	in %
20	62	49	33
40	51	37	26
75	43	36	14
100	39	26	9

A fair comparison between these methods requires the introduction of filter time delays and an increase in the duration of motion estimation. In this regard, it is known that the high robustness of the input shaping table 2 is achieved by increasing the number of delayed pulses introduced by the formation of the former and the corresponding movements generated. Inverting a filterbased system does not delay tracking the reference signal.

4.3 Performance of VSAA

Second, it robotizes the video investigation measure, which requires no or negligible manual intercession. Third, to accomplish high objective location and arrangement precision in the video examination measure. This work is an all-inclusive adaptation of the past work. Huge frameworks regularly comprise hundreds or thousands of cameras that cover a huge territory. The video transfer is caught, prepared by a nearby handling worker, and later shipped off a cloudbased capacity framework for enormous scope examination. Therefore, a huge amount of computational, highperformance, scalable computational methods of video streams can be a decent decision for exceptional returns in a limited capacity to focus time that needs are processed and analyzed. I will. However, it is worth noting that they cannot guarantee complete similarity recommendation algorithm (SRA), fast and quiet data algorithm (FDA) proposed Video Synchronization Analysis Algorithm (VSAA) vibration elimination. It has been proposed to use flexible dynamic inversion of plants to ensure residual vibration suppression technology.





It combines high robustness modeling error with proper vibration suppression. Input shapers have many practical applications such as crane vibration reduction in Figure 4, which is normally used for flexible damping control of industrial machines. However, the main focus of research has been to use Hadoop for traditional computing resource encoded/decoded video stream delivery and load. The balance of on-request video real time frameworks on distributed computing stages is an efficient search for video content.

Performance			
in %	SRA	FDA	VSAA
	in %	in %	in %
20	38	51	67
40	49	63	74
75	57	67	86
100	61	76	91

Table 3	Performance	in	VSAA
---------	-------------	----	------

Energy costs are calculated in focus on the Traditional surveillance systems are sent for the security of associations and people. These frameworks are typically manual and cannot be scaled well, it takes a lot of time to find what are interested in. Since humans are error-prone, the chances of wrong and incorrect information are high in these systems.

5. Conclusion

The size and number of video streams can be extended to systems that handle the increasing amount of video data required. In such a manner, because of its adaptability and flexibility, distributed computing has become a standard stage and has demonstrated to be a versatile handling framework for consistently enormous assortments of video information. This article proposes a cloud-based elite video preparing stage. The stage is intended to speed up the realtime of huge quantities of recordings put away in cloudbased server farms. It likewise expects to give highthroughput video preparing to web-based on cloud hubs by amplifying GPU use. To achieve these goals, the following three measurements are used on the platform. The first measure of addressing scalability within a cloud platform is to handle a large set of videos. These video streams are distributed to each node to take them out of cloud-based video storage and process these video stream cloud nodes in parallel. The subsequent measure parallelizes video handling assignments in the GPU and introduces cloud hubs, along these lines accomplishing superior and high throughput on every hub of the cloud framework. These undertakings remember setting up a cloud hub for the GPU to unravel the video transfer and handling each decoded video outline. The results were later saved back to the cloud database.

REFERENCES

[1] "The picture is not clear: How many surveillance cameras are there in the UK?" Research Report, July 2013.

[2] K. Ball, D. Lyon, D. M. Wood, C. Norris, and C. Raab, "A report on the surveillance society," Report, September 2006.
[3] M. Gill and A. Spriggs, "Assessing the impact of CCTV," London Home Office Research, Development and Statistics Directorate, February 2005.

[4] S. J. McKenna and S. Gong, "Tracking color objects using adaptive mixture models," Image Vision Computing, vol. 17, pp. 225–231, 1999.

[5] N. Ohta, "A statistical approach to background suppression for surveillance systems," in International Conference on Computer Vision, 2001, pp. 481–486.

[6] D. Koller, J. W. W. Haung, J. Malik, G. Ogasawara, B. Rao, and S. Russel, "Towards robust automatic traffic scene analysis in real-time," in International Conference on Pattern Recognition, 1994, pp. 126–131.

[7] J. S. Bae and T. L. Song, "Image tracking algorithm using template matching and PSNF-m," International Journal of

Control, Automation, and Systems, vol. 6, no. 3, pp. 413–423, June 2008.

[8] J. Hsieh, W. Hu, C. Chang, and Y. Chen, "Shadow elimination for effective moving object detection by gaussian shadow modeling," Image and Vision Computing, vol. 21, no. 3, pp. 505–516, 2003.

[9] S. Mantri and D. Bullock, "Analysis of feedforwardback propagation neural networks used in vehicle detection," Transportation Research Part C– Emerging Technologies, vol. 3, no. 3, pp. 161–174, June 1995.

[10] T. Abdullah, A. Anjum, M. Tariq, Y. Baltaci, and N. Antonopoulos, "Traffic monitoring using video analytics in clouds," in 7th IEEE/ACM International Conference on Utility and Cloud Computing (UCC), 2014, pp. 39–48.

[11] K. F. MacDorman, H. Nobuta, S. Koizumi, and H. Ishiguro, "Memory-based attention control for activity recognition at a subway station," IEEE MultiMedia, vol. 14, no. 2, pp. 38–49, April 2007.

[12] C. Stauffer and W. E. L. Grimson, "Learning patterns of activity using real-time tracking," IEEE Transactions on Pattern Analysis and Machine Intelligence, vol. 22, no. 8, pp. 747–757, August 2000.

[13] C. Stauffer and W. Grimson, "Adaptive background mixture models for real-time tracking," in IEEE Computer Society Conference on Computer Vision and Pattern Recognition, 1999, pp. 246–252.

[14] P. Viola and M. Jones, "Rapid object detection using a boosted cascade of simple features," in IEEE Conference on Computer Vision and Pattern Recognition, 2001, pp. 511–518.

[15] Y. Lin, F. Lv, S. Zhu, M. Yang, T. Cour, K. Yu, L. Cao, and T. Huang, "Large-scale image classification: fast feature extraction and SVM training," in IEEE Conference on Computer Vision and Pattern Recognition(CVPR), 2011.

[16] V. Nikam and B.B.Meshram, "Parallel and scalable rules-based classifier using map-reduce paradigm on Hadoop cloud," International Journal of Advanced Technology in Engineering and Science, vol. 02, no. 08, pp. 558–568, 2014.

[17] R. E. Schapire and Y. Singer, "Improved boosting algorithms using confidence-rated predictions," Machine Learning, vol. 37, no. 3, pp. 297 – 336, December 1999.

[18] K. Shvachko, H. Kuang, S. Radia, and R. Chansler, "The Hadoop distributed file system," in 26th IEEE Symposium on Mass Storage Systems and Technologies (MSST), 2010.

[19] A. Ishii and T. Suzumura, "Elastic stream computing with clouds," in 4th IEEE Intl. Conference on Cloud Computing, 2011, pp. 195–202.

[20] Y. Wu, C. Wu, B. Li, X. Qiu, and F. Lau, "CloudMedia: When cloud on-demand meets video on demand," in 31st International Conference on Distributed Computing Systems, 2011, pp. 268–277.



BIOGRAPHIES



A.Anto Lourdu Xavier Raj B.E, Department of Computer Science Sona College of Technology Salem, India



A.Mario Macrina B.Tech, Department of Information Technology Sona College of Technology Salem, India