

The Effect of Curing Methods and Periods on the Strength and Durability of Concrete

G.A.B. SURESH, AGM-R&D

Concrete Technologist, Ramco Research and Development Centre, (RRDC), A Division of The Ramco Cements Limited, Chennai-India ***

Abstract- The type of curing and curing period at early age is very important for enhancement of Concrete Strength and Durability at later age. There is a misperception that water curing period of about 28 to 90 days might be required for mineral admixed concrete to attain properties similar or better to that of OPC concrete at later stage. There is a little research on long-term strength and durability of blended cements concrete at different curing conditions and periods. This paper presents the effect of different early curing conditions on long-term Strength and Durability properties of OPC, PPC and PSC concretes. Also studied the effect of different curing methods on the concrete strength and durability. Results showed that concrete durability increases with increase initial water curing for all type concretes. At later period, in all curing conditions, concrete with PPC and PSC attained higher strengths and durability than OPC concrete. Also ascertained that concrete attained higher strength and durability with Wet Sand Curing method than other curing methods (Immersing in water, Water spraying, Apply curing compound and No curing) and Immersing in water curing concrete properties closer to wet sand curing concretes.

Key Words: OPC, PPC, PSC, Strength, Porosity, RCPT

1. INTRODUCTION:

Even though, concrete that has properly specified, batched, mixed, placed and finished can still be a failure if improperly or inadequately cured. The curing process is most critical during the initial days and it has significant impact on the quality of the concrete. The main function of curing for concrete is to preserve water for hydration process and maintain favorable temperature or prevent high temperature gradients to minimize Plastic, Drying and Thermal Shrinkage cracks. Initial curing is very important to high cement content concretes, low water cement ratio concretes, rapid high strength cement concretes and blended cement concretes. Initial exposure of concrete at high temperature may cause strength reduction in later stage and may develop microcracks, which leads to reduce the Durability of concrete. Without curing, if concrete exposed at a temperature of 38°C during first 24 hours results in a loss of strength of concrete at 28 days about 9 to 12 percent. If water evaporation rate from the concrete (flat structure) exceeds bleed water rate or above 1.0 kg/m^2 /hour, there will be a chance of develops Plastic shrinkage cracks. Since rate of evaporation depends upon Ambient Temperature, Relative Humidity, Wind Velocity and Concrete Temperature, it is advisable to start water sprinkling or Aliphatic alcohol spraying on the surface of the concrete immediately after initial screeding completed.

(IS 456-2000)⁽⁴⁾ Exposed surfaces of concrete shall be kept continuously in a damp or moist condition by ponding or by covering with a layer of sacking, canvas, hessian or similar materials and kept constantly moist for at least seven days from the date of placing concrete in case of OPC and at least 10 days where blended cements are used. For

concrete exposed to dry and hot weather conditions, curing period shall not be less than 10 days in case of OPC and 14 days in case of Blended Cements. In India, the usage of Blended Cements considerably increasing year by year. Because of slower rates of hydration in blended cements and in long-term it may yield comparable or higher strengths and durability than the OPC, researchers generally recommend 56 to 90 days results in the case of blended cements with mineral admixtures.

IS 1199 (Part 5) $2018^{(23)}$ stated that for laboratory samples, up to 24 hrs. should keep the sample along with mould at 27 ± 3 °C and after demould submerge the specimens in water at a temperature 27 ± 2 °C up to testing.

ACI committee 308-2008 recommended the curing periods for concretes with different types of cements. For Type-I cement-7 days, Type-II cement-10 days, Type-III cement-3days, and Type IV & V cements-14 days.

As per ASTM C 31-19, for Field samples for Standard Cured condition, in the initial curing period, store the specimens for a period up to 48 hrs. after molding and maintain temperature 16-27°C for < 40 MPa concretes and 20-26°C for ≥ 40 MPa strength concretes. After 48 hrs initial curing completion, for final curing store the samples in water tanks and maintain temperature 23 ± 2 °C up to testing. For Field Samples for Field Cured condition, store specimens representing structure concretes as near the point in the structure they represent as possible, and afford them the same temperature protection and moisture environment as the structure.

As per ASTM C 192-14, for laboratory curing, samples shall be moist cured at 23 ± 2 °C and $\geq 95\%$ RH from the time of molding until the test.

Iyoda⁽¹⁾ stated that durability of Blast Furnace Slag concrete is more sensitive to curing condition than OPC and recommended that Slag concrete has necessary for extended curing period of 2 days by OPC concrete for keeping enough durability. Proper curing concrete increases strength, durability, abrasion resistance and volume stability etc & decreases surface dusting, scaling, permeability and cracking etc. Samir⁽²⁾ studied the effect of delay curing period on the concrete properties in hot weather climate. He has reported that a minimum of 3 days curing required for rich mixes, while a longer period was required for leaner mixes (min. 7 days).

The most common method using for keeping concrete moist for particular the Horizontal members Slabs, Roads, Floors, Porticos etc. is Ponding/Flooding the surface, Occasionally sprinkling water, and Covering the surface with wet jute, paper bags, sand or sawdust. It is advisable to carry out concrete works in cool climate conditions either early morning or night instead of peak hot climates in the daytime. The ingredients used for the concrete should be stored in locations under shadow and sprinkled with water before use for concrete. By using wet and cooled aggregates in concrete, can be minimize Bug or Blow Holes, Thermal shrinkage cracks, Plastic Shrinkage cracks, Blistering, low retention time, higher dosage of admixture, compaction difficulties etc.

2. TYPES OF CURING METHODS:

- (1)*Water curing*: Lab or Field specimens are curing by submerging in the water tank at room temperature.
- (2)*Saturated wet covering*: Moisture retaining sheets such as sacking, canvas, hessian, burlap cotton mats, gunny bag and rugs used as wet covering to keep the concrete in a wet condition during the curing period.
- (3)*Air Curing:* Air curing is a curing method wherein the concrete keeps in the room temperature after wet curing at specified periods.
- (4) *Curing compound:* Curing Compounds applies on the exposed surface of the concrete by the help of roller, brush or spray. Various types of curing compound are available in the market, mainly includes water based, resin-solvent based, chlorinated rubber, wax based, Acrylic based etc. Wax and Water based curing compound is most used curing compound worldwide. Curing compounds may effect the "bond" of some floor coverings.
- (5) *Self Curing:* Using of self-curing materials in the concrete is more advisable to the blended mineral admixture concretes, high water scarcity areas, inaccessible structures. There are two types of Self Curing materials, first one is Porous Light Weight Aggregates (LWA) and second one is Poly-Ethylene Glycol (PEG 2000 / PEG 4000) or Poly-Ethylene Alcohol

(PEA) polymers. As per literature PEG self-curing is more effective than PEA self-curing. Dadaji⁽³⁾ stated that the polymers added in the concrete mainly form hydrogen bonds with water molecules and reduce the chemical potential of the molecules which in turn reduces the vapor pressure, thus reducing the rate of evaporation from the concrete surface.

- (6)*Plastic Sheeting:* Plastic sheets covers entire concrete surface and prevent moisture loss.
- (7) *Water Ponding:* Flooding of the horizontal concrete surface to provide both moisture and a uniform curing temperature. Curing water should not be more than 12°C cooler than the concrete temperature to avoid the possibility of thermal cracking. Inappropriate ponding may leads some problems such as leaching, Dampness, surface become more porous, water may reach to steel reinforcement through capillary action or minute cracks etc.
- (8) *Wet Sand:* Wet sand spreads on the concrete surface to cure horizontal concrete members. The wet sand thickness about 25mm sufficient to prevent moisture loss from the concrete surface and also it helps for maintain concrete surface cool condition to minimize thermal shrinkage. The wet sand concrete surface having high abrasion resistance and less permeability.
- (9) *Water Sprinkling:* Spraying water over the concrete surface to minimize water evaporation from concrete and also maintain concrete surface cool condition to minimize plastic shrinkage cracks. In this curing method, it is very difficult to maintain wet condition continuously especially in hot climate and also more water wastage.
- (10) *Humidity /Fog Curing:* After demould the samples used to keep in Humidity Room or Fog room until testing (RH =95 to 100% and Temperatures 25-27 °C).

Akeem Ayinde Raheem et al (2013)⁽¹⁰⁾ found that Wet sand curing concrete attained highest strengths than water immersed, Air, Water spray, Polythene and Burlap curing concrete strengths. Abhismit Ashok Bhamare⁽¹⁵⁾ ascertained that OPC concrete majorly affected by intermittent curing than PPC and PSC concretes. Verbeck⁽²⁰⁾ ascertained that One-day strength increases with increasing curing temperature, but 28-day strength decreases with increasing curing temperature.

3. EXPERIMENTAL:

M20 and M25 Grade Concretes designed as per IS 10262-2009. M25 concrete samples were casted by using OPC 53G, PPC and PSC cements at same cement content and W/C. M20 Grade Concrete samples casted with PPC to study the effect of strength and durability at different curing methods. The physical properties and chemical composition of cements are presented in Table 2.

After casting concrete cubes kept in room temperature condition up to 24 hours. After demoulding all cubes

stored in the water-curing tank. To determine the effect of Water Curing and the combination of Water Curing & Ambient Temperatures at Inside and Outside Room on concrete Strength and Durability by using OPC, PPC and PSC, samples were cured at different ages of Water curing and Ambient Temperature conditions. I-set samples water cured 7 days, II-set samples water cured 10 days, III-set samples water cured 28 days and after that, all samples kept inside room under Ambient Temperature Condition. V-Set samples only water cured up to 360 days. VI-set samples water cured 14 days and after that kept in Ambient Temperature outside room (under direct sunlight/rains/Fog). The details of Tests schedule are given Table 1.

Description	Concrete Samples	Curing Conditions		
Up to 365 days curing Conditions for OPC, PPC and PSC concrete Cubes	I-Set	7d WC + IR (upto 7 days WC + after Air Curing Inside Room)		
	Idd WC + IR II-Set (upto 10 days WC + af Air Curing Inside Ron			
	III-Set	14d WC + IR (upto 14 days WC + after Air Curing Inside Room)		
	IV-Set	28d WC + IR (upto 28 days WC + after Air Curing Inside Room)		
	V-Set	360d WC (up to 365 Water Curing)		
	VI-Set	14d WC + OR (upto 14 days WC + after Air Curing Outside Room)		

Concrete samples Compressive and Flexural strength tests conducted as per IS 516 :2004, Rapid Chloride ion Penetration Tests conducted as per ASTM C 1202-19 and Porosity determined as per ASTM C 642-97. Ultra Sonic Pulse Velocity (UPV as per IS: 516 (part 5/Sec 1) - 2018)

M25 Grade Concrete test data are given in Table 3. The results of compressive strength tests are shown in Fig. 1, Fig.2, and Fig. 3. Long-term strength, Permeability and Porosity are shown in Fig.4, Fig.5 and Fig. 6.

M20 Grade Concrete Compressive Strength, Flexural Strength, RCPT and Ultra Sonic Pulse Velocity test results are given in Table 4.

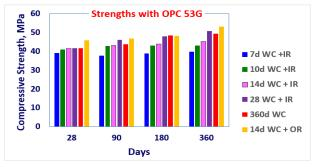


Fig. 1 Concrete Strengths with OPC 53G

Table 2 Physical and Chemical Properties of OPC, PPC
and PSC Cements

Description	OPC 53G	РРС	PSC			
Physical Properties						
Fineness - Specific surface (m ² /kg)	309	355	347			
IST (minutes)	250	190	365			
FST (Minutes)	315	350	430			
Compressive Strength (MPa)						
1 Day	24.0	13.1	8.0			
3 Days	37.1	24.6	21.6			
7 Days	45.2	35.9	33.0			
28 Days	56.5	44.8	50.6			
Chemical Composition (%)						
Loss on Ignition	3.30	3.98	0.39			
SiO ₂	20.61	28.26	29.53			
Al_2O_3	4.58	7.89	12.78			
Fe ₂ O ₃	4.76	6.41	1.89			
CaO	62.63	47.78	45.33			
MgO	0.61	1.39	7.12			
Na ₂ O	0.17	0.21	0.22			
K ₂ O	0.34	0.37	0.34			
SO ₃	2.37	2.87	1.65			
Mn ₂ O ₃	0.07	0.08	0.09			
TiO ₂	0.27	0.43	0.46			
P_2O_5	0.17	0.17	0.11			
Cr ₂ O ₃	0.00	0.01	0.00			
Cl	0.00	0.05	0.01			
Insoluble Residue	2.23	22.67	1.04			

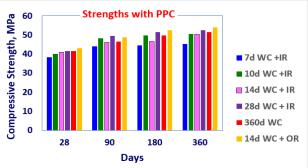


Fig. 2 Concrete Strengths with PPC



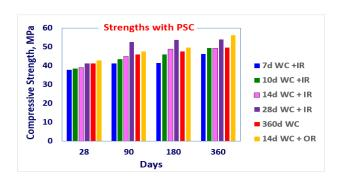


Fig. 3 Concrete Strengths with **PSC**

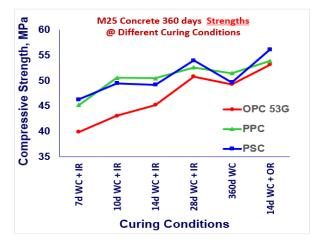


Fig. 4 M25 Grade Concrete Strengths @ 360 days with Different Cements at Different Curing Conditions

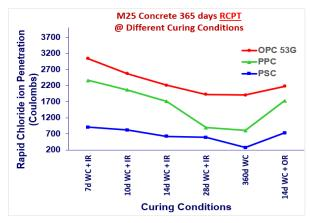


Fig. 5 M25 Grade Concrete **RCPT** @ **360 days** with Different Cements at Different Curing Conditions

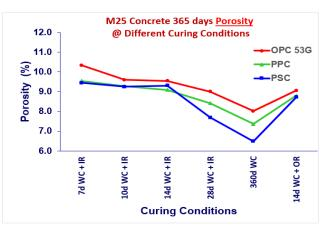


Fig. 6 M25 Grade Concrete **360 days Porosity** with Different Cements at Different Curing Conditions

Table 4. M20 Concrete Test Results with PPC at Different Curing Methods								
Curing Method	Compressive Strength (MPa)		Flexural Strength (MPa)		Ultrasonic Pulse Velocity (m/s)	Rapid Chloride Ion Penetration (Coulombs)		
	7-D	28-D	7-D	28-D	28-D	28-D		
Normal Curing (immersed in water @27±2ºC)	17.8	28.1	3.6	5.4	4647	753		
Occasionally Water sprinkling curing (Kept outside Room)	17.8	25.5	3.1	4.6	4295	4349		
With Curing Compound (kept outside Room)	18.3	27.5	3.1	4.5	4216	4350		
Wet Sand Curing (Kept outside Room)	19.0	30.1	3.9	5.9	4660	622		
Without any curing (kept Inside Room)	17.7	28.9	3.0	5.5	4303	6082		
Without any curing (kept Outside Room)	18.2	24.1	2.3	3.8	4183	7220		

Table 3. M25 Grade Test Results with Different Cements



	Days	Curing Conditions						
Cements		I-Set (7d WC+IR)	II-Set (10d WC+IR)	III-Set (14d WC+IR)	IV-Set (28d WC+IR)	V-Set (365d WC)	VI-Set (14d WC+OR)	
Compressive Strength, MPa								
	28 Days	39.1	40.9	41.5	41.8	41.8	45.9	
OPC	90 Days	37.8	42.8	43.3	46.2	43.9	46.8	
53G	180 Days	38.8	43.1	43.9	47.9	48.5	48.2	
	360 Days	39.9	43.1	45.2	50.8	49.3	53.2	
PPC	28 Days	38.5	40.2	40.9	41.6	41.6	43.2	
	90 Days	44.1	48.4	46.2	49.6	46.5	48.8	
	180 Days	44.6	49.7	46.6	51.5	49.7	52.4	
	360 Days	45.2	50.6	50.5	52.6	51.5	53.9	
	28 Days	37.9	38.4	39.0	41.2	41.2	42.8	
DEC	90 Days	41.3	43.5	45	52.5	45.9	47.6	
PSC	180 Days	41.4	46.0	48.8	53.7	47.6	49.6	
	360 Days	46.3	49.5	49.2	54.0	49.7	56.2	
Rapid C	Rapid Chloride ion Penetration, (Coulombs)							
OPC 53G	360 Days	3042	2575	2210	1927	1904	2178	
PPC	360 Days	2361	2067	1712	891	805	1730	
PSC	360 Days	905	817	622	592	276	732	
Porosity	Porosity (%)							
OPC 53G	360 Days	10.34	9.59	9.54	9.00	8.02	9.05	
PPC	360 Days	9.54	9.27	9.09	8.42	7.36	8.80	
PSC	360 Days	9.45	9.25	9.30	7.69	6.48	8.71	

@ Different Curing Conditions

4. RESULTS:

(a) Compressive Strengths of OPC, PPC and PSC concretes at different curing conditions:

From Fig. 1 to Fig. 4, it has observed the effect of water curing and the combination of Water curing and Ambient Temperature curing at different ages on the compressive strength of OPC, PPC and PSC concretes. From the results, it has determined that initial optimum water curing and curing period significantly effects the concrete strength and durability and almost same behavior observed in OPC, PPC and PSC concretes. Later strengths increases with increase initial water-curing periods and longer water curing period (360d WC) slightly reduced the strengths. Later strengths of OPC, PPC and PSC concretes at 28d WC+IR and 14d WC + OR curing conditions show higher than the 360 days water curing concretes. For OPC, PPC and PSC concretes highest strengths observed at 14d WC + OC curing condition than all other curing conditions. This may be due to when concrete exposed to direct outside weather it has subjected to Rains, Fog, and higher Temperatures.

(b) Porosity and RCPT of OPC, PPC and PSC concretes at different curing conditions:

From the Fig. 5, it has determined that after initial water curing if concrete exposed to normal room temperature, later age concrete Porosity and RCPT values decreases with increase initial water curing period. Also found that after initial water curing, if concrete subjected direct outside weather (heavy rains in rainy, very hot in summer and Fog in winter), concrete Porosity and RCPT values shows slightly higher value than the under shade concretes. In all the curing conditions OPC concrete shows higher Porosity and RCPT values than PPC and PSC concretes.

Summary of Test Results: At later period, concrete with PPC and PSC attained higher strengths and durability than OPC Concrete and same trend observed with all curing conditions.

(c) Strength and Durability of Concrete at different curing Methods:

From the Table 4, it has proven that concrete attained higher Strength and Durability with Wet Sand Curing than other curing methods (Immersing in water, Water spraying, Curing Compound, and without curing). From the without curing kept outside concrete samples test results, it has observed that concrete attained initial (7days) higher strengths and later (28-days) lower strengths than the curing concretes, lower strength may be due to micro cracks developed in the concrete at later period. Wet Sand curing and Immersed Water Curing concrete strength and durability show almost equal. Wet sand curing concrete additional advantages are 1. Less Leaching, 2. Less Water consumption, 3. Less Monitoring, 4. High surface hardness 5. High Abrasion Resistance etc.



ACKNOWLEDGEMENTS

The author gratefully acknowledges the initiative of The Ramco Cements Limited for providing the state-of-the-art research facilities at Ramco Research and Development Centre (RRDC), Chennai, India. The author is extremely grateful to The Ramco Cements Limited and Technical & Non-Technical Staff of the Ramco Research and Development Centre (RRDC).

G.A.B. Suresh has completed Master of Technology in Geotechnical -Civil Engineering from Indian Institute of Technology, Madras (IITM), INDIA in 1997. He is currently Working as AGM-R&D (Concrete Technologist) in Ramco Research and Development Centre (RRDC), A Division of The Ramco Cements Limited, Chennai, Tamil Nadu, INDIA

5. REFERENCES:

- 1. T. IYODA and Y. DAN (2008) "The effect of curing period on the durability of concrete using Blast Furnace Slag Blended Cement" The 3rd ACF International Conference-ACF/VCA.
- 2. Dadaji B. Jadhav, and Ranjana Ghate,(2017) " A study on self-curing and self compacting concrete using polyethylene glycol" IRJET, Vol. 4, Issue 2, Feb.-2017.
- 3. Samir H. Al-Ani and Mokdad A. K. Al-Zaiwary (1988) "The effect of curing period and curing delay on concrete in hot weather" Materials and Structures 21, 205–212
- 4. IS 456-2000 " Indian Standard Plain and Reinforced Concrete Code of Practice"
- 5. IS 516-2006 " Indian Standard Methods of Tests for Strength of Concrete"
- 6. IS 10262-2009 " Indian Standard Concrete Mix Proportioning – Guidelines"
- 7. ASTM C 642-97 " Standard **Test Method for Density**, **Absorption**, and **Voids in Hardened Concrete**"
- 8. ASTM C 1202-19 "Standard Test Method for Electrical Indication of Concrete's Ability to Resist Chloride Ion Penetration"
- R.Preetha, G.V.V.S.R Kishore, C.Sundaramurthy ,C.Sivathanu Pillai and A.K.Laharia (2014) "Effect of Curing Methods And Environment on Properties of Concrete" Concrete Research Letters, ISSR Journals, Vol. 5 (2) – June 201, pp. 786-811
- 10. Akeem Ayinde Raheem, Aliu Adebayo Soyingbe and Amaka John Emenike (2013) "Effect of Curing Methods on Density and Compressive Strength of Concrete" International Journal of Applied Science and Technology, Vol. 3 No. 4; April 2013, pp. 55-64
- 11.P. Manzoor and E. Arunakanthi (2017) "Experimental Study on Strength Characteristics

of Self Curing Concrete with Cement Replacement by Fly Ash" International Journal of Advanced Engineering Research and Science, Vol-4, Issue-2, Feb- 2017, pp. 62-65

- 12. Md. Safiuddin, S.N. Raman and M.F.M. Zain (2007) "Effect of Different Curing Methods on the Properties of Microsilica Concrete" Australian Journal of Basic and Applied Sciences, 1(2): 87-95, 2007, pp.87-95
- 13. Seung-Tae Lee (2008) "Effects of curing procedures on the strength and permeability of cementitious composites incorporating GGBFS" Journal of Ceramic Processing Research. Vol. 9, No. 4, pp. 358-361
- 14. Snehal Bhosale, V.S. Shingade and S.K. Pati (2016) "Experimental Characterization of Strength of Self Curing Concrete" IJARIIE, Vol-2 Issue-4 2016, pp.151-160.
- 15. Abhismit Ashok Bhamare, Vihar Vijay Waghmare, Dhanashree Babala Machhi, Mahesh Shambhuling Fulari and Meghna Patankar (2008) " **Strength Comparison of OPC, PPC and PSC for Continuous and Intermittent Curing**" IJARSE. Vol. No. 07, Special Issue No. 03, April 2018, pp. 195-198
- 16.B Siva Prasad and T Sahithi (2018) "An Experimental Investigation Durability Studies of Concrete by using Different Types of Cements (OPC, PPC and PSC)" IRJET, Volume: 05 Issue: 11 | Nov 2018, pp. 1538-1544
- 17.ASTM C 192/C192M 14 " Standard Practice for Making and Curing Concrete Test Specimens in the Laboratory".
- 18.ASTM C 31/31M 19 " Standard Practice for Making and Curing Concrete Test Specimens in the Field"
- 19.ASTM C 511-03 " Standard Specification for Mixing Rooms, Moist Cabinets, Moist Rooms, and Water Storage Tanks Used in the Testing of Hydraulic Cements and Concretes"
- 20. Verbeck, George J., and Helmuth, R. A., (1968) "Structures and Physical Properties of Cement Pastes," Proceedings, Fifth International Symposium on the Chemistry of Cement, vol. III, The Cement Association of Japan, Tokyo, 1968, page 9.
- 21.ACI 308R-01 (2008) " **Guide to Curing Concrete**" Reported by American Concrete Institute
- 22.IS 516 (part 5/sec 1) : 2018 "Hardened Concrete Methods of Test (Part 5 Non-destructive Testing of Concrete / Section 1 Ultrasonic Pulse Velocity Testing)
- 23. IS 1199 (Part 5) : 2018 " Fresh Concrete Methods of Sampling, Testing, and Analysis (**Part 5 Making and Curing of Test Specimens**)