IRIET Volume: 09 Issue: 01 | Jan 2022

www.irjet.net

# **Detection of Behavior using Machine Learning**

Sri Sahith Reddy Kuncharam<sup>1</sup>, Sambhav Jain<sup>2</sup>, Jash Nimesh Dharia<sup>3</sup>, Anish Chintamaneni<sup>4</sup>, Jayanth Guduru<sup>5</sup>, Harshavardhan Neelathi<sup>6</sup>

**Abstract -** - Due to COVID-19, there's a fast boom within so that result can be more correct in pre-processing and prediction. Here, Pre-processing covered challenges along with handling of huge facts. Sometimes that cannot in shape in to the memory. Several potential studies challenges has been confronted in running with ML/DL[1]. In this paper, we address the above issues discussed by means of gathering actual time datasets. For this, we made an experimental installation with 20 computer systems in a lab and asked all the students to browse for an hour with none monitoring. Later these actual time datasets have been accumulated from browsed history of diverse websites. Support vector machine (SVM). In order to analyses and expect the future utilization, the prediction of consumer conduct is achieved the use of Machine learning(ML) method. In which a hard and fast of diverse features are extracted from datasets, then the version for prediction is evolved. The model is trained based totally on eighty% of education and 20% of checking out 80% approach. These algorithms are maximum suitable and gave exceptional bring about the survey. The User Behavior Analysis (UBA) and prediction is predicted with the aid of invoking advanced model in python programming. And those outcomes are in comparison with all of the thee algorithms.

### 1. USER BEHAVIOR ANALYSIS AND PREDICTION

From the past many years, analysis of consumer has been targeted on the acute efforts in advertising packages, buying goal of some online shoppers and so forth. Obviously, the goal of this paintings is to undertake green and a few different new specific advertising strategies. And those techniques are based on actual time datasets. That is recorded dataset facts from the systems. Which consists of the past/preceding sports of that customers or client. So this can be defined as a statistics-based behavioral evaluation, it because evaluation completed on recorded facts records. This analysis has found its significance in detecting fraud information and fighting against fraud and so forth. So now, this isn't always that marvel to look behavior analysis can decorate facts communique era, hit upon internal threats like focused attack, boost up some repetitive duties, adapt software program's to the customers so organize more correctly manufacturing tools etc.

The consumer version is a illustration of single user or it could be a group of a couple of customers in gadget. This evolved model includes a set of statistics/parameters which are consultant of the person's preceding conduct. The improvement of consumer model starts with machine designing a good way to be amassing all of the information records wanted for representing the users. The real time

data obtained from surfing device can be used to deeply recognize the behaviour of an user [4]. The model development is achieved primarily based on positive functions and parameters which tells about consumer conduct, in which the consumer is maximum inquisitive about surfing the data. These browsed facts may be acquired thru numerous packages from the web. From these developed model end result we will recognize consumer hobby in advance and then it is able to smooth to provide personalized offerings. Suppose if any data is missing, that may be without problems retrieved. And future sports and behaviours can be predicted

e-ISSN: 2395-0056

p-ISSN: 2395-0072

#### 2. Behavioural Analysis

User Behavior Analysis(UBA) is the disciplinary manner of reading behavior of that person. In an operational manner it is able to be defined as, essentially amassing records, monitoring the obtained records, processing that information for analyzing. The required records sets for work is accumulated from the customers that's history of browsed records are saved in separate documents, databases, directories or statistics log files and so forth. The cause of this collection of datasets is a technique to offer favored parameters and from this facts it's far very easy to build usable and dependable fashions the user. In different phrases, it will exactly classify the user group and correctly represent the users. For instance, these days the Internet surfing has emerge as maximum privileged space for this sort of software. Indeed, these days technologies are so grown up in each aspects i.e, in order to acquire records and then exploit the prevailing, past and future behavior of individual customers. The 3 pillars of UBA are: Analysis of facts, integration of records and illustration of information. The maximum tough undertaking confronted is in analyzing and processing the big quantity of information. The analysis of UBA in have to be speedy in pre-processing huge statistics of the users. And decided on developed ML algorithms must be suitable to classify the users. Therefore, Machine Learning algorithms ought to run in real time, if you want to be easily having access to to complete information sets.

#### 3. DATASETS COLLECTION

The dataset series is executed via an anonymized viewing of internet site through that specific users. From search engine we are able to know the what has been browsed previously. There are many browsing history tools which collects browsed facts automatically as shown in table 1. Among the ones some are open supply and some are certified version equipment. Different equipment have distinctive functions to collect information. So we observed tool named surfing history view tool that is appropriate for the work.

## International Research Journal of Engineering and Technology (IRJET)

www.irjet.net

IRJET Volume: 09 Issue: 01 | Jan 2022

Sl	Tool	Availability	Advantages	Disadvantages
no.	m:	г	D	D .
1	Time your	Free source	-Best for	
	web[10]		Google chrome	support other websites
			-time bar	Websites
			graph	
2	Activity	Free source	-Available	-Not good for
	watch[10]		for Mozilla	J
			extensions	and other
				websites
3	Rescue	Not free	-Keeps	-It is not free
	Time[10]	source	complete	source
			track of all	
			online	
			activities	
4	Browsing	Free source	-Reads the	-sometimes it
	History		history data	bloat the 'Visit
	View[9]		from 4	Count' number
			different	only for
			web	internet
1			Browsing.	explorer.

Each log of the browsed information includes person information like user identity (ID), Uniform Resource Locator (URL), Title, Visit Time, Visit Count, Web Browser, URL Length, Typed Count, History File, Duration, Record Id. Now by way of crawling and parsing the type of statistics has been browsed, we were given facts regarding URL, name, typed matter and regarded internet site from the respective website browsing and content material providers. Specifically, we've got labeled surfing into 5 different types. Such as social media browsing, academic purpose, shopping, information, entertainment and other motive. The one of a kind content carriers in internet has very own way of naming conventions titles and different parameters. For example, in some of the logs we determined that at the start of facts the content issuer's call is embedded with the titles of the browsed websites. Then from these naming conventions, the manual modification is accomplished to differentiate titles and internet site. By differentiating those parameter, mixing of parameters are prevented. Which later classify the statistics correctly and effectively. Figure 2 is captured view of how statistics is accumulated. The statistics is received is saved in excel or comma separated values (csv) file. This is achieved as it is straightforward to invoke these documents later in programming.

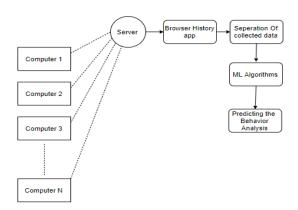
The browsed records is accrued at numerous time period i.E at morning, afternoon and night time. This is done due to the fact surfing facts varies occasionally. For example, some customers are interested in information sites on the first light, a few user might browse look at related websites and on the night time person may browse social media networks. The surfing statistics varies user from to person. So, for our work we've taken browsed statistics from morning to nighttime.

#### 4. METHODOLOGY

Figure 3. shows complete process involved in classifying

e-ISSN: 2395-0056

p-ISSN: 2395-0072



General steps for Predicting user conduct based on internet browsing records are

Step1: Arrange and setup nearly five-10 in number of computers within the branch. And those need to be with the same configurations like hard disk garage(RAM, ROM), Power, Speed of the device etc.

Step 2: Then next step is to down load and deploy web surfing records programs in each of the computers i.E Browsing History View.

Step 3: Now users are allowed freely for browsing information in their very own hobby, the surfing is performed for sure time duration. Next step is to gather the browsed statistics from the application set up inside the device

Step 4: The accrued browsed statistics is given to gadget mastering algorithms. The algorithms do the class based on comparable information browsed. And the ones are grouped and labeled.

Step 5: Thus, all features are classified and then we will predict the user behavior evaluation and examine with ML algorithms.

## **A.Machine Learning Algorithms For Uba**

Many of the ML methods has shown the promising results required for the predicting user behavior on internet site. From the excessive-level model of facts you may create course for modeling for predicting person behavior. A excessive-stage information cab be constructed on how exactly records propagates over time. In this visit time i.E period spent and variety of time visits made to that browser have become useful approach in understanding the UBA in Web. And additionally by way of taking various different functions from obtained statistics we can get more distinct view of consumer conduct[6]. The function parametric primarily based technique for growing a model will provide a extra precise model with suitable accuracy.

IRIET Volume: 09 Issue: 01 | Ian 2022 www.irjet.net

The problem system in predicting behavior of user in ML terminology cab be naturally carried out in a trustworthy manner[6]. Here, the problem may be formulated as a type venture. The principal aim is to predict the outcome outcomes of consumer. For new units of `check' samples one should construct a predictive version M. From developed version we can get accuracy for that model. Some of classifier fashions are evolved for our work which gave nice effects.

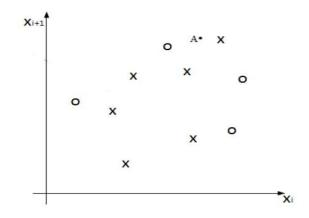
#### (i) K nearest Neighbor (ok-NN)

The main idea of this K-NN strategies is to pick out okay neighboring vectors for all of the input vectors. Let us recall x as an enter vector. For selecting neighboring vectors of the enter vectors is taken as distance metrics between the numerous facts factors of input vectors. Here for locating minimum distance, Euclidean distance calculating approach is implemented. Now next step is to locate the similarity measure and then examine all of the vectors. From the outcomes of similarity degree we gain the closest K buddies. In case of calculating the Euclidean area distance, the similarity degree i.E, S(p, q) between vectors p and q are to be taken into consideration.

#### (ii) **Naives Bayesian theorem**

The NaivesBayes' theorem in short explains approximately the opportunity. That is, probability of taking place an incident or event taking the of previous statistics that is related to this event/incident[7]. For example, network visitors information associated with the attack may be regarded with DoS assault statistics. Therefore, comparing with the community site visitors and assessing this with out the understanding the beyond network traffic data we can evaluate visitors of the network opportunity the use of Bayes' theorem. A common and green Machine Learning (ML) set of rules based totally on chance calculation is a Naive Bayes (NB) classifier. This NB classifier does the type with the aid of estimating opportunity of the datasets. NB is a commonly regarded and used as a supervised classifier. This NB classifiers calculates posterior probability for the given records after which uses the Bayes' theorem to forecast's that the chance. Which does the feature sets of not categorised examples of NB classifier the ones examples suits a particular label of NB classifiers. Now thinking about an intrusion detection as instance, NB is used as a classifier to classify this traffic as ordinary or everyday. The advantages of NB classifiers are like ease of implementation, simplicity, applicability to binary and multi-magnificence classification, robustness to inappropriate capabilities and requirement of low training. As from ML, the NB strategies gives a very simple method, with clear semantics, also for the usage of, for representing, and for know-how of mastering probability. This NB classifier aim is to accurately are expecting the class of take a look at times.

#### (iii) Support vector machine (SVM)



e-ISSN: 2395-0056

p-ISSN: 2395-0072

Support vector device is an non-probabilistic classifier. The assigning of labels for prediction is achieved with SVM version. Where it predicts into one or other category. The SVM builds a boundary among lots of data points in ndimensional space. Here n represents the total range of capabilities. Considering a SVM classifier, the boundary among any of the 2 lessons can be taken into consideration best after education this SVM classifier. Here unique classes are labeled as crosses and circles. Suppose for the new 'n' dimensional factor if points lies above boundary line then it is labeled and categorized as 'go' and a 'circles' if no longer[8]. From the determine 5 we see that factors A, B and C are classified as `crosses'. This is because they're above the boundary degree.

#### (iv) ok-clustering

k-clustering is an unmanaged approach of ML method in clustering the records. This clustering objectives to find out ok wide variety of clusters from the enter facts. Where ok refers to general number of clusters that need to be generated by set of rules for that enter datasets. This method of clustering is largely calculated and carried out by means of iteratively allocating every statistics point to the diverse clusters. These statistics points are allocated to one in all okay clusters of overall clusters according to the and minimal distance among the points and additionally primarily based on diverse functions. To get the closing result of clustering repeatedly trained and examined. The inputs of the algorithm are only the datasets and the k clusters. Firstly, the k centroids are expected through Within cluster sum of squares (wcss) or other approach. And then every of the sample in statistics is assigned to its one in every of its closest cluster. This assigning is completed estimating centroids. Which is calculated the usage of squared Euclidean distance among the all the points. Secondly, once all of the records factors of the samples are assigned to a distinctive cluster, and on the other hand centroids are recalculated via taking mean of all sample values of cluster. The algorithm new release endured to iterate until no sample of the records is left. The overall

IRJET Volume: 09 Issue: 01 | Jan 2022

performance and accuracy of clustering is less unique than

those of the opposite supervised leaning strategies. In

generating a categorized records it's miles hard to generate.

So, in this example unsupervised algorithms are appropriate.

The Unsupervised ML methods have many packages in

www.irjet.net

wonderful sites. This is due to the fact range of time visit and period of time he spent is more in comparison to different clusters.

e-ISSN: 2395-0056

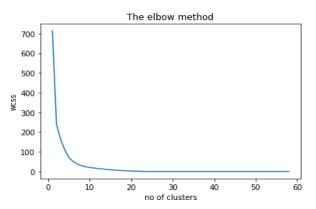
p-ISSN: 2395-0072

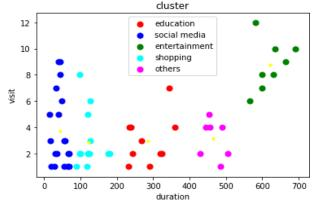
# safety domain. (v). EXPERIMENTAL RESULTS

The ML algorithms were applied thinking about a number of the capabilities. Firstly, the real time datasets which is needed to our work is collected from consumer personal computers are hooked up with browser history tool. Now datasets are rearranged and modified. These datasets are divided as trying out and education units (20-80%) technique. The eighty% schooling is educate the evolved ML algorithm and 20% trying out is to test output results as soon as classification is performed

#### A. Okay-NN clustering

In this clustering method the statistics sample want to be clustered in unique ok-cluster. The price of ok can be estimated by using WCSS method. This estimation calculation is executed using Euclidian distance this of sample. Figure 6 shows the graphical relationship between within cluster sum of squares (WCSS) and range of clusters. Then select the number of clusters where the alternate in WCSS starts to degree off (elbow technique). This is resultant graph acquired for our datasets.





From the graph and end result we can say that that user maximum interested by browsing data that is related to

#### **B.** Naives Classifier

In this NB classifier set of rules datasets are skilled and examined at exclusive at special frequencies. The advanced NB classifier algorithms outcomes are tabulated as table 2. These are the accuracy performance effects at diverse training set method. The classifier got appropriate accuracy at 75-25% training algorithm i.E approximately 93.33%.

#### C. KNN

Second algorithm selected for classification is kNN set of rules, for this also equal technique is carried out for education and trying out. The accuracy result received are tabulated in table 2.

In this set of rules got quality end result at 80-20% training technique approximately fifty eight% of accuracy.

#### D. SVM

The last set of rules selected from the survey is SVM. So for this set of rules same sort of technique is observed. The end result got from this set of rules is tabulated in desk 2.

In this set of rules we were given nice end result at 70-30% education technique approximately fifty five% of accuracy.

Algorithm 80-75-70-60-20% 25% 30% 40% NB 93.33 91.66% 75.11% 72.22% % Classifier KNN 58% 53% 50% 31% SVM 50% 53% 55% 33.3%

**Table 2:** Comparison table

From comparison table 2 we can say best ML for our dataset is Naives Bayes classifier. This is because it is giving accuracy about 93.33%

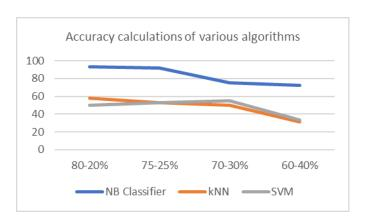
From the discern 8, it's far observed that for all the proportion of statistics units, NB is giving the best overall performance while as compared with the other algorithms.

#### 5. CONCLUSIONS

In these paintings, with consumer browsed statistics are acquired from browsing records viewing device. Here we model browsed statistics in connection with social community, enjoyment platform, others and so on. Through real information evaluation, we look at consumer wherein that individual is maximum fascinated. So we developed some of ML set of rules to categorise records. The Proposed fashions are used analyze and are expecting the UB from the

dataset after which calculate the accuracy of every algorithm advanced. The set of rules selected here are KNN, NB classifier, SVM and for clustering the records k way is used. Among these advanced algorithms, we got right result for NB classifier. It gave an accuracy approximately 93%. From this we are able to conclude that Naives Bayes Classifier is the first-rate amongst all other algorithms evolved and we got first-rate effects for this work finished.

In future we are able to be trying to predict and analyze by using thinking about different parameter for the paintings. And we will try to compare with different algorithms too. In future different algorithms may additionally supply higher accuracy overall performance than NB Classifier.



#### 6. REFERENCES

- [1]. M. Callara and P. Wira, "User Behavior Analysis with Machine Learning Techniques in Cloud Computing Architectures," in the preceeding of International Conference on Applied Smart Systems (ICASS), Medea, Algeria, 2018, pp. 1-6.
- [2] H. Yan, C. Yang, D. Yu, Y. Li, D. Jin and D. Chiu, "Multi- site User Behavior Modeling and Its Application in Video Recommendation," in IEEE Transactions on Knowledge and Data Engineering.
- [3].Ladekar, Ashwini, Pooja Pawar, Dhanashree Raikar and Jayashree Chaudhari. "Web Log based Analysis of User's Browsing Behavior." (2017).
- [4] R., Virendra & V., Govind, "Prediction of User Behavior using Web log in Web Usage Mining" in the proceedings of International Journal of Computer Applications. 139. 4-7. 10.5120/ijca2016909228.
- [5] V. Anitha and P. Isakki, "A survey on predicting user behavior based on web server log files in a web usage mining," in the proceeding International Conference on Computing Technologies and Intelligent Data Engineering (ICCTIDE'16), Kovilpatti, 2016, pp. 1-4.
- [6] Sisodia, D. S., Khandal, V., & Singhal, R. (2018). Fast prediction of web user browsing behaviours using most

interesting patterns. Journal of Information Science, 44(1), 74-90