Volume: 09 Issue: 07 | July 2022 www.irjet.net p-ISSN: 2395-0072

Supervise Machine Learning Approach for Crop Yield Prediction in **Agriculture Sector**

RANJITHA D A1, THANUJA J C2

¹Dept. of MCA, Bangalore Institute of Technology, Bengaluru, India ²Dept. of MCA, Assistant Professor, Bangalore Institute of Technology, Bengaluru, India.

Abstract - Agribusiness is incredibly crucial to the country's financial turn of events. The rural science framework is managing a huge number of issues in light of natural change. ML is the best strategy for settling issues by making compelling as well as helpful arrangements. Crop yield assumption is assessing a yield's creation by evaluating existing information and considering various variables like environment, soil, water, and temperature. This undertaking analyzes and characterizes the utilization of Linear Regression strategy to anticipate horticultural yield considering prior year's data. The reason for the undertaking is that to track down a response for the issue of cost hardship. The models are constructed using really horticulture data, and the models are attempted with tests. The gather crop assumption model will help client (ranchers) in foreseeing yield before crop development on the horticultural land. The Linear Regression Machine calculation is utilized to expect exact outcomes. the openness of an immense information will help with the improvement of the dynamic

Key Words: Crop Yield Prediction, Cultivation, Environment, Estimation, Factors, Linear Regression Technique.

1. INTRODUCTION

The task is a site application that furnishes end clients with data on the achievement pace of specific harvest creation in different districts. The objective of this page is to make a positive commitment to the horticultural framework.

As expressed in the theoretical, the objective of this task is to help the rural field by giving valuable plans to trim advancement to ranchers. Ranchers these days are gone up against with huge and normal issues, for example, how much cash to contribute, where to contribute, and when to contribute, among different issues, to increment benefits in their organizations. This exploration plans to tackle these issues by fostering an AI based dynamic model that can estimate and give smart thoughts and ideas to end clients (ranchers). Ranchers will basically realize where to put away their well deserved cash and how to do as such by utilizing this task, as well as where to put cash contingent upon various harvests to get more cash-flow.

Which can be gotten from earlier years. The objective of this undertaking is to make an AI model that can be utilized to

get data about the expense, climate, water assets, soil, and different elements influencing the development of a particular harvest. What's more, this model will be made utilizing AI estimations like Linear Regression, KNN, and Irregular Forest (which chips away at choice trees). These calculations will help the model in foreseeing the most reliable outcomes by dissecting the info information gave to it, and the result will be apparent in the program, which will be carried out utilizing the Python Django web structure.

2. LITERATURE SURVEY

2.1 Content based Crop Yield Prediction Using Machine Learning Techniques.

The research work carried out in [1], D.S. Zingade, ShubhamGhodekar, OmkarBuchade. Nilesh Mehta, ChandanMehta, used Machine Learning for crop yield prediction. The developed system currently works only in Hadonahalli, as the dataset is confined to this location. The only requirement from user end is a smart phone which supports android application and can access location through GPS.

2.2 Context-aware Crop Yield Prediction Using ML. The deliberate writing audit.

The research work carried out in [2], Thomasvan Klompenburg, AyalewKassahun CagatayCatal, used Machine Learning for prediction of yield. The neural networks are the most utilized calculation, they likewise meant to explore how much profound learning calculations were utilized for crop yield expectation. We saw that CNN, LSTM, and DNN calculations are the most favored profound learning calculations. Be that as it may, there are likewise different sorts of calculations are used to the issues. We think about that the article would prepare for additional exploration on advancement of harvest crop yield expectation issue.

2.3 Content based on ML methods for crop yield prediction, environmental change influence appraisal in horticulture.

The work carried out in [3], Andrew Crane-Droesch, used ML techniques for yield expectation and environmental variation influence evaluation in agribusiness, We start by



Volume: 09 Issue: 07 | July 2022 www.irjet.net p-ISSN: 2395-0072

taking a gander at the precision of the various strategies in expecting yields in years that were not used to set up the model. The precision of the parametric model and the SNN was fundamentally improved by pressing, but the stashed SNN performed best. The totally nonparametric mind net — which was arranged vaguely from the SNN anyway required parametric terms — performed essentially more dreadful then either the OLS backslide or the SNN.

2.4 Content based on Crop Yield Prediction Using ML Approaches Along With Extraordinary Accentuation on Palm Oil Yield Prediction

The work carried out in [5], MAMUNUR RASHID, BIFTA SAMA BARI, YUSRI YUSUP, MOHAMAD ANUAR KAMARUDDIN, AND NUZHAT KHAN, used ML. To deal with a rising complete people, new development in the country business ought to be executed. Beside this, agronomists require a genuine decide in time that will permit them to guess crop yields so they can design successful techniques to extend crop yields. ML frameworks present a sensible comprehension into the cycle by assessing the colossal plans of data and translating the got information. The models depicting the associations among constituents and exercises are dealt with these advances. Additionally, the future reactions in a given situation can in like manner be expected through the ML models. The ongoing overview shows that a large number credits is utilized by the picked articles, focusing in on the data openness and investigation scope. Most of the insinuated articles research yield assessing through the ML computations. Anyway, the middle differentiation is the execution of wide extents of features. Besides, the differentiation in yield, region and power has furthermore been found in the assessments. The decision of the elements depends upon the dataset's receptiveness and the investigation objective. The ongoing kinds of composing moreover portray that the use of wide components in a model may not commonly offer the ideal outcome for the vield check.

2.5 Context-aware of Crop Yield Recommendation System Using ML For Digital Farming

The exploration work carried out in [6], Dr. G. Suresh, Dr. Dr. S. Lekashri, DrR.Manikandan, used ML. It propose proper harvest with higher accuracy and efficiency. The system records the proper harvests subject to the soil and passes on it upon the farmers to choose the respect be planted.

2.6 Content based on Random Forests for Global, Regional Crop Yield Predictions

The work carried out in [7], Dance Han Jeong, Jonathan P. Resop, Ethan E. Steward, Dennis J. Timlin, Kyo-Moon Shim, James S. Gerber, Soo-Hyung Kim, used Machine Learning. This review assessed the viability of RF relapse involving

MLR The RF calculation enjoys much benefits to relapse complex harvest frameworks, yet isn't yet being generally utilized in the field. They showed that RF gives predominant execution in anticipating yield of all harvests and districts tried. The aftereffect of this review areas of strength for shows for the execution of a RF calculation as an option measurable demonstrating technique for crop yield expectations. It ought to be noticed that RF has a gamble of overfilling information for the circumstances where preparing information was focused while its precision could lessen where it was meager to prepare information. Additionally, applying RF relapse to extrapolate outside preparing information aspects ought to be stayed away from. In synopsis, our outcomes bear that RF relapse could be a viable device for anticipating crop at the worldwide and provincial scale with wary determination of a preparation data file that incorporates an extensive variety of indicator fluctuation.

3. EXISTING SYSTEM

Ranchers, as we probably are aware, keep on involving conventional ways for future harvest development, creation, and the executives, in spite of the way that horticultural science has progressed, and their objective isn't to wipe out these old procedures and strategies, yet to foster them to a more elevated level. Most of the analysts directed study to resolve these issues, and they proposed equivalent thoughts that were not completely executed.

4. PROPOSED SYSTEM

My objective for this undertaking, as expressed above, is to help agrarian science and end clients (farmers) in defeating the difficult issue of advantage setback or cost disaster by fostering major areas of strength for a model. For this, I involved some IEEE research papers as well as an examination paper presented by three individuals from a PC designing office. [1] alluded to understanding the ongoing system and making the undertaking's theoretical part. In this undertaking, my methodology is particular from theirs, and the development is also exceptional. [2] implied the arrangement of the framework's plan and the production of setting charts for this task. I've likewise made datasets to use as contribution for a model.

5. METHODOLOGY

There are chiefly two modules in the framework who is the liable for the way of behaving of the framework that is end client and state authority. Each end clients needs to registers themselves to get to the framework and this the most well-known activity performed by the framework. Also, the subsequent one is refreshing the farming information or data which is finished by the state authority module. End clients can't get the results or they can't see the expectation

Volume: 09 Issue: 07 | July 2022 www.irjet.net p-ISSN: 2395-0072

achievement rate until the separate state authority didn't transfer the previous years creation data of yields exclusively.

The scale for the underneath graph, X-axis=Constant Gross Production Values in dollar.

Production and Y axis=Current Gross Production Values in dollar.

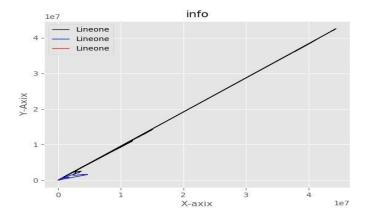


Fig -5.1: Graph for the values of net worth of the crops

The scale for the underneath graph, X-axis=Production in tons and Y axis=Seed.

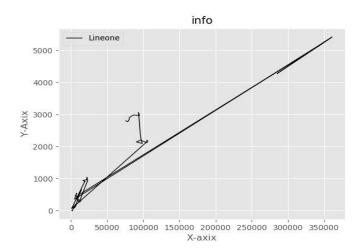


Fig -5.2: Graph for the values of Productions and seed.

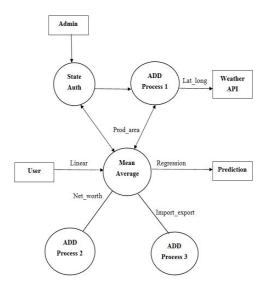


Fig -5.3: Data Flow Diagram

6. SYSTEM PERSPECTIVE

Framework viewpoint as name demonstrates it is a view or mentality or capacity of contemplating the issues and determination with a solid explanation without enhancing them. Here each and every way of behaving of the framework considers as entirety. Framework conduct only the activities performed by the framework. In basic and different words yields gave by the framework to the given contributions of the framework.

There are for the most part two modules in the framework who is the answerable for the way of behaving of the framework that is end client and state authority. Each end client needs to registers themselves to get to the framework and this the most widely recognized activity performed by the framework. What's more, the subsequent one is refreshing the rural information or data which is finished by the state authority module. End clients can't get the results or they can't see the forecast achievement rate until the particular state authority didn't transfer the previous year's creation data of yields exclusively.

7. RESULT

The beneath screen captures gives fundamental and significant page that is result page and it contains expectation achievement pace of the harvest in given district. Furthermore, the ongoing climate data of the given district. And furthermore the upsides of creation, import, trade, creation per square region and gross creation esteem.

Volume: 09 Issue: 07 | July 2022 www.irjet.net p-ISSN: 2395-0072



Fig -6.1: The result page for End User

8. CONCLUSIONS

By fostering an AI forecast model, the undertaking makes a critical endeavor to reduce the issue of cost misfortune. The state authority and end client modules are exceptionally huge in this module. Since the result of the previously mentioned forecast model is relying upon the information, information assumes a basic part here. The data on farming creation from earlier years is contained in this information. It additionally contains the accompanying data: the harvest's creating region, climate information, etc. In this way, when your information is great, you will get more precise outcomes, so channel and eliminate every one of the pointless information and make a dataset document in csv design from which the significant information will be considered for calculation. The most troublesome aspect of the task was gathering information for input since agribusiness information is restrictive and hard to get. This is a general task since it can in any case be improved, which will be examined later on upgrade section. Considering all of this, I might want to presume that during the improvement of this venture, I had the chance to gain proficiency with a few significant abilities, for example, how to work under tension and how to finish jobs inside a set time period, in addition to other things, all of which have assisted with improving and reinforce my abilities.

9. FUTURE ENHANCEMENT

This is a nonexclusive undertaking that main addressed a couple of elements to plan it, and it tends to be worked on from now on. Other approval that can be performed to the

framework, as well as the area of creation or more locales that will be considered for the estimates, are potential improvements. At the state and area levels, the model is right now anticipating. Nonetheless, in the event that it is practicable, it very well may be improved to the taluk level and perhaps more significant levels from here on out. Since individuals are progressively attracted to versatile applications than online applications nowadays, an android application for this web application will be delivered utilizing the thought of "WebView," which is available in the Android working framework.

REFERENCES

- [1] D.S. Zingade, OmkarBuchade, Nilesh Mehta, ShubhamGhodekar, ChandanMehta, "Crop yield prediction using machine learning techniques", 2017
- [2] Thomasvan Klompenburg AyalewKassahun CagatayCatal, "Crop yield prediction using machine learning:a systematic literature review"
- [3] Andrew Crane-Droesch, "Machine learning methods for crop yield prediction and climate change impact assessment in agriculture", 2018.
- [4] MAMUNUR RASHID, BIFTA SAMA BARI, YUSRI YUSUP, MOHAMAD ANUAR KAMARUDDIN, AND NUZHAT KHAN, "Crop yield prediction using machine learning approaches with special emphasis on palm oil yield prediction", 2021
- [5] Dr. G. Suresh, Dr. A. Senthil Kumar, Dr. S. Lekashri, Dr. R. Manikandan, "Crop Yield Recommendation System Using Machine Learning For Digital Farming"
- [6] Dance Han Jeong, Jonathan P. Resop, Ethan E. Steward, Dennis J. Timlin, Kyo-Moon Shim, James S. Gerber, Soo-Hyung Kim, "Random forest for global regional crop yield predictions", 2016