

# IoT Based Patient Biomedical Signal Tracking System

Geethalakshmi M N<sup>1</sup>, K R Sumana<sup>2</sup>

<sup>1</sup>PG Student, The National Institute of Engineering, Mysuru, India <sup>2</sup>Assistant Professor, The National Institute of Engineering, Mysuru, India \*\*\*

Abstract - In IOT there are many devices are connected to each other for communication purpose it shares the data, information and able to produce new information and record it for future purpose. Everyday people require new devices, new technology for make his life easy. The research is always trying to think on new devices for make his life easy. In our day to day life we are facing many problems related to our health because we are not caring about ourself. So, to reduce these problems we are introduced a IOT based biomedical signal tracking system. This system is used to measure and monitoring physiological parameters like, temperature of the body, heart beat rate, oxygen level in blood. And the result is recorded in Node MCU ESP8266 BOARD and display on OLED. The doctor can login to this website and see that result. If any emergency the notification message and mail is sent to the doctor.

*Key Words*: IoT, Cloud, Node MCU ESP8266, Blynk Server.

# **1. INTRODUCTION**

With the advancement in the population in India, the speed of the constant sicknesses are also growing actually a result of which people are failing miserably and the clarification of the improvement in death rate is less than ideal checking of the patient and the misguided medication, we truly need to purge this issue so people can get fitting medication and have genuine prosperity noticing. At the present time, in the field of clinical the philosophy of clinical benefits is going to modernized patient centered draw nearer from a customary one. With the monstrous new development and progress in the field of equipment, sensor advancement, cell advancement and the decrease in the speed of costs of embedded specific contraptions or embedded systems, there are the tremendous opportunity for the subject matter experts or people so they can additionally foster the clinical consideration at more affordable expenses. We have seen such a ton of progress in the field of equipment like electronic sensors hence various item are there which can be embedded together to accumulate the data opposite one side of the planet to the next. With the headway in the field of web of things, we can send the data assuming the patient to the expert's PC or flexible through web network so the patient will get the answer for that second. The essential advantage of this endeavor or system is that the delayed consequence of the preliminary of the patient should be visible at any spot, any time and data will be sent off the subject matter experts so they can be told in case the patient prosperity isn't well. Similarly, this undertaking will make trained professionals or we can communicate parental figures to see the patient's prosperity without being truly present before them. Because of this endeavor, there will be no hospitalization expenses, no night stays in clinical centers. In this errand, this structure consolidates oxygen conveying particles in the blood, heartbeat and temperature of the body, the result of the all-physiological limits will be shown on the OLED which is related with Arduino more modest than typical and all of the data will be sent off expert through web network using a Wi-fi module.

# **1.1 Literature Survey**

This framework is executed to checking flourishing considering Node MCU to screen temperature, heartbeat and oxygen dousing level (SpO2) signals, recognized by unambiguous sensors. A Data getting structure has been organized utilizing ESP 32 Node MCU. The framework is worked around Node MCU ESP 32 nearby temperature sensor DS18B20, Pulse oximetry sensor MAX 30100 and 0.96"" OLED show. This organized framework is a unimportant expense decision to the monetarily open USB regulator based flourishing seeing designs. Firmware has been outlined and sent into the Node MCU utilizing Arduino IDE. The procured information has been shown on OLED show [1].

This study inspired the development of a device that measured a patient's heart rate and temperature and transmitted information to a remote location using an Arduino and Atmega328 microcontroller at a reasonable cost with amazing impact. It made use of improvements to distant perception seeing that enabled patients to be checked outside of clinical settings, encouraged the development of clinical enlistment, and reduced the costs associated with producing clinical thinking. The vast majority of frameworks in use today run in disconnected mode. The body's temperature and heartbeat were measured during the evaluation using two sensors. The Atmega328 microcontroller limits the use of several sensors. We accurately recorded heartbeat using a fingertip [2].

# 2. Proposed System

In our proposed method of IOT based patient biomedical signal tracking system monitors patient's health parameters

using different sensors with Node MCU which having inbuilt Wi-Fi and its performance is better than Arduino. Whole system is based on latest IoT technology. Nod MCU collect information from sensor the heart beat rate sensor and spo2 sensor and Arduino mini which collects the temperature information and through serial communication data send to node MCU which display the result on display unit. The process information stored in cloud using inbuilt Wi-Fi Data is updated in every 60 seconds.

The model consists of a Pulse Oximeter and heart beat rate sensor (MAX30100), Body Temperature Sensor (DS18B20), NODEMCU(ESP8266) Microcontroller, Arduino mini. All the Sensors are connected to the GPIO pins of NODEMCU and a suitable program is written in Arduino IDE software to read the values all the sensors and display them in Blynk App as well as in serial monitor of Arduino IDE software. After Compilation, the program is loaded to the NODEMCU using serial port. In Blynk App the values are displayed in widgets which are designed by drag and drop method.

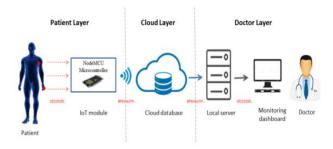
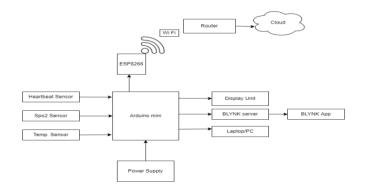
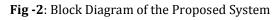


Fig -1: Architecture of the Proposed System

In our technique we are utilizing Node MCU, which is an open-source firmware and improvement unit and it is entirely appropriate for IoT. Primary benefit of Node MCU microcontroller is that it consolidates the elements of WIFI and Microcontroller. Oximeter, temperature and heart beat sensors which are associated with Node MCU. Then this information is transferred utilizing Wi-fi module ESP8266 to the IOT. Utilizing squint application, we can screen patient and vibe.





#### 2.1 Methodology




Fig -3: Proposed System Plant Setup

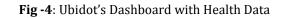
Framework has been built utilizing above equipment parts. Sensors can't be straightforwardly communicated with Node MCU, Hence there is need to interface a few inactive parts remotely for use with Node MCU. DS 18B20 temperature sensor is ready in parasitic mode by associating  $4.7K\Omega$ opposition between power source and information line which takes out the requirement for outside power supply. Likewise MAX 30100 arranged for use with Node MCU by eliminating three  $4.7 \text{ K}\omega$  protections of breakout sheets. The three  $4.7 \text{ K}\omega$ protections are associated remotely between SCL, SDA, INT as for 3.3V. Arduino is an open source stage utilized for fostering this electronic framework. Suitable libraries for both the sensors and OLED has been downloaded from online sources. Code is created in Arduino stage and transferred into the Node MCU. Presently sensors have been associated with the subjects and information showed on OLED show. A total planned model is displayed in fig.3.

#### 3. Result Analysis

#### 3.1 Real-time Data Visualization in Ubidot's Board

Wellbeing information gets by the framework are shown and refreshed on the ubidot's load up continuously, as displayed in Fig. 4. The information showed are the body temprature, BPM, and the Spo2 rate.

■ PATIENT MON					🚔 Jul 10 2022 10:	73. Nov	
PATIENT MON	TORING SYSTEM	4			Jui 10 2022 10	23 - NOW 👻 🦨	 •
ermometer	i sec		HEARTBEAT				
$\bigcirc$							
27	.63						
Last Updated: 0	77/11/2022 10:25						
		96.00	 87	.00			





The login clients can see the information alloted by the administrator. The client assistance given by ubidot's board empowers the relegated clients to monitor the client's ailment. Fig. 5 shows the login connection of assigned user.

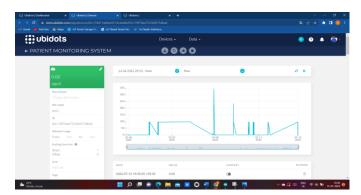


Fig -5: Login User's Ubidot's Interface

#### 3.2 Data Storing in Cloud Database

The wellbeing framework permits the framework's administrator to monitor the wellbeing record of the clients, where the wellbeing information gets by the sensor will be saved in cloud data set. Putting away the wellbeing information in the cloud data set will diminish the gamble of having the wellbeing information uncovered and spilled, which expands the protection and security of the wellbeing framework. The wellbeing information are put away in the information sheet design, as displayed in Fig. 6. There is an option to download the data sheet when we select to download it sends Through mail in the EXCEL sheet format. Then we can download from internet.

+ + C	en ubidats.com/app/lieviois/62c178d11at				N 12 12 🖈 🛛 🥝
	laven	DATE	WILLIE	CONTEXT	ACTIONS
	Tags	2022-07-12 19:35:25 +05:30	0.00	:0	1 C C C C C C C C C C C C C C C C C C C
	Add new tag	2022-07-12 10:34:10 +05:30	97.00	08	
	Lext activity 2 (Days ago	2022-07-12 19:33:11 +05:30	97.00	(8	
		2022-07-12 19:32:03 +05:30	0.00		1.1
		2022-07-12 19:30.56 +05:30	94.00		
		2022-07-12 19:29:49 +05:30	0.00		
		2022-07-12 19:26:15 +05:30	0.00	08	1 C C C C C C C C C C C C C C C C C C C
		2022-07-12 19:25:05 +05:30	0.00	08	10 C
		2022-07-12 19:23:59 +05:30	96.00	(8	
		2022-07-11 13:04:50 +05:30	0.00	08	1 C C C C C C C C C C C C C C C C C C C
		2022-07-11 13:04:09 +08:30	0.00		
		2022-07-11 13:02:28 +05:30	0.00	08	1 C C C C C C C C C C C C C C C C C C C
		2022-07-11 13:01:35 +05:30	0.00	18	1 C C C C C C C C C C C C C C C C C C C
		2022-07-11 12:54:24 +00:30	0.05	08	10 M
A 21°C Monthe cloudy			E = 0	an 🛷 🕳 🖪 🔫	~ ← G (0) (0) (0) (0) (0) (0) (0) (0) (0) (0)

Fig -6: Cloud database sheet

#### 3.3 Action Triggered During Emergency

At the point when there are strange internal heat level, the wellbeing framework will send alert notices to the blynk application and email tends to through cloud. The notice comprises of notice messages. The notice will guide the client to the ubidot's connection point displayed in Fig.7 which shows the alert notices shipped off the telephone when the client has an unusual internal heat level

1:28			(Q) 독일 Vot) 4G 내 💼						
←		*	回		:				
PMS	PMS: temp Inbox								
В	Blynk 10 Jul temp Temperature is 33 0.00 Open in the app∣N								
В	Blynk 10 Jul temp Temperature is 33.63BPM is 0.00SPO2 is 0.00 Date: Sunday, July 10, 2022 at 12:32:49 AM								
В	Blynk 10 Jul temp Temperature is 32.94BPM is 0.00SPO2 is 0.00 Date: Sunday, July 10, 2022 at 12:34:45 AM								
В	Blynk 10 Jul temp Temperature is 32.31BPM is 89.00SPO2 is 97.00 Date: Sunday, July 10, 2022 at 12:33:44 PM								
В	Blynk 10 Jul temp Temperature is 34.25BPM is 94.00SPO2 is 100.00 Date: Sunday, July 10, 2022 at 12:34:50 PM								
В	Blynk 10 Jul temp Temperature is 32.69BPM is 108.00SPO2 is 97.00 Date: Sunday, July 10, 2022 at 1:36:22 PM								
В	Blynk 10 Jul temp Temperature is 3 0.00 Date: Sunday, July								
	III O		<	<					
Fig -7: Notification Mail									

#### 3.4 Case Study of the System

The following Test Cases 1,2,3 shows a different healthy person's heart beat rate, spo2 and temperature rate. For further more information we can seen in the bellow test table and also can view the graphical view of Spo2 rate, temperature rate and heart beat rate.




Fig -8: Showing Result of BPM Rate



International Research Journal of Engineering and Technology (IRJET)e-ISVolume: 09 Issue: 07 | July 2022www.irjet.netp-ISS

e-ISSN: 2395-0056 p-ISSN: 2395-0072




Fig -9: Showing the Result of SPO2, Body Temperature Rate

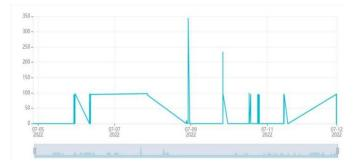


Fig -10: Graphical View of Spo2 Rate



Fig -11: Graphical View of Temprature Rate



Fig -12: Graphical View of Heart beat Rate

Test Case Number	State	Estimated Result	Result
TC-01	Connect the Cloud server and blynk server using Wi-Fi	System should connect	Pass
TC-02	Place the finger on spo2 sensor	Display result in OLED and cloud server	Pass
TC-03	Place the finger on heart beat sensor	Display result in OLED and cloud server	Pass
TC-04	Hold the temperature sensor	Display result in OLED and cloud server	Pass
TC-05	If temperature rate shows above 32 degrees Celsius	Display in OLED and sends emergency mail	Pass
TC-06	Checking the Notification messages	Showing in mail and blynk app	Pass

Table -1 Test Table

# 4. CONCLUSION

A Node MCU based versatile Health Monitoring framework is intended to quantify Heart rate, SpO2 and temperature. The framework is less expensive because of home observing of patients at home when contrasted with the costly working environments. Results from planned framework are very great when contrasted with those standard financially accessible frameworks. Be that as it may, exactness could be improved by utilizing great sensor IC. The framework can likewise be intended to caution an individual for sign of certain irregularities by sending notice messages through mail and blynk application. The individual who has no specialized information can likewise work this gadget.

#### REFERENCES

[1] Design of a Portable Health Monitoring System Based on Node MCU, International Journal of Engineering and Advanced Technology (IJEAT) ISSN: 2249-8958 (Online), Volume-9 Issue-2, December, 2019, R.K.Parate, S.J.Sharma.

[2] An IoT based Patient Health Monitoring System using Arduino Uno, V.Akhila et al, International Journal of Research in Information Technology, Volume 1, Issue 1, November 2017, Pg: 1-9, V.Akhila, Y.Vasavi, K.Nissie, P.Venkat Rao.

[3] IOT Based Health Monitoring System, International Journal for Research in Applied Science & Engineering

Technology (IJRASET), Sowmya G, Abhishek Lawrence S, Aishwarya M, Mamatha M, Abhishek P K.

[4] IoT Based Intelligent Healthcare Kit, International Journal of Science and Research (IJSR) ISSN (Online): 2319-7064, M. Sivalingamaiah, K. Gopi.

[5] 'Blynk' Cloud Server based Monitoring and Control using 'Node MCU', International Research Journal of Engineering and Technology (IRJET), Volume: 07 Issue: 10 | Oct 2020, Ms. Priya Sharma, Mr. Parveen Kantha.