Volume: 09 Issue: 08 | Aug 2022 www.irjet.net

e-ISSN: 2395-0056 p-ISSN: 2395-0072

# The potential return from three forms of investment by means of mathematical formulas and graphs

# Raavya Jain

Student, Commerce, Sat Paul Mittal School, Punjab, India

**Abstract -** This research paper summarizes the "The potential return from three forms of investment by means of mathematical formulas and graphs." The data has been taken from 2016 to 2022. For this we have used different mathematical formulas, analyzed it graphically and structured it in the form of a research paper.

Key Words: Return, Investment, Gold, Fixed Deposit, Asian Paints, Stock

#### 1.INTRODUCTION

In today's tumultuous word, if man has one common goal, it is to make pecuniary gains. Now there are two chief ways to go about that in the modern world. The first one is to work for yourself and earn an income and the other one entails investing your assets so that they appreciate over time. There are several investment vehicles that one can look into. Some of them include bonds, stocks, mutual funds, real estate, precious metals, fixed deposits, small business, or a combination of all of the above. The purpose of my research statement is to acquaint you with the potential benefits and mercenary returns from three of the aforementioned investments which are-gold, fixed deposits and stock of the multi-national company Asian Paints. This paper would help you decide which investment is for you after weighing all the pros and cons.

#### **1.1 Gold**

It is hard to say when our love affair with the yellow metal began but archeological evidence suggests that gold was first discovered in Egypt in 3000 B.C. Afterwards, plenty of empires began using gold coins for transactive purposes but this could not last too long in the 20th century. Although, almost every industrialized country stopped dealing in gold coins, it remained a highly sought-after product due to its rarity and reputation. Decades later, gold is now more than just a currency, it is a long term investment. Gold is seen as a diversifying element to your portfolio which aids in reducing the risks associated with investments and providing a safe haven to the investors. With the world's undivided attention on stock markets, IPO's and technology startups, it's not hard to notice why gold was overlooked. It is not flashy, it never becomes the flavor of the month as it continues to sit and gain value quietly. Therefore, for investors looking to protect their wealth in times of political and economic turmoil and wishing to build their wealth over the long term can rest assured make their investments in gold.

## 1.2 Fixed Deposits

Fixed deposits (FD) are financial instruments which are offered by banks and some non-banking financial companies. It is an investment plan where one can deposit their lump sum money for a fixed tenure and earn a pre-defined rate of interest on it. Almost all the market-led investments bear great potential risk but fixed deposits on the other hand are more secure and reliable as they are not subjected to changes that occur due to the market volatility. More than 75% of the Indian population is constituted of middle-income group. People of this group have a very meagre amount which is left to invest after meeting all their liabilities. This is why most of them have an inclination towards risk-free investments like fixed deposits. There are two types of interest given by banks which is simple interest and compound interest. Simple interest is basically the interest computed on the original principal amount whereas compound interest is interest on interest. It is calculated on the principal as well as previous period's interest. We have taken the FD rates of the State Bank Of India (SBI) which was founded in 1806 in Calcutta. SBI represents a sterling legacy of more than 200 years. It is India's largest and oldest commercial bank which enjoys the faith of millions of customers across the social spectrum.

# 1.3 Asian Paints

Asian Paints is a leading Indian Multi-National Paint And Coating Manufacturing Company which was set up in 1942. The current managing director and chief operating officer of the company is Amit Syngle. The company is present in the Home Improvement, Decor, Health and Hygiene segment among many other segments. The company has a group turnover of RS.289 billion and a desirable reputation in the corporate world. Stock of Asian Paints has a book value of Rs.144 but it is currently

© 2022, IRJET | Impact Factor value: 7.529 | ISO 9001:2008 Certified Journal | Page 1230

Volume: 09 Issue: 08 | Aug 2022

www.irjet.net

e-ISSN: 2395-0056 p-ISSN: 2395-0072

trading at the price of Rs.3428(as on 15th August,2022). Asian Paints has been maintaining a healthy dividend payout ratio and is expected to give phenomenal returns to the investors.

#### 2. WHY I CHOSE THIS TOPIC?

I have a very keen interest in the field of finance and economics which is why I had noticed that the economy has been shook due to challenging events recently, starting from Covid19 to the Russia-Ukraine War. The prices of commodities are skyrocketing, followed by unemployment and regression which cause me to pick this topic because investment is the key to solving all these problems. It helps in wealth generation and provides security for the future in case we are faced with such drastic circumstances in the future. It even helps beat inflation.

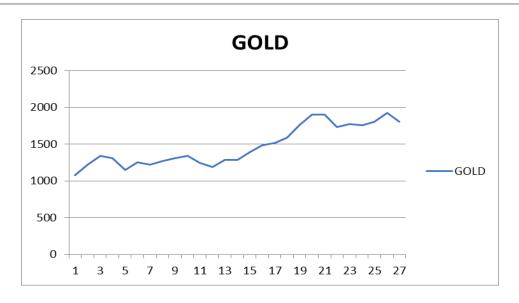
## PRICE OF GOLD (PER OUNCE) IN DOLLAR

Month	Sr No.	GOLD
Jan-16	1	1074
Apr-16	2	1223
Jul-16	3	1342
Oct-16	4	1312
Jan-17	5	1150
Apr-17	6	1255
Jul-17	7	1223
Oct-17	8	1271
Jan-18	9	1307
Apr-18	10	1342
Jul-18	11	1242
Oct-18	12	1189
Jan-19	13	1286
Apr-19	14	1287
Jul-19	15	1386
Oct-19	16	1482
Jan-20	17	1518
Apr-20	18	1592
Jul-20	19	1768
Oct-20	20	1904
Jan-21	21	1898
Apr-21	22	1730
Jul-21	23	1776
Oct-21	24	1761
Jan-22	25	1804
Apr-22	26	1925
Jul-22	27	1809

Volume: 09 Issue: 08 | Aug 2022

www.irjet.net

e-ISSN: 2395-0056 p-ISSN: 2395-0072



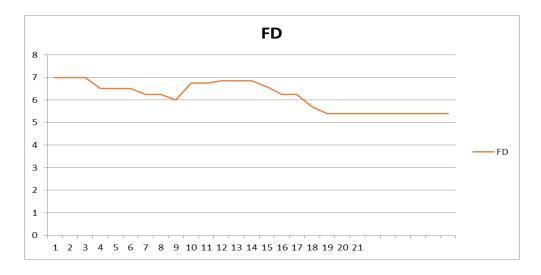
## **FD RATES**

Jan-16	1	7
Apr-16	2	7
Jul-16	3	7
Oct-16	4	6.5
Jan-17	5	6.5
Apr-17	6	6.5
Jul-17	7	6.25
Oct-17	8	6.25
Jan-18	9	6
Apr-18	10	6.75
Jul-18	11	6.75
Oct-18	12	6.85
Jan-19	13	6.85
Apr-19	14	6.85
Jul-19	15	6.6
Oct-19	16	6.25
Jan-20	17	6.25
Apr-20	18	5.7
Jul-20	19	5.4
Oct-20	20	5.4
Jan-21	21	5.4
Apr-21	22	5.4
Jul-21	23	5.4
Oct-21	24	5.4
Jan-22	25	5.4
Apr-22	26	5.4
Jul-22	27	5.4

IRJET Volume: 09 Issue: 08 | Aug 2022

www.irjet.net

e-ISSN: 2395-0056 p-ISSN: 2395-0072



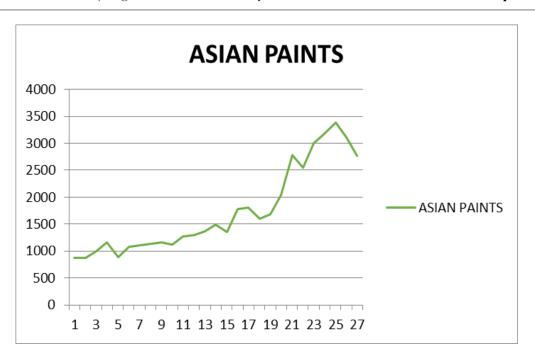
## **SHARE PRICE OF ASIAN PAINTS**

Month	Sr No.	ASIAN PAINTS
Jan-16	1	878.75
Apr-16	2	870
Jul-16	3	1002.5
Oct-16	4	1160.7
Jan-17	5	891.05
Apr-17	6	1073.5
Jul-17	7	1102.95
Oct-17	8	1131.7
Jan-18	9	1158.5
Apr-18	10	1120.4
Jul-18	11	1264.45
Oct-18	12	1293.3
Jan-19	13	1366
Apr-19	14	1492.7
Jul-19	15	1358.15
Oct-19	16	1776.3
Jan-20	17	1812.25
Apr-20	18	1604.15
Jul-20	19	1686.75
Oct-20	20	2040.45
Jan-21	21	775.75
Apr-21	22	2551.75
Jul-21	23	3003.9
Oct-21	24	3177.85
Jan-22	25	3382.95
Apr-22	26	3114.15
Jul-22	27	2773.15

IRJET Volume: 09 Issue: 08 | Aug 2022

www.irjet.net

e-ISSN: 2395-0056 p-ISSN: 2395-0072



# 3. CALCULATIONS

	_/_/_	_/_/_
	MATHEMATICAL CALCULATIONS OF RETURN	(9-3) AMELIANDIAN JANTAMAHIAM
	CALCOLATIONS OF RETURN	384a + 126 = 388
1.	GOLD	32a + b = 32.33 - (6)
	I platted the paints on n-axis as 1,2,3,	I planted the pariety has be again as London
	considering n=1 means January, 2016	(b) - (5)
	n=2 means April, 2016,	20 a = 17·458
	similarly, x=27 means July, 2022.	a = 0.8729
	I platted one price of gold on y axis and	I pleased this pile of acts on a train and
	frited quadratic equation for the goes	Putting in (5), we get b= 4.4
	prices.	Putting in (1), we get C = 1210.7
	F-0151=3 4:0=4 , P583-0=9	a=0.8729, b=4.4, c=1210.7
	considering y = ax2 + bx + c - 1	Rounding off = 1211
	where a, b, c have to be calculated.	Landing to thought to the contract of
	For calculating any quadratic equation,	a=0.89, 6=4.4, c=1211
	we need at least 8 points.	we need at least 3 points.
	1121144-112420 = 1	y=0.87x2+4.4x+1211
	$n=2$ , $y=1223$ $a \times 2^2 + 6 \times 2 + c = 1223$	(gold) (n = time value)
	$\chi = 10$ , $\chi = 1342$ $a \times 10^2 + b \times 10 + c = 1342$	verified by n=26
	workings and similar aspects	we get y=1913 by equation
	$n = 22$ , $y = 1730$ $a \times 22^2 + 6 \times 22 + c = 1730$	& y=1925 (amal)
	1 il a source of appears	so, error is very less
	simplify & coming above 3 equations	i we consider the equation
	4a + 2b + c = 1223 -0	. The special state of the stat
	100 a + 106+c = 1342 -3	y= 0.87x2+4.4x+1211
	484a + 22b+c = 1730 -4	21 000 10000
		as our correct, most appropriate
	3-0	equation
	96a +8b=119	
	÷ 8	0-0
	12a+ 6= 14.875 - 5	P11=10+ 110

e-ISSN: 2395-0056 IRJET Volume: 09 Issue: 08 | Aug 2022 www.irjet.net p-ISSN: 2395-0072

Our investment in F is \$500,000		
Roughly raving \$1 = 780		
£\$00000 = \$6250		TIMES A MODELLE
E 500 000 = \$6250		FIXED DEPOSITS
IL Musice Cost + 1809 us July 2002		336 4 34 5 1931
· weight purchased in \$1 = 1 ounces		A - B / 1 + B \ T
		$A = P \left( 1 + R \right)^{T}$
neight purchased in \$6250 = 3.4549.		100 De service alusant
= 3.455 ounces		M CRT since to sound a street and
Alter 2 ()	1	As SBI gines compound enterest on quarterly basis.
After 3 years (12 quarters),		quarterly basis.
Adding n = 27 + 4 + 4 + 4		
800		7 = 3 years = 3 + 4 quarters.
Y= -87 x 39 x39 + 4.4 x 39 + 1211		· · · · · · · · · · · · · · · · · · ·
= 2765.87 = gold rate after 3 years (July ,2022)		R= 5.5'1. p.a. = 5.5 /. per quarter
	No. 19	4
Expected cost of launce of gold in July, 2025.		+ 6mm/ = - \12
		$A = 500000 \left( 1 + \frac{5.5}{400} \right)^{12}$
Price of our 75 Lakh = 2765.87 x3.455		400 /
= 9556.08		= 500000 (1+0.1375)12
connecting into super,		= 500000 (17 0.1375)
consider \$ 1 = \$80		z £ 58 9 0 3 4 · 06
our 5 laun becomes & 764486.50	700 400	= £589034
Torresment of \$ 500,000 in This 20		2 ( 38 103 1
en case dollar appreciates and after 3 years,		Table 1 and the second
suppose \$1= E85,		Appreciation = 589034 - 500000 = £89034
then,		= 289034
our 5 laun becomes E8/2 266.8		(8103)
491		THE REAL PROPERTY AND ADDRESS OF THE PARTY O

-	ACIANA DANNIEC
3 ·	ASIAN PAINTS
	N = 11%
	y = abx
	To calculate a, b
	take any 2 points
	7 , 1103
	23, 3004
100	25, 3004
-	1103-017-0
	$1103 = ab^7 - 1$ $3004 = ab^{23} - 2$
	2 - 1 616 = 3004
	1103
i la ola	11514 PS X HOLD 6 = 1.06 Y RM
CONO	a(1:06)7 = 1103
2 5 3 5	a = 733
8 6 9 1	:. our equation is y= 733(1.06)*
	V = 732/10/139
6.5	$y = 733 (1.06)^{39}$ = 7112.67
	= #7113
	Expected cost of I share in July, 2025 = = 7113
	OF THERE A NAMED AS A STATE OF THE PARTY OF
	Investment of \$ 500,000 in July, 2021
S AUR C	cost of 1 share = 2 + 73.1
	:. in 5 lakers ne get = 500000
	2773.1
	8.081 = 144 Browned E812266 8
	= 180 shakes



e-ISSN: 2395-0056

#### 4. EXPLANATION

For analyzing the data of gold, FD rates and stock of Asian Paints, we have drawn graphs manually and on excel. The slope of gold graph is increasing and is close to the right arm of the parabola. So, taking any 3 points randomly we have calculated value of a, b, c in quadratic. The graph of FD is falling and then almost is consistent from January, 2020 till date. We did not require graphs for this calculation since we used the formula for CI, on quarterly basis, which SBI is following for FD interest. Graph of Asian Paints shows exponential growth (increasing) so we have taken y=ab^x and calculated a, b using two points, verified by two more points. Due to very large calculations I have rounded off some values up to 2 decimal places so ignoring some margin of error, these calculations give an idea of appreciation.

#### 5. CONCLUSIONS

From the research paper it is evident that all the three modes of investments are providing very promising returns but the best graph is that of the stock of Asian Paints. The share of this particular company promises very glowing returns but it is subject to variety of market risks such as inflation, pandemic and many more. On the other hand, gold and fixed deposits provide you with a more guaranteed yet nominal return of investment. Therefore, in my opinion, diversification of your investment portfolio would be extremely beneficial as it would spread your money in various investments, thereby minimizing the risk. Henceforth it would be advisable to invest in gold, FDR and stock of Asian paints in the ratio 2:1:2 or 1:1:3 as someone rightly said "Do not put all the eggs in one basket."

#### REFERENCES

https://www.screener.in/

https://www.bullion.com

https://goldco.com/why-has-investing-in-gold-gained-popularity-in-recent-years/

https://www.investopedia.com/

https://orionmetalexchange.com/

https://www.harvardgeo.org/

https://www.sbi.co.in/

https://www.policybazaar.com/

https://www.bajajfinservmarkets.in/

https://startuptalky.com/

https://www.thebalance.com/

https://www.asianpaints.com/

### **BIOGRAPHIES**

#### Raavya Jain

Currently studying in Sat Paul Mittal School in class XII
Leader of Business Club
Senior Editor of the school newspaper
School topper in grade XI
Studied in Welham Girls' School till grade X
Scored 96.8% in ICSE Board exams
State chess winner twice with participation in nationals
IPSC Basketball winner
Won multiple gold medals in World Scholars' Cup
Distinction certificate from Asset Talent Search



e-ISSN: 2395-0056 Volume: 09 Issue: 08 | Aug 2022 www.irjet.net p-ISSN: 2395-0072

Under the guidance of:

## Dr. Mamta Jain

M.Sc(Mathematics) (Double gold medallist) M.Phil (Computer Applications) with honours From University of Roorkee (now IIT Roorkee) PhD (Mathematics) 5 papers published in international journals Former Lead Auditor ISO 9001,ISO 22000 School Accreditation Examiner by QCI 26 years of teaching experience